

BEHAVIORAL SCIENCE LAB





Protocol: A systematic review of social connection inventories



Hans Rocha IJzerman Director – Annecy Behavioral Science Lab

M hans@absl.io



https://psyarxiv.com/6ueyd



Protocol: A systematic review of social connection inventories



Hans Rocha IJzerman Director – Annecy Behavioral Science Lab

M hans@absl.io



Studies and Goals

Study 1a: Create a database of social connection inventories

Study 1b: Judge the degree of overlap between instruments

• Study 2a: Creating a database with validity evidence

• **Study 2b:** Evaluation of measurement properties and identify country of origin and for which groups measures were developed

Social Connection

A multidimensional concept with no clear consensus on the definition of the concept

A multidimensional concept with no clear consensus on the definition of the concept

Social Connection

- How lonely people feel
- How people connect to one another
- How socially isolated people are

Structure Function Quality

Components of Social Connection

- Structure quantitative in nature
- Function
- Quality

- Structure quantitative in nature
- Function the extent to which others can be relied upon to meet various needs and goals
- Quality

- Structure quantitative in nature
- Function the extent to which others can be relied upon to meet various needs and goals
- Quality encompasses positive and negative perceptions of people's relationships

- Structure quantitative in nature
- Function the extent to which others can be relied upon to meet various needs and goals
- Quality encompasses positive and negative perceptions of people's relationships

- Structure
 - Marital status
 - Network size and diversity
 - Living arrangements
 - Frequent face-to-face or phone contact with family members
- Function
- Quality

- Structure
- Function
 - If I were sick and needed someone (friend, family member, or acquaintance) to take me to the doctor, I would have trouble finding someone
 - Today, [target person's name] tried to see where I was coming from
 - How often do you feel that there is no one you can turn to?
 - How easy is it to get practical help from neighbors if you should need it?
- Quality

- Structure
- Function
- Quality
 - My partner and I have frequent conflicts
 - I feel satisfied with our relationship
 - I would feel comfortable telling things that I do not tell other people

• Lack of correlation: Social connection measures do not correlate well across categories (e.g., social support and loneliness -.04 and -.51)

Measurement Challenges

Measurement Challenges

- Lack of correlation: Social connection measures do not correlate well across categories (e.g., social support and loneliness -.04 and -.51)
- Lack of correlation: Single- and multiple item loneliness measures do not correlate well (.27 and .60)

Measurement Challenges

- Lack of correlation: Social connection measures do not correlate well across categories (e.g., social support and loneliness -.04 and -.51)
- Lack of correlation: Single- and multiple item loneliness measures do not correlate well (.27 and .60)
- Lack of overlap: Overlap even for romantic relationship quality is low (CORE Lab, 2023)

Measurement Challenges

- Lack of correlation: Social connection measures do not correlate well across categories (e.g., social support and loneliness -.04 and -.51)
- Lack of correlation: Single- and multiple item loneliness measures do not correlate well (.27 and .60)
- Lack of overlap: Overlap even for romantic relationship quality is low (CORE Lab, 2023)
- Psychology is WEIRD: A subset of US (and sometimes European) participants are often being considered the "default humans", with researchers habitually (and inappropriately) generalizing from US participants to the world.

To what degree do social connection measures overlap?



For whom were social connection measures developed?



• Conduct a systematic review: Searching the literature for measures of social connection's structure, quality, and function.

Assessing Item-Content Overlap

Assessing Item-Content Overlap

• Conduct a systematic review: Searching the literature for measures of social connection's structure, quality, and function.

• Creation of coding categories: While going through items, create categories of the item categories.

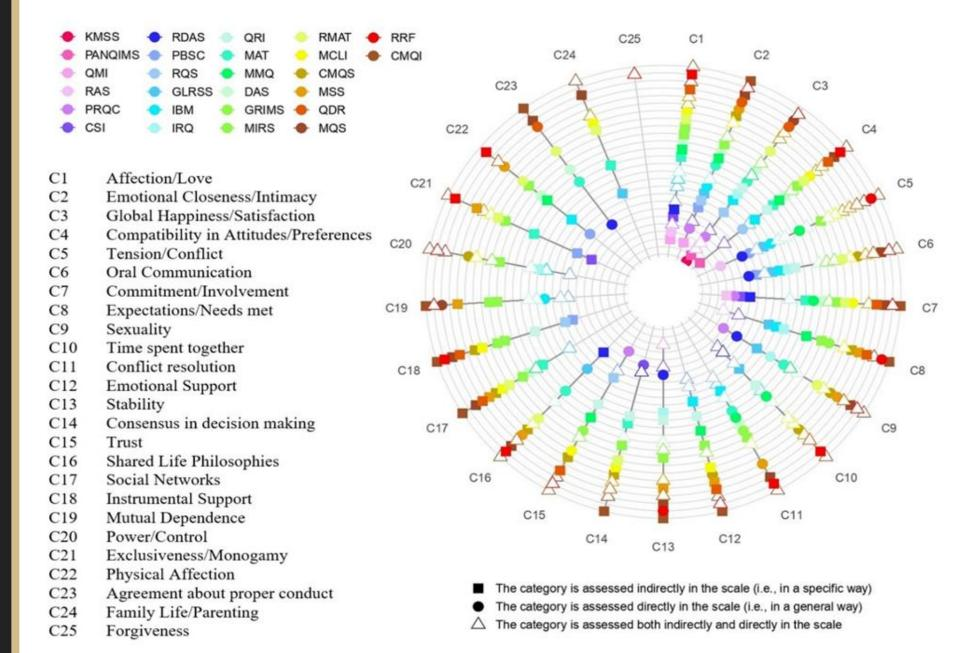
Assessing Item-Content Overlap

• Conduct a systematic review: Searching the literature for measures of social connection's structure, quality, and function.


• Creation of coding categories: While going through items, create categories of the item categories.

 Assessment of overlap: Estimating overlap through a Jaccard index within and across each component.

Assessing Item-Content Overlap



Are measurement properties of social connection measures sufficient?




Validity Evidence

- **Consensus** on what to measure is necessary, but not sufficient.
- Validity evidence consists of 1) test content, (2) response processes, (3) internal structure, (4) relations to other variables, and (5) consequences of testing.
- We will evaluate content validity, methodological quality, instrument interpretability, and instrument feasibility, after which we will provide recommendations regarding the use of the instruments.

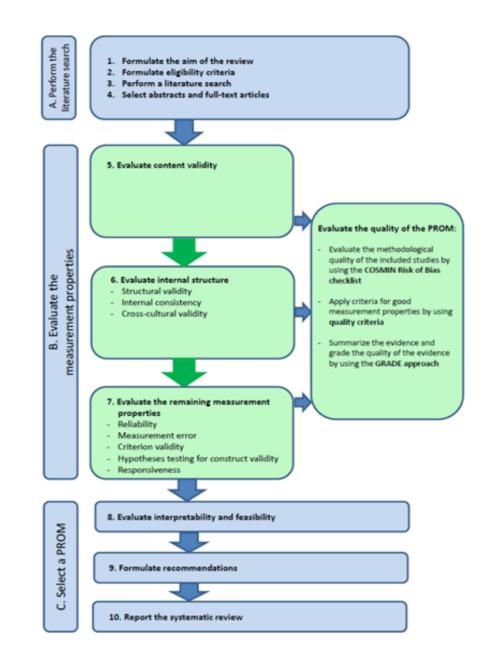
Validity Evidence

- **Consensus** on what to measure is necessary, but not sufficient.
- Validity evidence consists of 1) test content, (2) response processes, (3) internal structure, (4) relations to other variables, and (5) consequences of testing.
- We will evaluate content validity, methodological quality, instrument interpretability, and instrument feasibility, after which we will provide recommendations regarding the use of the instruments.

Are measurement properties of social connection measures sufficient?



Renewing our search



• Characteristics of the measure (constructs being measured, target population, original language, number of items, response options, interpretability, and feasibility)

- Characteristics of the measure (constructs being measured, target population, original language, number of items, response options, interpretability, and feasibility)
- Characteristics of each study sample (which measure was used, sample size, age, gender, country, language, sampled population)

- Characteristics of the measure (constructs being measured, target population, original language, number of items, response options, interpretability, and feasibility)
- Characteristics of each study sample (which measure was used, sample size, age, gender, country, language, sampled population)
- Methodological quality ratings of each study per measurement property (very good, adequate, doubtful, or inadequate)

- Characteristics of the measure (constructs being measured, target population, original language, number of items, response options, interpretability, and feasibility)
- Characteristics of each study sample (which measure was used, sample size, age, gender, country, language, sampled population)
- Methodological quality ratings of each study per measurement property (very good, adequate, doubtful, or inadequate) along with their results and a rating of these results (sufficient, insufficient, or indeterminate)

- Characteristics of the measure (constructs being measured, target population, original language, number of items, response options, interpretability, and feasibility)
- Characteristics of each study sample (which measure was used, sample size, age, gender, country, language, sampled population)
- Methodological quality ratings of each study per measurement property (very good, adequate, doubtful, or inadequate) along with their results and a rating of these results (sufficient, insufficient, or indeterminate)
- A summary of findings table containing the overall rating of each measurement property (sufficient, insufficient, inconsistent, or indeterminate)

- Characteristics of the measure (constructs being measured, target population, original language, number of items, response options, interpretability, and feasibility)
- Characteristics of each study sample (which measure was used, sample size, age, gender, country, language, sampled population)
- Methodological quality ratings of each study per measurement property (very good, adequate, doubtful, or inadequate) along with their results and a rating of these results (sufficient, insufficient, or indeterminate)
- A summary of findings table containing the overall rating of each measurement property (sufficient, insufficient, inconsistent, or indeterminate) along with its quality of evidence grading (high, moderate, low, or very low), for each measure

How WEIRD are we?



Thank you!

