

JRC SCIENTIFIC AND POLICY REPORTS

IMEP-38: Determination of total As, Cd, Pb, and Hg in compound feed

Interlaboratory Comparison Report

Ioannis Fiamegkos, Fernando Cordeiro, Piotr Robouch, Håkan Emteborg, Hanne Leys Aneta Cizek-Stroh, Beatriz de la Calle

Corrected Version 27 / 11 / 2013

November 2013



European Commission

Joint Research Centre

Institute for Reference Materials and Measurements

Contact information

Beatriz de la Calle

Address: Joint Research Centre, Joint Research Centre, Retieseweg 111 2440, Geel, Belgium

E-mail: Maria.De-La-Calle@ec.europa.eu

Tel.: +32 (0) 1457 1252 Fax: +32 (0) 1457 1865

http://irmm.jrc.ec.europa.eu/ http://www.jrc.ec.europa.eu/

Legal Notice

Neither the European Commission nor any person acting on behalf of the Commission is responsible for the use which might be made of this publication.

Europe Direct is a service to help you find answers to your questions about the European Union Freephone number (*): $00\ 800\ 6\ 7\ 8\ 9\ 10\ 11$

(*) Certain mobile telephone operators do not allow access to 00 800 numbers or these calls may be billed.

A great deal of additional information on the European Union is available on the Internet. It can be accessed through the Europa server http://europa.eu/.

JRC85309

EUR 26213 EN

ISBN 978-92-79-33673-7 (pdf)

ISSN 1831-9424 (online)

doi:10.2787/82731

© European Union, 2013

Reproduction is authorised provided the source is acknowledged.

Printed in Belgium

Dear IMEP-38 Participants,

Regrettably some mistakes have been detected in the IMEP-38 (EUR 26213) report.

- 1. The NAA abbreviation is added in paragraph 10 of the main text.
- 2. The kg symbol replaced Kg in several places in shake of uniformity of the text.
- 3. The LODs reported by the participants in Annex 14 for total Hg, were shifted by two rows and were placed in the correct order

We deeply apologise for the inconvenience these errors may have caused.

Dr. IOANNIS FIAMEGKOS

EU-RL Heavy Metals / IMEP

European Commission

DG JRC-IRMM

Unit SFB Retieseweg 111 B-2440 Geel/Belgium Tel: +32 14 571 374

Fax: +32 14 571865

Yiannis.fiamegos@ec.europa.eu

Beatriz de la Calle (PhD)

IMEP Manager

IMEP-38: Determination of total As, Cd, Pb and Hg in compound feed

Interlaboratory Comparison Report

November 2013

Ioannis Fiamegkos (a)

Fernando Cordeiro (c)

Piotr Robouch (c)

Håkan Emteborg (c)

Hanne Leys (c)

Aneta Cizek-Stroh (d)

Beatriz de la Calle (b,c)

- (a) ILC coordinator, (b) IMEP programme coordinator,
 - (c) technical / scientific support, (d) logistic support



Table of Contents

Executive summary	4
1 Introduction	5
2 IMEP support to EU policy	5
3 Scope and aim	7
4. Set up of the exercise	7
4.1 Time frame	7
4.2 Confidentiality	7
4.3 Distribution	7
4.4 Instructions to participants	7
5 Test material	8
5.1 Preparation	8
5.2 Homogeneity and stability	9
6. Reference values and their uncertainties	10
6.1 Assigned value X _{ref}	10
6.2 Associated uncertainty u _{ref}	10
5.3 Standard deviation of the proficiency test assessment	σ _p 11
7 Evaluation of results	11
7.1 Scores and evaluation criteria	11
7.2 Laboratory results and scorings	13
7.3 Discussion on the reported results and on the addition from the questionnaire	
8 Conclusions	17
9 Acknowledgements	17
10. Abbreviations	19
11 References	20
Annexes	21
Anney 1: TPMM - TMFP web announcement	22

Annex 2: Invitation letter to EA	23
Annex 3: Invitation letter to APLAC	25
Annex 4: Invitation letter to IAAC	27
Annex 5: Sample accompanying letter	29
Annex 6: Confirmation of receipt form	32
Annex 7: Questionnaire	33
Annex 8: Homogeneity and stability studies	35
8.1 Homogeneity studies	35
8.2 Stability studies	35
Annex 9: Results for total As	36
Annex 10: Results for total Cd	38
Annex 11: Results for total Pb	40
Annex 12: Results for total Hg	42
Annex 13: Experimental details and scoring	44
Annex 14: Techniques used and the respective LoDs	48

Executive summary

The Institute for Reference Materials and Measurements (IRMM) of the Joint Research Centre, a Directorate General of the European Commission, operates the International Measurement Evaluation Programme (IMEP). IMEP organizes proficiency tests (PTs) in support to EU policies. This report presents the results of the PT which focused on the determination of total As, Cd, Pb and Hg in compound feed according to Directive 2002/32/EC of the European Parliament and of the Council on undesirable substances in animal feed.

The test material used in this exercise was commercially available compound feed for cats which after the appropriate processing was spiked, bottled, labelled, numbered accordingly and dispatched to the participants on the 27th of June 2013. Forty-seven laboratories from 24 countries registered to the exercise of which 44 reported results and answered the respective questionnaire. Laboratories were asked to perform two or three independent measurements and to report the mean, the associated uncertainty, the coverage factor of the associated uncertainty and the technique used to perform the measurements.

Three laboratories with demonstrated experience in the field provided results to establish the assigned values (X_{ref}). The standard uncertainties associated to the assigned values (u_{ref}) were calculated according to ISO/IEC Guide 98: 2008 (GUM) and ISO 13528: 2005. Laboratory results were rated using z- and ζ -scores (zeta-scores) in accordance with ISO 13528: 2005. The z-score compares the participant's deviation from the reference value with the target standard deviation for proficiency assessment (σ_p), while the ζ - score states whether the laboratory's result agrees with the assigned value within the respective uncertainty. The standard deviation for proficiency assessment (σ_p), also called target standard deviation, was set to 10 % of the assigned value, for the analysis investigated.

The percentage of satisfactory z-scores ranged from 58 % (total arsenic) to 74 % (total cadmium) and the ζ -scores obtained were lower by 10 to 21%.

1 Introduction

The IMEP-38 exercise was organized aiming to assess the performance of food and feed control laboratories and official control laboratories on the determination of total arsenic, cadmium, lead and mercury in compound feed. This PT was carried out in collaboration with the European Union Reference Laboratory for Heavy Metals (EU-RL-HM), who organised in parallel the PT IMEP-117 for its network of National Reference Laboratories (NRLs), using the same test item. The results submitted to IMEP-117 are not discussed in this report.

Directive 2002/32/EC of the European Parliament and of the Council on undesirable substances in animal feed [1], describes as "compound feedingstuffs" the "mixtures of feed materials, whether or not containing additives, which are intended for oral animal feeding as complete or complementary feedingstuffs". The Directive and its amendments set maximum levels for undesirable substances in animal feed (organic and inorganic). Regarding heavy metals, limits are set only for mercury (0.1 mg kg⁻¹) with the exception of mineral feed (0.2 mg kg⁻¹), compound feed for fish (0.2 mg kg⁻¹) and compound feed for dogs, cats and fur animals (0.3 mg kg⁻¹).

The screening of the material that was selected for this exercise (cat feed) revealed very low or no naturally incurred heavy metals and thus a spiking approach was choosen. As a result the test material that was finally distributed to the participants was not compliant with the legislation.

This report summarises and evaluates the outcome of IMEP-38.

2 IMEP support to EU policy

The International Measurement Evaluation Programme is hold by the Joint Research Centre - Institute for Reference Materials and Measurements. IMEP provides support to the European measurement infrastructure in the following ways:

IMEP disseminates metrology from the highest level down to the field laboratories. These laboratories can benchmark their measurement result against the IMEP certified reference value. This value is established according to metrological best practice.

IMEP helps laboratories to assess their estimate of measurement uncertainty. The participants are invited to report the uncertainty on their measurement results. IMEP integrates the estimate into the scoring, and provides assistance for the interpretation.

IMEP supports EU policies by organising interlaboratory comparisons in the frame of specific EU Directives or on request of a specific EC Directorate-General. In the case of IMEP-38 it was organised to support the Directorate General for Health and Consumers (DG SANCO) with the implementation of Directive 2002/32/EC [1]. Furthermore, IMEP-38 provided support to the following stakeholders:

- The European Cooperation for Accreditation (EA) in the frame of a Memorandum of Understanding on a number of metrological issues, including the organisation of interlaboratory comparisons. National accreditation bodies were invited to nominate a limited number of laboratories for free participation in IMEP-38. Mrs Alexandra Morazzo from Instituto Português de Acreditação (IPAC) liaised between EA and IMEP for this ILC. This report does not discern the EA nominees from the other participants. Their results are however summarised in a separate report to EA.
- The Asia Pacific Laboratory Accreditation Cooperation (APLAC), in the frame of the collaboration with APLAC. Ms Cynthia Chen (APLAC PT Committee) liaised between APLAC and IMEP, announcing the exercise to the accreditation bodies in the APLAC network.
- The Inter-American Accreditation Cooperation (IAAC). Mrs. Barbara Belzer liaised between IAAC and IMEP. She was invited to announce the exercise to the accreditation bodies in the IAAC network.

3 Scope and aim

The scope of this PT was to test the competence of the participating laboratories to determine total As, Cd, Pb and Hg in compound feed.

The assessment of the measurement results was undertaken on the basis of requirements laid down in legislation [1], and follows the administrative procedure and logistics of IMEP / IRMM of the European Commission Directorate General Joint Research Centre. IMEP is accredited according to ISO 17043:2010 [2]. The designation of this PT is IMEP-38.

4. Set up of the exercise

4.1 Time frame

The exercise was announced via the IMEP web page on the 3rd of May 2013 (Annex 1). On the same day the exercise was announced to the European Cooperation for Accreditation, to the Asian Pacific Laboratory Accreditation Cooperation and to the Inter-American Accreditation Cooperation, (Annexes 2 - 4).

Registration was opened till the 7th June 2013. The deadline for reporting results was the 30th July 2013. Dispatch was followed by the messenger's parcel tracking system on the internet.

4.2 Confidentiality

The following confidentiality statement was made to EA, IAAC and APLAC: "Confidentiality of the participants and their results towards third parties is guaranteed". In the case of EA the following was added: "However, IMEP will disclose details of the participants that have been nominated by EA to you. The EA accreditation bodies may wish to inform the nominees of this disclosure".

4.3 Distribution

Samples were dispatched to the participants by IRMM on 27th of June 2013. Each participant received:

- One bottle containing approximately 20 g of powdered compound feed.
- A "Sample accompanying letter" (Annex 5).
- A "Confirmation of receipt form" to be sent back to IRMM after receipt of the test material (Annex 6).

4.4 Instructions to participants

Concrete instructions were given to all participants in the above mentioned letter accompanying the test item. The measurands and matrix were defined as "Total As, Cd,

Pb and Hg in compound feed" following Directive 2002/32/EC on undesirable substances in animal feed".

Laboratories were asked to perform two or three independent measurements and to report the mean, the associated expanded uncertainty, the coverage factor of the associated expanded uncertainty and the technique used to perform the measurements. The measurement results were to be corrected for (i) recovery and (ii) moisture, the latter following the procedure described in the sample accompanying letter. Participants were asked to follow their routine procedures for the analysis and to report results in the same way (e.g. number of significant figures) as they would report to their customers. Likewise they were asked to calculate the moisture content of the test material using the recipe provided in the accompanying letter and to report all data as based on dry-mass.

The results were to be reported in a special on-line form for which each participant received an individual access code. A questionnaire was attached to this on-line form (Annex 7).

The laboratory codes were given randomly and communicated to the participants by e-mail.

5 Test material

5.1 Preparation

The material used as test item was a commercially available feed purchased at a local market in Belgium. The composition reported on the label by the producer is indicated hereafter between brackets:

Cereals, vegetable proteins, meat and animal sub-products, vegetable sub-products, oil and fats, fish and fish sub-products, yeast, minerals, vegetables.

Nutritional additives in UI kg⁻¹: Vit. A (12500), Vit. D3 (1000)

in mg kg⁻¹: Fe (48), I (1.5), Cu (9), Mn(5.1), Zn(67), Se(0.1)

Analytical components: proteins (34.0 %), fat (8.0 %), ash (7.0 %), ash (7.0 %), fibers (4.0 %)

Two bags (4 kg each) of the granular compound feed (cat-food), were emptied in two stainless steel drums which were thereafter immersed in liquid N_2 to cool down the material prior to cryogenic milling. An all-titanium vibrating cryogenic mill was then used to mill the material (Palla VM-KT, Humboldt-Wedag, Köln, Germany).

After milling at temperatures between -196 to -100 °C the material was precooled again and sieved over a 250 μ m stainless steel sieve (Russel Finex, London, United Kingdom). Cold sieving was achieved under gentle flow of liquid N₂ to avoid clogging. The resulting powder (7.8 kg, < 250 μ m) was placed in an 80 L stainless steel drum in which 32.5 L of tap water were added. The slurry was then mixed, homogenized and spiked with Pb, Hg, As and Cd standard solutions. Pure concentrated standards (Merck, 1000 mg/l ICP standards) with a certified concentration and associated uncertainty were used to obtain the following theoretical concentrations in the final material: 2.36, 0.76, 5.08 and 0.79 mg kg⁻¹of As, Cd, Pb and Hg, respectively. The

recipient in which the spike was contained was rinsed once with tap water and added to the slurry to ensure a quantitative transfer. The spiked slurry was stirred for 2 hours using an IKA (Janke- Kunkel, Staufen, Germany) stirrer for further homogenisation.

Approximately 1 L of slurry per tray was placed on the freeze drying trays, (31 trays in total) and placed at -20 °C in a freeze cell over-night. After freeze drying the material was found to be sufficiently dry for the next steps (1.13 \pm 0.17 % m/m for n = 2) as measured by Karl Fischer titration (KFT).

The dried slurry formed hard cakes on the trays which were crushed using a Teflon pestle inside a plastic drum. Teflon balls were then added to the drum placed in a 3-dimensional mixer for 1 h (Dynamix CM-200, WAB, Basel, Switzerland). The resulting powder-lump mixture was passed over a 710 μ m stainless steel sieve and the lumps were crushed on the sieve using sieve inserts and the scoop. The resulting material was sieved over a 250 μ m stainless steel sieve. Crushing of lumps and sieving through 710 and 250 μ m sieves was repeated until 4.7 kg of powder was obtained. The powder bulk was then homogenized by placing the drum in the 3-dimensional mixer for 30 minutes.

The top particle size in the final material was 241 μ m for X_{90} and 346 μ m for X_{99} as measured by laser diffraction. Water content in the final material was 1.52 \pm 0.22 % (m/m) as measured by KFT. An oven method was developed to provide equivalent result as obtained by KFT. The drying recipe was provided to the participants of the PT-testing round in order to harmonise the drying protocol.

Amber glass 60-ml bottles with a PE insert were filled with slightly more than 20 g each using a vibrating feeder and a balance. Units of IMEP-117 and IMEP-38 were labeled intermittently. In total 200 bottles were filled and kept at 4 $^{\circ}$ C until dispatch.

5.2 Homogeneity and stability

The homogeneity and stability studies were performed by ALS Scandinavia AB (Luleå, Sweden) using inductively coupled plasma sector field mass spectrometry (ICP/SFMS) after microwave digestion with a mixture of HNO_3/H_2O_2 .

Homogeneity was evaluated according to ISO 13528: 2005 [3]. The material proved to be adequately homogeneous for all measurands under study.

The stability study was conducted following the isochronous approach [4, 5]. The material proved to be stable for the 5 weeks that elapsed between the dispatch of the samples and the deadline for submission of results, for total As, Cd, Pb and Hg.

The contribution from homogeneity (u_{bb}) and stability (u_{st}) to the uncertainty of the reference value (u_{ref}) was calculated using SoftCRM [6]. The analytical results and the statistical evaluation of the homogeneity and stability studies are presented in Table 1 and Annex 8.

6. Reference values and their uncertainties

6.1 Assigned value X_{ref}

The assigned values for the four measurands investigated were determined by:

LNE - Laboratoire National de Metrologie et d' Essais (Paris, France);

SCK-CEN - Studiecentrum voor Kernenergie (Mol, Belgium); and

VITO - Vlaamse Instelling voor Technologisch Onderzoek (Mol, Belgium).

Experts were asked to use the method of their choice with no further metrological requirements. Experts were also required to report their results together with the associated expanded uncertainty and with a clear and detailed description on how uncertainty was estimated.

LNE used microwave digestion with a mixture of HNO_3/H_2O_2 with double isotope dilution - inductively coupled plasma mass spectrometry (ID-ICP/MS) for the determination of total Cd, Pb and Hg and standard addition method with ICP/MS for total As.

SCK-CEN used neutron activation analysis (NAA) for the determination of total As and Hg.

VITO used digestion in a high pressure asher using quartz vessels with a mixture of HNO_3/H_2O_2 and inductively coupled plasma atomic emission spectroscopy (ICP/AES) for the determination of total As, Cd and Pb and cold vapour atomic absorption spectrometry (CV-AAS) after thermal decomposition and amalgamation for the determination of total Hg.

For this PT, the mean of the independent means provided by the expert laboratories was used to derive the assigned values (X_{ref}) according to ISO Guide 35 [7].

The assigned values were disclosed to the participants in an e-mail sent on the 11^{th} October 2013.

6.2 Associated uncertainty u_{ref}

The associated uncertainties (u_{ref}) of the assigned values were calculated combining the uncertainty of the characterization (u_{char}) with the contributions for homogeneity (u_{bb}) and stability (u_{st}) in compliance with ISO/IEC Guide 98 (GUM) [8] using Eq.1:

$$u_{ref} = \sqrt{u_{char}^2 + u_{bb}^2 + u_{st}^2}$$
 Eq. 1

In the case of total Pb and Hg the expert laboratories reported values with overlapping expanded uncertainties (Table 1). u_{char} was calculated according to ISO 13528:2005 [3]:

$$u_{char} = \frac{1.25}{p} \sqrt{\sum_{1}^{p} u_{i}^{2}}$$
 Eq. 2

Where: p refers to the number of expert laboratories used to assign the reference value and u_i is the standard associated uncertainty reported by the experts.

For total As and Cd the experts reported values non-overlapping within their respective expanded uncertainties (Table 1). u_{char} was then calculated according to ISO Guide 35 [7]:

$$u_{char} = \frac{s}{\sqrt{p}}$$
 Eq. 3

Where: s refers to the standard deviation of the values obtained by the expert laboratories.

Table 1 presents the results reported by the expert laboratories, standard uncertainty contributions, the reference values (X_{ref} , u_{ref} and U_{ref}) and the standard deviation for the PT assessment σ_p .

Table 1 – Reported values by the expert laboratories, assigned values, their associated expanded uncertainties and target standard deviations for the measurands of this ILC (all values in mg kg⁻¹).

	total-As	total-Cd	total-Pb	total-Hg
Expert lab 1	2.61 ± 0.075	0.866 ± 0.011	5.639 ± 0.085	0.787 ± 0.025
Expert lab 2	3.02 ± 0.21	0.892 ± 0.014	5.67 ± 0.37	0.815 ± 0.058
Expert lab 3	2.84 ± 0.14			0.87 ± 0.07
X _{ref}	2.823	0.879	5.655	0.824
u _{char}	0.119	0.013	0.119	0.020
U _{bb}	0.079	0.011	0.040	0.012
u _{st}	0.062	0.008	0.017	0.008
u _{ref}	0.156	0.019	0.126	0.024
U _{ref}	0.311	0.037	0.252	0.048
σ_p	0.282	0.088	0.565	0.082
σ_p (%)	10%	10%	10%	10%

 X_{ref} is the reference value and $U_{ref} = k \cdot u_{ref}$ is the estimated associated expanded uncertainty; with a coverage factor k = 2 corresponding to a level of confidence of about 95 %.

5.3 Standard deviation of the proficiency test assessment σ_p

On the basis of previous experience for this type of analysis the standard deviation for proficiency assessment σ_p (also called target standard deviation) was set to 10 % of the respective assigned values (Table 1).

7 Evaluation of results

7.1 Scores and evaluation criteria

Individual laboratory performance was expressed in terms of z- and ζ -scores in accordance with ISO 13528: 2005 [3]:

$$z = \frac{x_{lab} - x_{ref}}{\sigma_p}$$
 Eq. 4 and
$$\zeta = \frac{x_{lab} - x_{ref}}{\sqrt{u_{ref}^2 + u_{lab}^2}}$$
 Eq. 5

where: x_{lab} is the measurement result reported by a participant;

u_{lab} is the standard uncertainty reported by a participant;

X_{ref} is the reference value (assigned value);

 $u_{\text{ref}} \quad \text{ is the standard uncertainty of the reference value; } \text{ and } \quad$

 σ_p is the standard deviation for proficiency assessment

The interpretation of the z- and ζ -score is done according ISO 17043:2010 [2]:

 $|score| \le 2$ satisfactory result (green in Annexes 7 to 12) 2 < |score| < 3 questionable result (orange in Annexes 7 to 12) $|score| \ge 3$ unsatisfactory result (red in in Annexes 7 to 12)

The z-score compares the participant's deviation from the reference value with the target standard deviation for proficiency assessment (σ_p) used as common quality criterion. σ_p is defined by the PT organizer as the maximum acceptable standard uncertainty.

The ζ -score states whether the laboratory's result agrees with the assigned value within the respective uncertainty. The denominator is the combined uncertainty of the assigned value and the measurement uncertainty as stated by the laboratory. The ζ -score is therefore the most relevant evaluation parameter, as it includes all parts of a measurement result, namely the expected value (assigned value), its uncertainty and the unit of the result as well as the uncertainty of the reported values. An unsatisfactory ζ -score can either be caused by an inappropriate estimation of the concentration or of its uncertainty, or both.

The standard uncertainty of the laboratory (u_{lab}) was estimated by dividing the reported expanded uncertainty by the reported coverage factor, k. When no uncertainty was reported, it was set to zero $(u_{lab}=0)$. When k was not specified, the reported expanded uncertainty was considered as the half-width of a rectangular distribution; u_{lab} was then calculated by dividing this half-width by $\sqrt{3}$, as recommended by Eurachem and CITAC [9].

Uncertainty estimation is not trivial, therefore an additional assessment was provided to each laboratory reporting uncertainty, indicating how reasonable their uncertainty estimate is. The standard uncertainty from the laboratory (u_{lab}) is most likely to fall in a range between a minimum uncertainty (u_{min}), and a maximum allowed (u_{max}). u_{min} is set to the standard uncertainty of the reference value. It is unlikely that a laboratory carrying out the analysis on a routine basis would measure the measurand with a smaller uncertainty than the expert laboratories chosen to establish the assigned value. u_{max} is set to the target standard deviation (σ_p) accepted for the PT. If u_{lab} is smaller than u_{min} , (case "b") the laboratory may have underestimated its uncertainty. Such a statement has to be taken with care as each laboratory reported only measurement uncertainty, whereas the uncertainty of the reference value also includes

contributions of homogeneity and stability. If those are large, measurement uncertainties smaller than u_{min} are possible and plausible. If $u_{lab} > u_{max}$, (case "c") the laboratory may have overestimated the uncertainty. An evaluation of this statement can be made when looking at the difference of the reported value and the assigned value: if the difference is small and the uncertainty is large, then overestimation is likely. If, however, the deviation is large but is covered by the uncertainty, then the uncertainty is properly assessed but large. It should be pointed out that u_{max} is only a normative criterion if set down by legislation.

7.2 Laboratory results and scorings

From the 47 laboratories having registered, 44 laboratories (24 countries) submitted results and answered the associated questionnaire (36 for total As, 42 for total Cd, 42 for total Pb and 37 for total Hg).

Annexes 9 to 12 present the reported results as a table and as a graph. Furthermore, the graphs include the corresponding Kernel density plots, obtained using the software available from the Statistical Subcommittee of the Analytical Methods Committee of the UK Royal Society of Chemistry [10].

Those laboratories reporting "less than" and "0" values were not included in the evaluation. However, reported "less than" values were compared with the corresponding X_{ref} – U_{ref} values. If the reported limit value is lower than the corresponding X_{ref} – U_{ref} , this statement is considered incorrect, since the laboratory should have detected the respective element. In this exercise laboratory L20 reported incorrectly "less than" 0.1 mg kg⁻¹ for total Cd (X_{ref} - U_{ref} = 0.84 mg kg⁻¹) and "less than" 0.5 mg kg⁻¹ for total Pb (X_{ref} - U_{ref} = 5.40 mg kg⁻¹) and L39 reported "less than" 0.0005 mg kg⁻¹ for total Hg (X_{ref} - X_{ref} - X_{ref} = 0.78 mg kg⁻¹).

The overall performance of the participants regarding the z- and ζ -scores, is summarised in Figure 1: 58% to 74% of the participants performed satisfactorily in this exercise for the determination of the target measurands.

In all cases, except for total As for which the number of satisfactory z- and ζ -scores remained the same (54% of the participants), the number of satisfactory ζ -scores are less than that of z-scores. For total Pb the percentage of unsatisfactory ζ -scores is double that of z-scores.

Seventeen out of the 44 reporting participants performed satisfactorily for all the measurands. Six laboratories, acquired unsatisfactory z-scores for all of the measurands for which they reported results. The latter observation could be attributed to the use of inappropriate or inadequate pre-treatment procedures. This is supported by the fact that in most cases these laboratories underestimated or overestimated all of their reported results, indicating a possible carry-over bias from the pre-treatment.

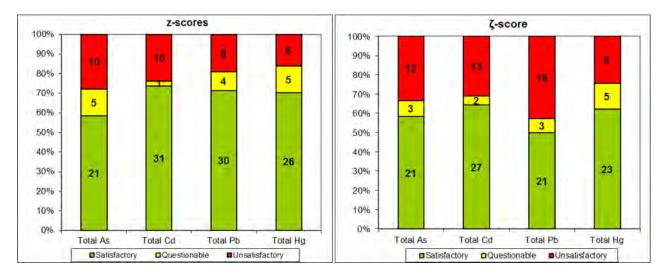


Figure 1: Number and percentages of laboratories with satisfactory, questionable and unsatisfactory scores. (The numbers on the bars correspond to the exact number of laboratories in a certain scoring category).

The uncertainty assessment ("a", "b" and "c") is presented in Annexes 9 to 12. In the case of total As, only 2 of the 21 laboratories having performed satisfactorily obtained an "a". The uncertainty assessment was fairly improved in the cases of total Cd, Pd and Hg where 50, 40 and 30 % of the participants reported reasonable uncertainty estimates (case "a"). Underestimated uncertainties (case "b") were reported by 20 laboratories for total As, 13 for total Cd, 18 for total Pb and 12 for total Hg, probably because repeatability results were used as standard uncertainties.

Several approaches were used to evaluate measurement uncertainties (Table 2). Most of the laboratories do not usually report uncertainty to their customers while 14 do although, there was no clear indication that the latter group performed better in terms of uncertainty estimation. Several laboratories estimated satisfactorily the standard uncertainties associated to their results even though they do not report uncertainties to their customers. This information could be correlated to the difficulties faced by the participants to rationally estimate their uncertainty budgets.

Table 2 - Approaches used by the participants in IMEP-38 to estimate the uncertainty of their measurements.

Approach followed for uncertainty calculation	Number of labs.
Uncertainty budget (ISO-GUM), validation	11
Uncertainty of the method (in-house)	18
Measurement of replicates (precision)	15
Use of intercomparison data	2
Other: • FAVV procedure: using CRM to estimate bias and precision (1 lab) • by NORDTEST TR 537: ver. 3, 2008 (2 labs)	3

7.3 Discussion on the reported results and on the additional information extracted from the questionnaire

The associated questionnaire was answered by 38 of the participants. The experimental details provided by the laboratories for the methods used, are summarised in Annex 13. Sixteen participants used an official method to perform the analysis. No direct correlation could be found between the methods used and the quality of the reported results for total Cd, Pb and Hg.

However, some interesting observations were made on the results reported for total As: 9 laboratories out of the 36 that reported values for total As obtained questionable z-scores due to underestimation. underestimations in total As in organic test items are attributed to incomplete mineralisation of some organic species of As, such as arsenobetaine. In those cases, laboratories using ICP-based methods have less problems to perform satisfactorily for total As than those using AAS-based determinations. The high temperatures reached in the plasma make it unnecessary to use high temperatures (> 280 °C) during the mineralisation. This was indeed the case in IMEP-38: 14 out of 20 laboratories that used ICP-based techniques, performed satisfactorily while the majority of the participants that used AAS-based techniques (9 out of 14) obtained unsatisfactory z-scores. However the organisers of IMEP-38 knew that incomplete mineralisation of organic species of arsenic could not be the cause of underestimation in this PT because the test item was not naturally incurred but spiked, and that it had been spiked using only inorganic arsenic. Scrutinising carefully the analytical methods used by the laboratories (Annex 13), it was observed that 6 laboratories (L11, L30, L31, L36, L45 and L46) out of the 9 that received an unsatisfactory or questionable z-score due to underestimation, have used open wet digestion or dry ashing, Figure 2. Inorganic arsenic is volatile and precautions need to be taken to avoid loses due to volatilisation. L04 must have had a general problem during the digestion step because it obtained unsatisfactory and questionable results by underestimation for all measurands despite having used closed microwave digestion.

The majority of the laboratories used ICP-based methods of determination for all the measurands but for total Hg for which the techniques of choice were cold vapouratomic absorption spectrometry (CV-AAS), gold amalgamation-ultraviolet detection (GAUV) and Direct Mercury Analyser.

Participants were asked to report the LoDs of the methods that they have used for the determination of the four measurands. These LoDs together with the respective techniques used are presented in Annex 14. Large discrepancies were observed even among laboratories that used the same technique.

All participants but five corrected their results for the moisture content, determined using the protocol described in the accompanying letter (Annex 5). The moisture content values reported ranged from 0.4 to 2.1 %. However, no major effect on the performance of these 5 laboratories (L03, L10, L15, L39 and L47) would have taken place should they have corrected their results for moisture.

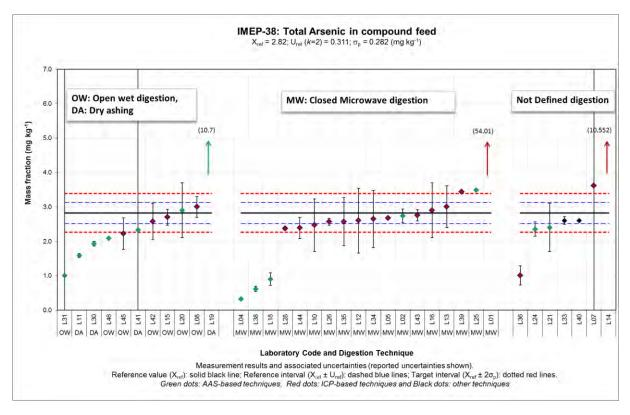


Figure 2: Performance overview of the laboratories for the analysis of total As on the basis of the mineralization approach used.

Thirty laboratories corrected their results for recovery. Twenty-six laboratories applied recoveries in the range 71.05-126.5 %. The remaining four did not provide information about the recovery correction applied. Laboratories that reported recoveries lower than 80 % and higher than 120 % must be aware that such recoveries indicate that the analytical method used is significantly biased and that corrective actions should be undertaken. The 34 participants that reported to have calculated a recovery factor applied one or several of the options shown in Table 3.

All laboratories which answered to the questionnaire have a quality system in place based on ISO 17025. In four cases the quality system is also based on ISO 9000. The majority of the laboratories regularly take part in PTs (29 out 38).

Table 3 - Methods applied by the laboratories to determine the recovery factors of the exercise.

How did you determine the recovery factor?		
adding a k	nown amount of the same analyte to be measured (spiking)	15
using a cer	tified reference material	12
Other : (labs)	- "Using In-house sample" - (2) - "Use of Interlaboratory Comparison samples" - (2) - "No recovery factor was used" - (4)	10

8 Conclusions

According to the results collected in the frame of IMEP-38 the participating laboratories performed satisfactorily by 58 % for total As, 74 % for total Cd, 71 % for total Pb and 70 % for total Hg. It can be concluded that there is room for improvement taking into account the relatively high concentration levels of the measurands in the spiked test item. This is particularly evident when the outcome of IMEP-38 is compared with that of IMEP-117. The overall rates of satisfactory performance, obtained by the NRLs (expressed as z-scores) were 10 % (for total Pb) to 32 % (for total As) higher than the respective rates in IMEP-38.

Once again the need for an extra effort was identified in the evaluation of uncertainties associated to the results, since the number of questionable and unsatisfactory ζ -scores is systematically higher than those of z-scores for all analytes (excluding total As). Measurement uncertainty is of paramount importance in cases of litigation and so its sound calculation is fundamental for control laboratories.

Significant discrepancies were observed for the limits of detections reported, even for similar analytical methods. There is a clear confusion between the LoD of the method and that of the technique used and on the definition of LoD.

IMEP-38 has shown that PT providers must be extremely careful when trying to evaluate the cause of systematic bias/trends since some parameters such as technique used could hide some underlying sources of error.

9 Acknowledgements

C. Contreras and P. Connely from the Standards for Innovation and Sustainable Development (SID) Unit of the IRMM are acknowledged for their support in the isochronous study and in optimizing the method to measure the moisture content, respectively. F. Ulberth is also acknowledged for revising the manuscript.

The laboratories participating in this exercise, listed in table 4, are kindly acknowledged.

Organization Country			
Table - 4: Laboratories that participated in IMEP-38 and their respective countries of origin			

Organization	Country
Seibersdorf Labor GmbH	AUSTRIA
FAVV	BELGIUM
Laboratorium ECCA NV	BELGIUM
SGS Belgium	BELGIUM
SGS do Brasil LTDA	BRAZIL
Maxxam Analytics	CANADA
Nutreco Canada	CANADA
SGS Canada Inc.	CANADA
Universidad de Costa Rica	COSTA RICA
ZAVOD ZA JAVNO ZDRAVSTVO ZADAR	CROATIA

Organization	Country
PANKEMI LAB	CYPRUS
GEMANALYSIS	CYPRUS
VitaTrace Nutrition Ltd.	CYPRUS
MVDr. Pavel Mikulas	CZECH REPUBLIC
University Sts Cyril and Methodius, Faculty for veterinary	FYR OF
medicine	MACEDONIA
PHI Center for Public Health	FYR OF
	MACEDONIA
Center for public health Bitola	FYR OF MACEDONIA
Intertek Food Services GmbH	GERMANY
AWA-Institut	GERMANY
Blgg Deutschland GmbH	GERMANY
Geo-Chem Laboratories Pvt. Ltd.	INDIA
The Standards Institution of ISRAEL	ISRAEL
Milouda&Migal	ISRAEL
Office National d'Inspection Sanitaire des Produits de la Pêche et de l'Aquaculture	MAURITANIA
Qarshi Research INternational Pvt. Ltd.	PAKISTAN
Diaz Gill Medicina Laboratorial S.A.	PARAGUAY
Instituto Tecnológico de la Producción (ITP)	PERU
World Survey Services Perú SAC	PERU
Okręgowa Stacja Chemiczno-Rolnicza w Warszawie	POLAND
Zakład Higieny Weterynaryjnej	POLAND
Institute of Soil Science and Plant Cultivation - State Research Institute	POLAND
DSVSA-LSVSA Calarasi	ROMANIA
Sanitary Veterinary and Food Safety BRAILA	ROMANIA
Jozef Stefan Institute	SLOVENIA
Eusko Jaurlaritza/Gobierno Vasco	SPAIN
Laboratori Agroalimentari - DAAM (Generalitat de Cataluinya)	SPAIN
TROUW NUTRITION ESPAÑA, S.A.	SPAIN
Laboratorio Agrario Regional de la Junta de Castilla y León	SPAIN
ALS Scandinavia	SWEDEN
Eurofins Environment Testing Sweden AB	SWEDEN
Service de la consommation et des affaires vétérinaires (SCAV)	SWITZERLAND
Livestock Research Institute, Council of Agriculture, Executive Yuan	TAIWAN
Genysis Nutritional Labs	UNITED STATES
Eurofins Frontier Global Sciences	UNITED STATES

10. Abbreviations

AMC Analytical Methods Committee of the Royal Society of Chemistry

BIPM Bureau International des Poids et Mesures

CITAC Co-operation for International Traceability in Analytical Chemistry

CONTAM Panel on Contaminants in the Food Chain

CV-AAS Cold Vapour Atomic Absorption Spectrometry

DG SANCO Directorate General for Health and Consumer Protection

EA European Co-operation for Accreditation

EFSA European Food Safety Authority

ETAAS Electrothermal atomic absorption spectrometry

EU European Union

EURACHEM A focus for Analytical Chemistry in Europe

EU-RL-HM European Union Reference Laboratory for Heavy Metals in Feed and Food

GUM Guide for the Expression of Uncertainty in Measurement

ID-ICP-MS Isotope dilution - inductively coupled plasma - mass spectrometry

ILC Interlaboratory Comparison

IMEP International Measurement Evaluation Programme
IRMM Institute for Reference Materials and Measurements

JRC Joint Research Centre

LoD Limit of detection

NAA Neutron Activation Analysis
NRL National Reference Laboratory

PE Polyethylene
PT Proficiency Test
RM Reference material

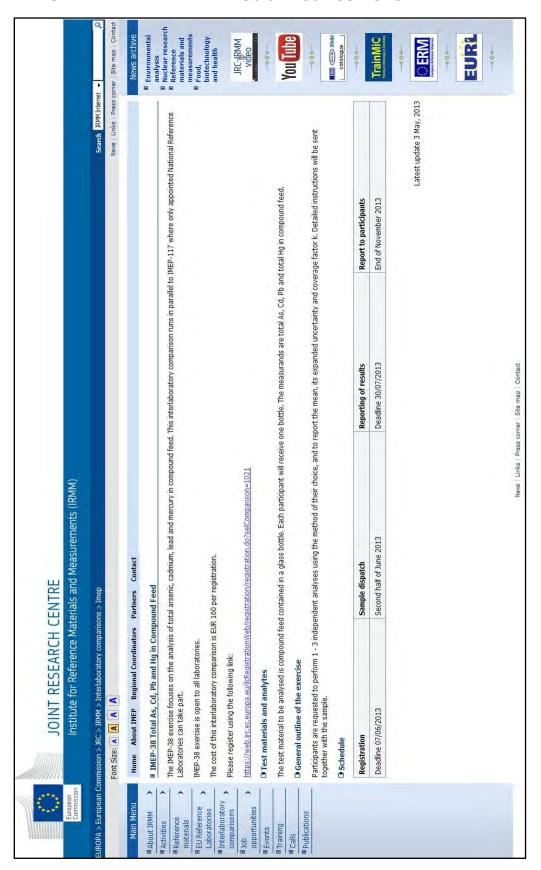
11 References

1 Commission Directive 2002/32/EC of the European Parliament and of the Council of 7 May 2002 on undesirable substances in animal feed & Commission Regulation (EU) No 744/2012 of 16 August 2012 amending Directive 2002/32/EC of the European Parliament and of the Council of 7 May 2002 on undesirable substances in animal feed.

- 2 ISO 17043:2010 "Conformity assessment General requirements for proficiency testing", issued by ISO-Geneva (CH), International Organization for Standardization.
- 3 ISO 13528:2005 "Statistical Methods for Use in Proficiency Testing by Interlaboratory Comparisons", issued by ISO-Geneva (CH), International Organization for Standardization.
- 4 Lamberty A., Schimmel H., Pauwels J. (1998) "The study of the stability of reference materials by isochronous measurements", Fresenius' Journal of Analytical Chemistry 360(3-4): 359-361.
- 5 Linsinger T. P. J., Pauwels J., Lamberty A., Schimmel H. G., Van Der Veen A. M. H., Siekmann L. (2001) "Estimating the uncertainty of stability for matrix CRMs", Analytical and Bioanalytical Chemistry 370(2-3): 183-188.
- 6 http://www.eie.gr/iopc/softcrm/index.html, (Accessed at date of publication of this report).
- 7 ISO Guide 35 Reference Materials general and statistical principles for certification (2006), issued by ISO-Geneva (CH), ISO-Geneva (CH).
- 8 ISO/IEC Guide 98:2008, "Uncertainty of measurement Part 3: Guide to the expression of uncertainty in measurement" (GUM 1995), issued by International Organisation for Standardisation, Geneva.
- 9 Eurachem/CITAC (2000) "Quantifying Uncertainty in Analytical Measurement", http://www.eurachem.org.
- 10 AMC/RSC (2006), "Representing data distributions with Kernel density estimates", Issued by the Statistical Subcommittee of the Analytical Methods Committee (AMC) of the Royal Society of Chemistry (RSC), AMC Technical Brief.

Annexes

Annex 1: IRMM - IMEP web announcement



Annex 2: Invitation letter to EA

Ref. Ares(2013)1003377 - 03/05/2013



EUROPEAN COMMISSION JOINT RESEARCH CENTRE

Institute for Reference Materials and Measurements International Measurement Evaluation Program

Mrs Alexandra Morazzo IPAC - Instituto Português de Acreditação Rua António Gião, 2-5° 2829-513 Caparica PORTUGAL

IMEP-38: Interlaboratory comparison exercise for the determination of total As, Cd, Pb and Hg in compound feed

Dear Mrs Morazzo.

The Institute for Reference Materials and Measurements (IRMM) organises an interlaboratory comparison named "IMEP-38: Determination of total As, Cd, Pb and Hg in compound feed" in support to the Directive No 2002/32/EC of the European Parliament and the Council on undesirable substances in animal feed.

In the frame of the EA-IRMM collaboration agreement, IRMM kindly invites EA to nominate laboratories for free participation. They should hold (or be in the process of obtaining) an accreditation for this type of measurement.

I suggest that you forward this invitation to the national EA accreditation bodies for its consideration. There is a limited number of samples at your disposal and the number of nominees should not exceed 2-3 laboratories per country.

Confidentiality of the participants and their results towards third parties is guaranteed. However, IMEP will disclose details of the participants that have been nominated by EA to you. The EA accreditation bodies may wish to inform the nominees of this disclosure.

The registration page for laboratories appointed by EA is open until 07 June 2013. Distribution of the samples is foreseen for the second half of June 2013. The deadline for submission of results is 30 July 2013.

In order to register, laboratories must:

Retieseweg 111, B-2440 Geel - Belgium. Telephone: (32-14) 571 211 Telephone: direct line (32-14) 571 273. Fax: (32-14) 571 865

E-mail: jro-imm-imep@ec.europa.eu Web site: http://imm.jrc.ec.europa.eu 1. Enter their details online:

https://web.jrc.ec.europa.eu/ilcRegistrationWeb/registration/registration.do?selComparison=1021

- 2. Print the completed form when the system asks to do so.
- 3. Clearly indicate on the printed form that they have been appointed by the European Cooperation for Accreditation to take part in this exercise otherwise the laboratory will be invoiced 160 € for participation as charged to the non-appointed laboratories.
- 4. Send the printout to both the IMEP-38 and the EA-IMEP-38 coordinators:

IMEP-38 coordinator Dr. Ioannis Fiamegkos Fax +32 14 571865

E-mail: jrc-irnim-imep@ec.europa.eu

EA-IMEP-38 coordinator

Mrs Alexandra Morazzo Fax ++351 21 2948202

E-mail: amorazzo@ipac.pt

Please contact me if you have any questions or comments. We are looking forward to our cooperation!

With kind regards

Ioannis Fiamegkos IMEP-38 Coordinator

Annex 3: Invitation letter to APLAC

Ref. Ares(2013)1003391 - 03/05/2013



EUROPEAN COMMISSION JOINT RESEARCH CENTRE

Institute for Reference Materials and Measurements International Measurement Evaluation Program

To: Ms Cynthia Chen APLAC PT Committee

Interlaboratory comparison exercise for the determination of total Arsenic, cadmium, lead and mercury in compound feed.

Dear Ms Chen.

The Institute for Reference Materials and Measurements (IRMM) organises an interlaboratory comparison named "IMEP-38: Determination of total As, Cd, Pb and Hg in compound feed".

IRMM kindly invites APLAC to nominate 10 laboratories for free participation. However, they should hold (or be in the process of obtaining) an accreditation for this type of measurement. I suggest that you forward this invitation to a selection of specialised laboratories in this area.

In addition to the 10 laboratories above mentioned, other laboratories may take part in IMEP-38 paying a registration fee of 160 €.

Confidentiality of the participants and their results towards third parties is guaranteed.

Registration of participants is open until 7 June 2013. Distribution of the samples is foreseen for the second half of June 2013, and the deadline for submission of results is 30 July 2013.

In order to register, laboratories must:

1. Enter their details online:

https://web.jrc.ec.europa.eu/ilcRegistrationWeb/registration.do?selComparison=1021

Retieseweg 111, B-2440 Geel - Belgium: Telephone: (32-14) 571 211 Telephone: direct line (32-14) 571 273. Fax: (32-14) 571 885

E-mail: jro-imm-imep@ec.europa.eu Web site: http://imm.jrc.ec.europa.eu

- 2. Print the completed form when the system asks to do so.
- Clearly indicate on the printed form that they have been appointed by APLAC
 to take part in this exercise otherwise the laboratory will be
 invoiced 160 € for participation normally applied for nonappointed laboratories.
- 4. Send the printout to both the IMEP-38 and the APLAC coordinators:

IMEP-38 coordinator

Ioannis Fiamegkos Fax +32 14 571 865

E-mail: jrc-irmm-imep@ec.europa.eu

APLAC coordinator Cynthia Chen

E-mail: cynthia chen@taftw.org

Please contact me if you have any questions or comments. We are looking forward to our cooperation!

With kind regards

Dr. Ioannis Fiamegkos IMEP-38 Coordinator

Annex 4: Invitation letter to IAAC

Ref. Ares(2013)1003400 - 03/05/2013



EUROPEAN COMMISSION JOINT RESEARCH CENTRE

Institute for Reference Materials and Measurements International Measurement Evaluation Program

To: Barbara Belzer IAAC Lab Committee

IMEP-38: Interlaboratory comparison exercise for the determination of total arsenic, cadmium, lead and mercury in compound feed.

Dear Mrs. Belzer.

The Institute for Reference Materials and Measurements (IRMM) organises an interlaboratory comparison named "IMEP-38: Determination of total As, Cd, Pb and Hg in compound feed".

IRMM kindly invites IAAC to nominate 10 laboratories for free participation. However, they should hold (or be in the process of obtaining) an accreditation for this type of measurement. I suggest that you forward this invitation to a selection of specialised laboratories in this area.

In addition to the 10 laboratories above mentioned, other laboratories may take part in IMEP-38 paying a registration fee of 160 €.

Confidentiality of the participants and their results towards third parties is guaranteed.

Registration of participants is open until 07 June 2013. Distribution of the samples is foreseen for the second half of June 2013, and the deadline for submission of results is 30 July 2013.

In order to register, laboratories must:

1. Enter their details online:

https://web.jrc.ec.europa.eu/ilcRegistrationWeb/registration/registration.do?selComparison=1021

Retieseweg 111, B-2440 Geel - Belgium. Telephone: (32-14) 571 211 Telephone: direct line (32-14) 571 273. Fax: (32-14) 571 865

E-mail: jro-irmm-imep@ec.europa.eu Web site: http://irmm.jrc.ec.europa.eu

- 2. Print the completed form when the system asks to do so.
- Clearly indicate on the printed form that they have been appointed by IAAC to take part in this exercise <u>otherwise the laboratory will be</u> <u>invoiced 160 € for participation</u> normally applied for nonappointed laboratories.
- 4. Send the printout to both the IMEP-38 and the IAAC coordinators:

IMEP-38 coordinator IAAC coordinator Ioannis Fiamegkos Barbara Belzer

Fax +32 14 571 865 E-mail: jrc-imm-imep@ec.europa.eu

E-mail: barbara.belzer@nist.gov

Please contact me if you have any questions or comments. We are looking forward to our cooperation!

With kind regards

Dr. Ioannis Fiamegkos IMEP-38 Coordinator

Annex 5: Sample accompanying letter



EUROPEAN COMMISSION JOINT RESEARCH CENTRE

Institute for Reference Materials and Measurements International Measurement Evaluation Program

> Geel, 27 May 2013 JRC.D5/IF/acs/

- «Title» «Firstname» «Surname»
- «Organisation»
- «Department»
- «Address»
- «Address2»
- «Zip» «Town»
- «Country»

Participation in IMEP-38, a proficiency test exercise for the determination of total arsenic (As), cadmium (Cd), lead (Pb) and mercury (Hg) in compound feed.

Dear «Title» «Surname».

Thank you for participating in the IMEP-38 proficiency test for the determination of total As, Cd, Pb and Hg in compound feed. This exercise takes place in support to Directive 2002/32/EC of the European Parliament and of the Council on undesirable substances in animal feed.

Please keep this letter. You need it to report your results.

This parcel contains:

- a) One bottle containing approximately 20 g of the test material
- b) A "Confirmation of Receipt" form
- c) This accompanying letter.

Please check whether the bottle containing the test material remained undamaged during transport. Then, send the "Confirmation of receipt" form back (fax: +32-14-571865, e-mail: jrc-irmm-imep@ec.europa.eu). You should store the sample in a dark place at ≤4 C until analysis.

The measurands are total As, Cd, Pb and Hg in compound feed.

The procedure used for the analyses should resemble as closely as possible the one that you use in routine analyses.

The results are to be reported with correction for moisture (in dry mass).

To calculate the moisture content in the test material, please apply the following procedure:

Retieseweg 111, B-2440 Geel - Belgium. Telephone: +32-(0)14-571 211. Telephone: direct line +32-(0)14-571 374, Fax: +32-(0)14-571 865.

E-mail: jro-imm-imep@ec.europa.eu Web site: http://imm.jrc.ec.europa.eu

- Weigh accurately 1 g of test material in a glass container of 5-7 cm diameter. Preferably with a lid because when the prescribed drying time has passed, the glass container must cool down about 30 minutes in a desiccator before weighing.
- Place it in a checked and calibrated drying oven for 1 h ± 5 min at 105 ± 1 °C.
- Place the glass container covered with a lid in a desiccator and wait 30 min before weighing the test material again.
- Calculate the average mass loss from the dried material in percentage of the initial mass

Note that this drying method is devised to result in a mass loss that corresponds to the water content in % (m/m) as measured by Karl Fischer titration which is specific for water. Therefore it is not necessary to dry and continue weighing until constant mass. Keeping the material longer than one hour in the oven will result in an excessive mass loss and an erroneous dry-mass correction.

Note: do not use for the heavy metal determinations the aliquots of test material that you have used for the water content determination!

Reporting of results

Perform two or three independent measurements, correct the measurements results for recovery and for the moisture content and report on the reporting website:

- the mean of your two or three measurement results (mg kg⁻¹, as dry mass)
- the associated expanded uncertainty (mg kg⁻¹).
- the coverage factor and
- the technique you used.

The results should be reported in the same form (e.g. number of significant figures) as those normally reported to the customer.

The reporting website is https://irmm.jrc.ec.europa.eu/ilc/ilcReporting.do

To access the webpage you need a personal password key, which is: «Part_key». The system will guide you through the reporting procedure. After entering your results, please complete also the relating questionnaire.

Do not forget to submit and confirm always when required.

Directly after submitting your results and the questionnaire information online, you will be prompted to print the completed report form. Please do so, sign the paper version and return it to IRMM by fax (at +32-14-571-865) or by e-mail. Check your results carefully for any errors before submission, since this is your last definitive confirmation.

Retieseweg 111, B-2440 Geel - Belgium. Telephone: +32-(0)14-571 211. Telephone: direct line +32-(0)14-571 374, Fax: +32-(0)14-571 865.

E-mail: jrc-imm-imep@ec.europa.eu Web site: http://imm.jrc.ec.europa.eu The deadline for submission of results is 30/07/2013.

Please keep in mind that collusion is contrary to professional scientific conduct and serves only to nullify the benefits of proficiency tests to customers, accreditation bodies and analysts alike.

Your participation in this project is greatly appreciated. If you have any remaining questions, please contact me by e-mail: jrc-irmm-imep@ec.europa.eu

With kind regards,

Ioannis Fiamegkos (PhD)

IMEP-38 Coordinator

Cc: F. Ulberth (SFB HoU)

Annex 6: Confirmation of receipt form



- «Title» «Firstname» «Surname»
- «Organisation» «Address»
- «Address2»
- «Zip» «Town»
- «Country»

IMEP-38

Total arsenic (As), cadmium (Cd), lead (Pb) and mercury (Hg) in compound feed

Confirmation of receipt of the samples

Please return this form at your earliest convenience. This confirms that the sample package arrived. In case the package is damaged, please state this on the form and contact us immediately.

ANY REMARKS	
Date of package arrival	
Signature	
Please return this form	to:
Ioannis Fiamegkos	
IMEP-38 Coordinator EC-JRC-IRMM	
Retieseweg 111 B-2440 GEEL, Belgium	
Fax : +32-14-571865	
e-mail : JRC-IRMM-IMEP@	ec.europa.eu
Delterause 444 S-2440 Gast - Balok	m Telephone (23-64) 574 344

Telephone: direct line (32-14) 571 374, Fax: (32-14) 571 865

E-mail: irc-irmm-imeo@ec.europa.eu Web site: http://immm.irc.ec.europa.eu

Annex 7: Questionnaire

ease fill in this questionnaire									
mission Form									
1. How did you determine	the recovery	factor? B	v-						
ACTION OF ACT OF A SHARE SHARE	ALC: NO.				-9.4				
a) adding a known amo b) using a certified refe c) other			to be meas	surea (s	piking)				
1.1. If "Other" please speci	fy								
1.2. Please enter the corre	ction factors u	sed and th	e LODs of	our me	thods				
Analytical recovery	(in %) and lin	nit of det	ection (Lo) in mg	/ Kg)				
Questions/Response table	Total As		Total Cd			Total Pb	Total Hg		
Recovery %									
LODs (mg/Kg)			1						
2.1.2. The reference ma	n of instrumen	ts	tiple answe	rs are p	ossible)				
the calibration the validation the validation the validation 2.2. Did you use an official and any any any any are by No 2.2.1. If "Yes", Which or 2.3. Which type of digestion	method? ne(s)? Please re			n (?) fo	r an exa	ample			
the validation 2.2. Did you use an official a) Yes b) No 2.2.1. If "Yes", Which or	method? ne(s)? Please re	or each ele	ement?	Dry	0	pen Microwave	Open Wet	Pressure Bomb	Infa
the validation 2.2. Did you use an official a) Yes b) No 2.2.1. If "Yes", Which or 2.3. Which type of digestion	method? ne(s)? Please re	or each el ed Microv Dig.	ement?	Dry Ashing	0		Dig.	Dig.	Infa
the validation 2.2. Did you use an official a) Yes b) No 2.2.1. If "Yes", Which or 2.3. Which type of digestion Questions/Response	method? ne(s)? Please re	or each ele ed Microv Dig.	ement?	Dry	0	pen Microwave Dig.			Info
the validation 2.2. Did you use an official a) Yes b) No 2.2.1. If "Yes", Which or 2.3. Which type of digestion Questions/Response Total As	method? ne(s)? Please re	or each el ed Microv Dig.	ement?	Dry Ashing	0	pen Microwave Dig.	Dig.	Dig.	Infa
the validation 2.2. Did you use an official a) Yes b) No 2.2.1. If "Yes", Which or 2.3. Which type of digestion Questions/Response Total As Total Pb	method? ne(s)? Please re	ed Microw Dig.	ement?	Dry Ashing	0	pen Microwave Dig.	Dig.	Dig.	Infa
the validation 2.2. Did you use an official a) Yes b) No 2.2.1. If "Yes", Which or 2.3. Which type of digestion Questions/Response Total As Total Pb Total Cd Total Hg	method? me(s)? Please ru n did you use f	ed Microv Dig.	ement?	Dry Ashing	O	pen Microwave Dig.	Dig.	Dig.	Infa
the validation 2.2. Did you use an official a) Yes b) No 2.2.1. If "Yes", Which or 2.3. Which type of digestion Questions/Response Total As Total Pb Total Cd Total Hg 2.4. What kind of digestion	method? ne(s)? Please ru n did you use f table Clos mixture did yo	ed Microv Dig.	wave vave	Dry Ashing	O tiple se	pen Microwave big.	Dig.	Dig.	Infa
the validation 2.2. Did you use an official a) Yes b) No 2.2.1. If "Yes", Which or 2.3. Which type of digestion Questions/Response Total As Total Pb Total Cd Total Hg 2.4. What kind of digestion Questions/Response	method? me(s)? Please ru n did you use f table Clos mixture did yo table H202	ed Microv Dig.	wave , , , , , , , , , , , , , , , , , , ,	Dry Ashing	O tiple se	pen Microwave big.	Dig.	Dig.	Infa
Total Hg 2.4. What kind of digestion Did you use an official Did you use an official Did yes Did y	method? ne(s)? Please ru n did you use f table Clos mixture did yo table H202	ed Microv Dig. u use for e	each elemen	Dry Ashing	Outiple see	pen Microwave big.	Dig.	Dig.	Infa
The validation 2.2. Did you use an official a) Yes b) No 2.2.1. If "Yes", Which or 2.3. Which type of digestion Questions/Response Total As Total Pb Total Cd Total Hg 2.4. What kind of digestion Questions/Response Total As Total Pb	method? ne(s)? Please ru n did you use f table Clos mixture did yo table H202	ed Microv Dig. Use for each ele H2SO4	each elemer	Dry Ashing	Oltiple se	pen Microwave big.	Dig.	Dig.	Info
Total Hg 2.4. What kind of digestion Did you use an official Did you use an official Did yes Did y	method? ne(s)? Please ru n did you use f table Clos mixture did yo table H202	ed Microv Dig. u use for e	each elemen	Dry Ashing	Outiple see	pen Microwave big.	Dig.	Dig.	Infa

Questions/Response table	a) Never	b) 0- 50	c) 50- 250	d) 250- 1000	e) more than 1000	Info
otal As	0	0	0	0	0	
Total Pb	0	0	O	0	Ō	
Total Cd	0	0	0	0	Ó	
Total Hg	0	0	0	0	©	
d you correct for the moist a) Yes b) No If "Yes", what is the moisture If "no", what was the reason at is the basis of your unce a) Uncertainty budget (ISO-G b) Known uncertainty of the se c) Uncertainty of the method if Measurement of replicates a) Estimation based on judget f) Use of intercomparison dat	not to do to extrainty estandard me (in-house vonction)	timate (n	ole (in % of t nultiple ans			
TE LEBER OFFICE CHICAGO						
One of the level of confidence That is the level of confidence The provide an unce						
what is the level of confidence by you usually provide an unce a) Yes						
you usually provide an unce 1) Yes 1) No 2) No 2) Yes 2) No 3) Yes	ertainty sta	itement t	to your cust			
What is the level of confidence	ertainty sta	itement t	to your cust			
at is the level of confidence ou usually provide an unce Yes No is your laboratory have a c) Yes) No "Yes", which: a) ISO 17025 b) ISO 9000 series	ertainty sta	itement t	to your cust			

Annex 8: Homogeneity and stability studies

8.1 Homogeneity studies

	Tota	l As	Tota	l Cd	Tota	l Pb	Tota	lHg
Bottle ID	R1	R2	R1	R2	R1	R2	R1	R2
46	2.71	2.72	0.906	0.890	5.92	5.92	0.819	0.808
9	2.56	2.63	0.871	0.887	5.83	5.82	0.787	0.816
37	2.76	2.74	0.884	0.891	5.76	5.92	0.795	0.818
72	2.73	2.89	0.868	0.894	5.72	5.99	0.773	0.81
16	2.68	2.70	0.872	0.869	5.92	5.72	0.784	0.795
117	2.72	2.77	0.873	0.901	5.80	5.84	0.812	0.827
57	2.84	2.88	0.894	0.928	5.95	6.04	0.82	0.837
70	2.73	2.82	0.917	0.912	5.91	6.04	0.834	0.841
97	2.64	2.64	0.885	0.890	5.91	5.97	0.819	0.794
23	2.64	2.62	0.890	0.871	5.93	5.90	0.813	0.809
Mean	2.72		0.890		5.89		0.811	
σ_{p}	0.28		0.088		0.57		0.082	
0.3* σ _p	0.08		0.026		0.17		0.025	
Critical value	0.015		0.0015		0.067		0.0013	
S _X	0.08		0.014		0.07		0.015	
S _w	0.05		0.013		0.09		0.014	
S _s	0.08		0.010		0.01		0.011	
$s_s \le 0.3 * s_p$	Pas	ss	Pa	ss	Pa	ss	Pa	SS
s _s ² < critical	Pas	ss	Pa	SS	Pa	ss	Pa	SS

Where σ_p is the standard deviation for the PT assessment,

 s_{x} is the standard deviation of the sample averages,

s_w is the within-sample standard deviation,

s_s is the between-sample standard deviation,

8.2 Stability studies

		Time in \	Neeks		U _{st}
	0	3	5	8	ust
As	2.7	2.67	2.45	2.64	2.2%
AS	2.7	2.5	2.67	2.57	2.2/0
Cd	0.852	0.862	0.872	0.837	0.9%
Cu	0.861	0.842	0.865	0.848	0.576
Pb	5.82	5.81	5.75	5.69	0.3%
FU	5.86	5.8	5.82	5.7	0.376
Hg	0.8	0.805	0.771	0.772	1.0%
ı ığ	0.83	0.784	0.782	0.775	1.0/0

Annex 9: Results for total As

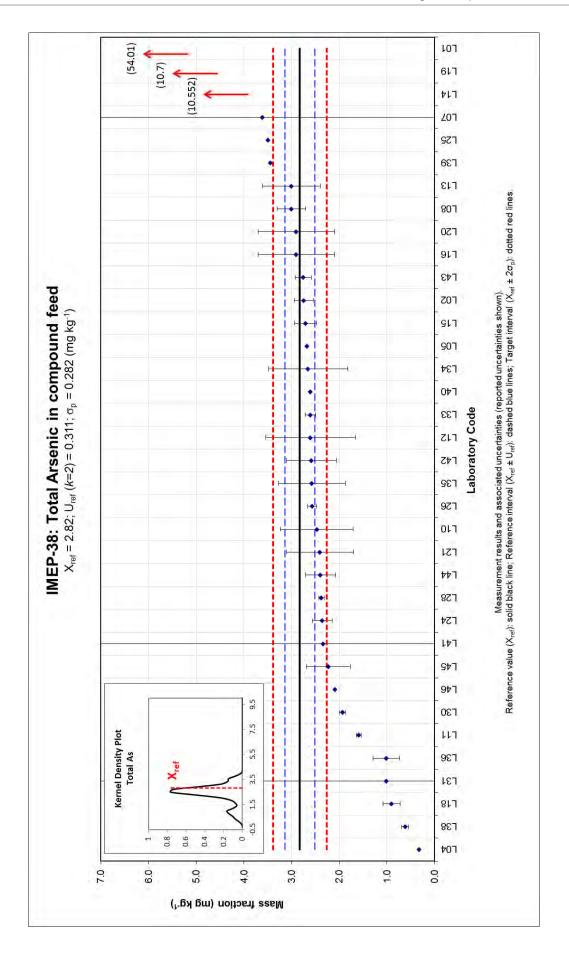
Assigned range: $X_{ref} = 2.82$; $U_{Ref} (k=2) = 0.311$; $\sigma_p = 0.282$ (all values in mg kg⁻¹)

Lab						h		
Code	X_{lab}	U_lab	k ^a	technique	U _{lab}	z-score ^b	ζ-score ^b	uncert.c
L01	54.01	3.50	2	ICP-MS	1.75	181.3	29.1	С
L02	2.74	0.2	2	HG-AAS	0.1	-0.3	-0.5	b
L04	0.326	0.007	2	ET-AAS	0.0035	-8.8	-16.1	b
L05	2.677			ICP-MS	0	-0.5	-0.9	b
L07	3.611	15	2	ICP-MS	7.5	2.8	0.1	С
L08	3.0	0.3	2	ICP-MS	0.15	0.6	0.8	b
L10	2.468	0.7650	2	ICP-OES	0.3825	-1.3	-0.9	С
L11	1.588	0.05	2	HG-AAS	0.025	-4.4	-7.8	b
L12	2.60	0.94	2	ICP-MS	0.47	-0.8	-0.5	С
L13	3.003	0.604	2	ICP-MS	0.302	0.6	0.5	С
L14	10.552			ICP-AES	0	27.4	49.7	b
L15	2.7	0.23	2	ICP-MS	0.115	-0.4	-0.6	b
L16	2.9	0.8	2	ICP-AES	0.4	0.3	0.2	С
L18	0.9	0.18	2	ET-AAS	0.09	-6.8	-10.7	b
L19	10.7	2.4	2	HG-AAS	1.2	27.9	6.5	С
L20	2.9	0.8	2	FAAS	0.4	0.3	0.2	С
L21	2.4	0.7	2	HG-AAS	0.35	-1.5	-1.1	С
L24	2.352	0.209	2	FAAS-MHS	0.1045	-1.7	-2.5	b
L25	3.49			ET-AAS	0	2.4	4.3	b
L26	2.565	0.095	2	ICP-QMS	0.0475	-0.9	-1.6	b
L28	2.37	0.05	√3	ICP-AES	0.028868	-1.6	-2.9	b
L30	1.93	0.066	0.9221	HG-AAS	0.071576	-3.2	-5.2	b
L31	1.005	10.11	√3	AAS	5.837011	-6.4	-0.3	С
L33	2.60	0.11	1	NAA	0.11	-0.8	-1.2	b
L34	2.65	0.83	2	ICP-MS	0.415	-0.6	-0.4	С
L35	2.57	0.70	2	ICP-MS	0.35	-0.9	-0.7	С
L36	1.01	0.28	1.96	ICP-AES	0.142857	-6.4	-8.6	b
L38	0.614	0.074	2	ET-AAS	0.037	-7.8	-13.8	b
L39	3.44			ICP-MS	0	2.2	4.0	b
L40	2.6				0	-0.8	-1.4	b
L41	2.33	12.1	2	HG-AAS	6.05	-1.7	-0.1	С
L42	2.58	0.52	2	ICP-AES	0.26	-0.9	-0.8	а
L43	2.754	0.166	2	ICP-MS	0.083	-0.2	-0.4	b
L44	2.39	0.31	√3	ICP-AES	0.178979	-1.5	-1.8	a
L45	2.223	0.459	2	ICP-QMS	0.2295	-2.1	-2.2	а
L46	2.09	5		HG-AAS	0	-2.6	-4.7	b
a - /2 is se	2.07	Casaudinatau	1	naion foatan k ia		-2.0		~

^a $\sqrt{3}$ is set by the ILC coordinator when no expansion factor k is reported. The reported uncertainty was assumed to have a rectangular distribution with $k=\sqrt{3}$.

b Satisfactory, Questionable, Unsatisfactory

[°] $\boldsymbol{a}: u_{min} \leq u_{lab} \leq u_{max}; \; \boldsymbol{b}: u_{lab} < u_{min}; \; and \; \boldsymbol{c}: u_{lab} > u_{max}$



Annex 10: Results for total Cd

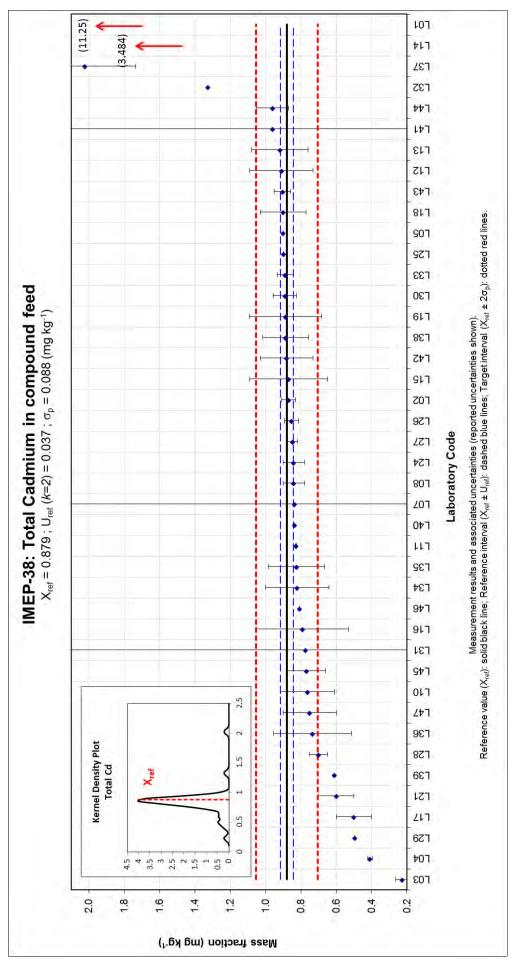
Assigned range: $X_{ref} = 0.879$; $U_{ref} (k=2) = 0.037$; $S_p = 0.088$ (all values in mg kg⁻¹)

Lab Code	X_{lab}	U_lab	k ^a	technique	u_lab	z-score ^b	ζ-score ^b	uncert.c
L01	11.25	0.95	2	ICP-MS	0.475	118.0	21.8	С
L02	0.87	0.04	2	FAAS	0.020	-0.1	-0.3	а
L03	0.227	0.035	2	ET-AAS	0.018	-7.4	-25.6	b
L04	0.409	0.013	2	ET-AAS	0.007	-5.3	-24.0	b
L05	0.899			ICP-MS	0	0.2	1.1	b
L07	0.8362	20	2	ICP-MS	10.000	-0.5	0.0	С
L08	0.84	0.06	2	ICP-MS	0.030	-0.4	-1.1	а
L10	0.7609	0.1521	2	ICP-AES	0.076	-1.3	-1.5	а
L11	0.828	0.005	2	FAAS	0.003	-0.6	-2.7	b
L12	0.91	0.18	2	ICP-AES	0.090	0.4	0.3	С
L13	0.918	0.160	2	ICP-MS	0.080	0.4	0.5	а
L14	3.484			ICP-AES	0	29.6	140.7	b
L15	0.87	0.22	2	ICP-MS	0.110	-0.1	-0.1	С
L16	0.79	0.26	2	ICP-AES	0.130	-1.01	-0.68	С
L17	0.5	0.1	2	ETAAS	0.050	-4.3	-7.1	а
L18	0.9	0.13	2	ET-AAS	0.065	0.2	0.3	а
L19	0.887	0.204	2	ET-AAS	0.102	0.1	0.1	С
L20	< 0.1			FAAS				
L21	0.6	0.1	2	ET-AAS	0.050	-3.2	-5.2	а
L24	0.84	0.06	2	FAAS	0.030	-0.4	-1.1	а
L25	0.897			ET-AAS	0	0.2	1.0	b
L26	0.852	0.04	2	ET-AAS	0.020	-0.3	-1.0	а
L27	0.848	0.03	2	ICP	0.015	-0.4	-1.3	b
L28	0.7	0.05	√3	ICP-AES	0.029	-2.0	-5.2	а
L29	0.493			FAAS	0	-4.4	-20.8	b
L30	0.89	0.066	0.8674	ICP-AES	0.076	0.1	0.1	а
L31	0.774	28.09	√3	AAS	16.218	-1.2	0.0	С
L32	1.326				0	5.1	24.1	b
L33	0.890	0.045	1	ICP-MS	0.045	0.13	0.2	а
L34	0.82	0.18	2	ICP-MS	0.090	-0.7	-0.6	С
L35	0.825	0.16	2	ICP-MS	0.080	-0.6	-0.7	а
L36	0.735	0.22	1.96	ICP-AES	0.112	-1.6	-1.3	С
L37	2.023	0.288	√3	ET-AAS	0.166	13.0	6.8	С
L38	0.886	0.129	2	ET-AAS	0.065	0.1	0.1	а
L39	0.61			ICP-MS	0	-3.1	-14.5	b
L40	0.8354				0	-0.5	-2.4	b
L41	0.96	7.7	2	FAAS	3.850	0.9	0.0	С
L42	0.88	0.15	2	ICP-AES	0.075	0.0	0.0	а
L43	0.904	0.047	2	ICP-MS	0.024	0.3	0.8	а
L44	0.96	0.09	√3	ICP-AES	0.052	0.9	1.5	а
L45	0.769	0.109	2	ICP-QMS	0.055	-1.3	-1.9	а
L46	0.807			ET-AAS	0	-0.8	-3.9	b
L47	0.75	0.15	94	FAAS	0.002	-1.5	-6.9	b

^a $\sqrt{3}$ is set by the ILC coordinator when no expansion factor k is reported. The reported uncertainty was assumed to have a rectangular distribution with $k=\sqrt{3}$.

^b Satisfactory, Questionable, Unsatisfactory

 $[^]c$ \boldsymbol{a} : $u_{min} \leq u_{lab} \leq u_{max};$ \boldsymbol{b} : $u_{lab} < u_{min};$ and \boldsymbol{c} : $u_{lab} > u_{max}$



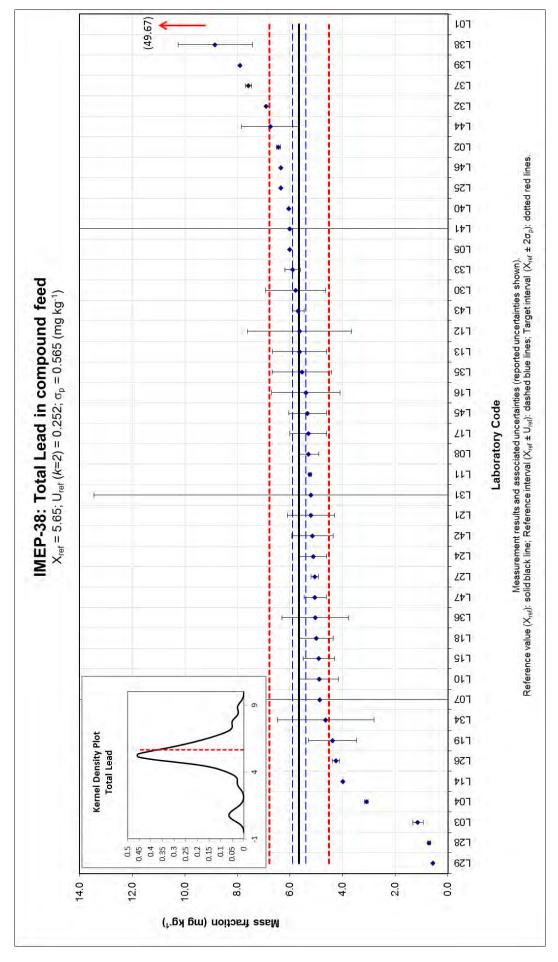
Annex 11: Results for total Pb

Assigned range: $X_{ref} = 5.65$; $U_{ref} (k=2) = 0.252$; $\sigma_p = 0.565$ (all values in mg kg⁻¹)

Lab Code	X_{lab}	U_lab	k ^a	technique	u _{lab}	z-score ^b	ζ-score ^b	uncert.c
L01	49.67	4.32	2	ICP-MS	2.160	77.84	20.34	С
L02	6.44	0.08	2	FAAS	0.040	1.39	5.93	b
L03	1.141	0.2	2	ET-AAS	0.100	-7.98	-28.03	b
L04	3.102	0.063	2	ET-AAS	0.032	-4.51	-19.62	b
L05	6.0			ICP-MS	0	0.61	2.74	b
L07	4.86	20	2	ICP-MS	10.000	-1.41	-0.08	С
L08	5.3	0.4	2	ICP-MS	0.200	-0.63	-1.50	а
L10	4.896	0.7344	2	ICP-AES	0.367	-1.34	-1.95	а
L11	5.242	0.05	2	ET-AAS	0.025	-0.73	-3.21	b
L12	5.64	1.97	2	ICP-AES	0.985	-0.03	-0.01	С
L13	5.637	1.026	2	ICP-MS	0.513	-0.03	-0.03	а
L14	3.982			ICP-AES	0	-2.96	-13.25	b
L15	4.9	0.6	2	ICP-MS	0.300	-1.33	-2.32	а
L16	5.4	1.3	2	ICP-AES	0.650	-0.45	-0.38	С
L17	5.3	0.7	2	ETAAS	0.350	-0.63	-0.95	a
L18	5.0	0.64	2	ET-AAS	0.320	-1.16	-1.90	а
L19	4.38	0.92	2	ET-AAS	0.460	-2.25	-2.67	a
L20	< 0.5			FAAS				
L21	5.2	0.9	2	ET-AAS	0.450	-0.80	-0.97	а
L24	5.12	0.51	2	FAAS	0.255	-0.95	-1.88	a
L25	6.34			ET-AAS	0	1.21	5.43	b
L26	4.255	0.143	2	ET-AAS	0.072	-2.48	-9.65	b
L27	5.06	0.14	2	ICP	0.070	-1.05	-4.12	b
L28	0.72	0.05	√3	ICP-AES	0.029	-8.73	-38.11	b
L29	0.56			FAAS	0	-9.01	-40.37	b
L30	5.78	1.141	0.8139	ICP-AES	1.402	0.22	0.09	С
L31	5.212	8.23	√3	AAS	4.752	-0.78	-0.09	С
L32	6.908				0	2.22	9.93	b
L33	5.89	0.30	1	ICP-MS	0.300	0.42	0.72	a
L34	4.64	1.83	2	ICP-MS	0.915	-1.79	-1.10	С
L35	5.55	1.13	2	ICP-MS	0.565	-0.18	-0.18	а
L36	5.04	1.26	1.96	ICP-AES	0.643	-1.09	-0.94	С
L37	7.58	0.113	√3	GF-AAS	0.065	3.41	13.55	b
L38	8.844	1.414	2	GF-AAS	0.707	5.64	4.44	С
L39	7.9			ICP-MS	0	3.97	17.79	b
L40	6.043				0	0.69	3.08	b
L41	6.00	8.2	2	FAAS	4.100	0.61	0.08	С
L42	5.15	0.79	2	ICP-AES	0.395	-0.89	-1.22	а
L43	5.693	0.226	2	ICP-MS	0.113	0.07	0.23	b
L44	6.74	1.10	√3	ICP-AES	0.635	1.92	1.68	С
L45	5.335	0.714	2	ICP-QMS	0.357	-0.57	-0.84	а
L46	6.35			ET-AAS	0	1.23	5.51	b
L47	5.05	0.42	97.6	FAAS	0.004	-1.07	-4.79	b

^a $\sqrt{3}$ is set by the ILC coordinator when no expansion factor k is reported. The reported uncertainty was assumed to have a rectangular distribution with $k=\sqrt{3}$.

 $[^]b$ Satisfactory, Questionable, Unsatisfactory c a : u_{min} \leq u_{lab} \leq $u_{max};$ b : u_{lab} < $u_{min};$ and c : u_{lab} > u_{max}



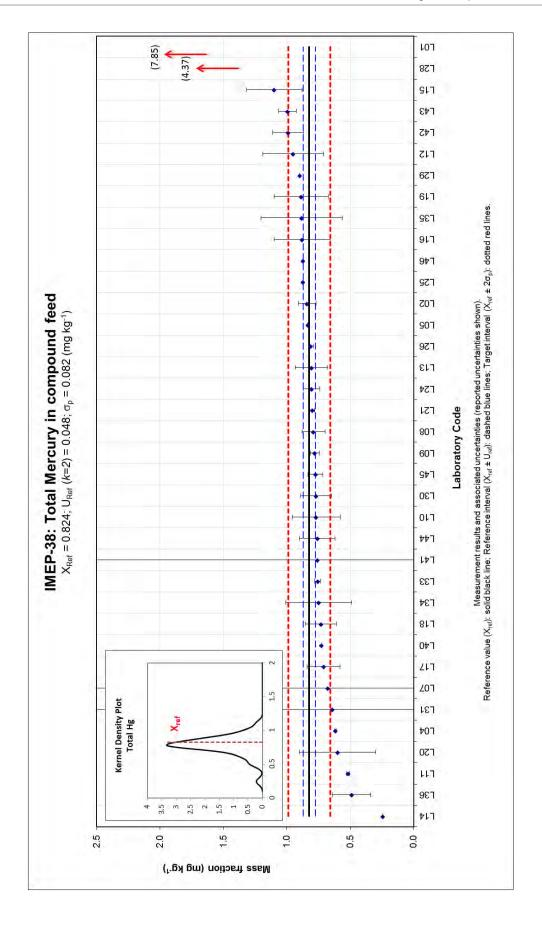
Annex 12: Results for total Hg

Assigned range: $X_{ref} = 0.824$; $U_{ref} (k=2) = 0.048$; $\sigma_p = 0.082$ (al values in mg kg⁻¹)

Lab Code	X_{lab}	U_{lab}	kª	technique	\mathbf{u}_{lab}	z-score ^b	ζ-score ^b	uncert.c
L01	7.85	1.15	2	ICP-MS	0.575	85.3	12.2	С
L02	0.84	0.07	2	CV-AFS	0.035	0.2	0.4	а
L04	0.617	0.008	2	HG-AAS	0.004	-2.5	-8.4	b
L05	0.833			ICP-MS	0	0.1	0.4	b
L07	0.6759	30	2	CV-AFS	15	-1.8	0.0	С
L08	0.79	0.09	2	CV-AAS	0.045	-0.4	-0.7	а
L09	0.78	0.035	2	Combustion- Amalgamation- Cold Vapor-AAS (AMA 254)	0.0175	-0.5	-1.5	b
L10	0.7681	0.1920	2	ICP-AES	0.096	-0.7	-0.6	С
L11	0.518	0.01	2	CV-AAS	0.005	-3.7	-12.4	b
L12	0.95	0.24	2	GAUV	0.12	1.5	1.0	С
L13	0.806	0.129	2	GAUV	0.0645	-0.2	-0.3	а
L14	0.242			ICP-AES	0	-7.1	-24.0	b
L15	1.1	0.219	2	CV-AAS	0.1095	3.3	2.5	С
L16	0.88	0.22	2	GAUV	0.11	0.7	0.5	С
L17	0.71	0.13	2	GAUV	0.065	-1.4	-1.6	а
L18	0.73	0.12	2	CV-AAS	0.06	-1.1	-1.5	а
L19	0.887	0.213	2	automatic analyzer of mercury - AMA 254	0.1065	0.8	0.6	С
L20	0.6	0.3	2	CV-AAS	0.15	-2.7	-1.5	С
L21	0.8	0.02	2	GAUV	0.01	-0.3	-0.9	b
L24	0.804	0.064	2	Advanced Mercury Analyser AMA254	0.032	-0.2	-0.5	а
L25	0.874			CV-AAS	0	0.6	2.1	b
L26	0.812	0.02	2	GAUV	0.01	-0.1	-0.5	b
L28	4.37	0.05	√3	ICP-AES	0.028868	43.0	94.1	а
L29	0.898			CV-AAS	0	0.9	3.1	b
L30	0.77	0.1215	0.9973	FAAS-MHS	0.121829	-0.7	-0.4	С
L31	0.641	9.23	√3	CV AAS	5.328943	-2.2	0.0	С
L33	0.756	0.023	1	CV-AAS	0.023	-0.8	-2.0	b
L34	0.75	0.26	2	ICP-MS	0.13	-0.9	-0.6	С
L35	0.885	0.32	2	ICP-MS	0.16	0.7	0.4	С
L36	0.49	0.15	1.96	ICP-AES	0.076531	-4.1	-4.2	а
L39	<0.0005			ICP-MS	0			
L40	0.7275				0	-1.2	-4.0	b
L41	0.76	17.9	2	CV-AAS	8.95	-0.8	0.0	С
L42	0.99	0.12	2	GAUV	0.06	2.0	2.6	а
L43	0.995	0.069	2	ICP-MS	0.0345	2.1	4.1	а
L44	0.76	0.14	√3	CV-AAS	0.080829	-0.8	-0.8	а
L45	0.775	0.060	2	CV-AAS	0.03	-0.6	-1.3	а
L46	0.874			CV-AAS	0	0.6	2.1	b

^a $\sqrt{3}$ is set by the ILC coordinator when no expansion factor k is reported. The reported uncertainty was assumed to have a rectangular distribution with $k=\sqrt{3}$.

 $[^]b$ Satisfactory, Questionable, Unsatisfactory c a : u_{min} \leq u_{lab} \leq $u_{max};$ b : u_{lab} < $u_{min};$ and c : u_{lab} > u_{max}



Annex 13: Experimental details and scoring

Lab. Code	Official method	Reference Material	Digestion type	Digestion mix	technique	z-scores
	mounou	Inorganic Ventures	Closed Microwave Dig.	H ₂ O ₂ , HNO ₃	ICP-MS	Total As
L01	b) No	standard solution / the	Closed Microwave Dig.	H ₂ O ₂ , HNO ₃	ICP-MS	Total Cd
		validation of the	Closed Microwave Dig.	H ₂ O ₂ , HNO ₃	ICP-MS	Total Hg
		procedure	Closed Microwave Dig.	H ₂ O ₂ , HNO ₃	ICP-MS	Total Pb
		Standard Reference	Closed Microwave Dig.	HCI, HNO ₃	HG-AAS	Total As
	b) No	Material 1566b Oyster	Dry Ashing	HCI	FAAS	Total Cd
L02	,	Tissue NIST, / the validation of the	Closed Microwave Dig.	HCI, HNO₃	CV-AFS	Total Hg
		procedure	Dry Ashing	HCI	FAAS	Total Pb
L03	SR EN 14082/200	Certified reference material GBW10011 /	Closed Microwave Dig.	HCI, HNO₃	ET-AAS	Total Cd
	3	the validation of the procedure	Closed Microwave Dig.	HCI, HNO₃	ET-AAS	Total Pb
	J. AOAC.	LGC Standards/AAFCO	Closed Microwave Dig.	H ₂ O ₂ , HNO ₃	ET-AAS	Total As
	Int.	check sample / the	Closed Microwave Dig.	H ₂ O ₂ , HNO ₃	ET-AAS	Total Cd
L04	83:1189-	calibration of instruments and the	Closed Microwave Dig.	H ₂ O ₂ , HNO ₃	HG-AAS	Total Hg
	1203	validation of the procedure	Closed Microwave Dig.	H ₂ O ₂ , HNO ₃	ET-AAS	Total Pb
			Closed Microwave Dig.	H ₂ O ₂ , HF, HNO ₃	ICP-MS	Total As
L05	SS-EN 13805	In house / the validation of the	Closed Microwave Dig.	H ₂ O ₂ , HF, HNO ₃	ICP-MS	Total Cd
200	10000	procedure	Closed Microwave Dig.	H ₂ O ₂ , HF, HNO ₃	ICP-MS	Total Hg
			Closed Microwave Dig.	H ₂ O ₂ , HF, HNO ₃	ICP-MS	Total Pb
					ICP-MS	Total As
L07					ICP-MS	Total Cd
207					CV-AFS	Total Hg
					ICP-MS	Total Pb
	EN ISO	NIST 1547 / the	Open Wet Dig.	H ₂ O ₂ , HNO ₃	ICP-MS	Total As
L08	17294,	validation of the	Open Wet Dig.	H ₂ O ₂ , HNO ₃	ICP-MS	Total Cd
	EN1483	procedure		HNO3	CV-AAS	Total Hg
		DOD 004 10 1	H ₂ O ₂ , HNO ₃	H ₂ O ₂ , HNO ₃	ICP-MS	Total Pb
L09	b) No	BCR 281 and Samples of PT exercises / the validation of the procedure	Dry Ashing		(AMA 254)	Total Hg
		Merc, High purity,BAM	Closed Microwave Dig.	H ₂ O ₂ , HCI, HNO ₃	ICP-AES	Total As
L10	EN 15510	/ the calibration of instruments, the	Closed Microwave Dig.	H ₂ O ₂ , HCI, HNO ₃	ICP-AES	Total Cd
		validation of the procedure	Closed Microwave Dig.	H ₂ O ₂ , HCI, HNO ₃	ICP-AES	Total Hg
		·	Closed Microwave Dig.	H ₂ O ₂ , HCI, HNO ₃	ICP-AES	Total Pb
		FisherChemicals / the	Dry Ashing	HCI, HNO ₃	HG-AAS	Total As
L11	b) No	calibration of	Dry Ashing	HCI, HNO ₃	FAAS	Total Un
		instruments	Pressure Bomb Dig.	H ₂ SO ₄ , HNO ₃	CV-AAS	Total Hg
			Dry Ashing	HCI, HNO ₃	ET-AAS	Total Pb
	1.2.51	Bipea ring test samples	Closed Microwave Dig.	H ₂ O ₂ , HNO ₃	ICP-MS	Total As
L12	b) No	/ the validation of the	Closed Microwave Dig.	H ₂ O ₂ , HNO ₃	ICP-AES	Total Cd
		procedure	Dry Ashing	H O HNO	GAUV	Total Hg
		D	Closed Microwave Dig.	H ₂ O ₂ , HNO ₃	ICP-AES	Total Pb
	AOAC	Dorm-4, Fish Protein Certified Reference	Closed Microwave Dig.	HNO ₃	ICP-MS ICP-MS	Total As
L13	991.14, EPA 7473	Material for Trace	Closed Microwave Dig.	HINU3	GAUV	Total Ed
1	Ι	1		<u> </u>	JAUV	Total Hg

Lab. Code	Official method	Reference Material	Digestion type	Digestion mix	technique	z-scores
		Metals / the validation of the procedure	Closed Microwave Dig.	HNO ₃	ICP-MS	Total Pb
					ICP-AES	Total As
L14					ICP-AES	Total Cd
L14					ICP-AES	Total Hg
					ICP-AES	Total Pb
			Open Wet Dig.	H ₂ O ₂ , HNO ₃	ICP-MS	Total As
	b) No	Tomato leaves NIST	Open Wet Dig.	H ₂ O ₂ , HNO ₃	ICP-MS	Total Cd
L15	3,	1573a / the validation of the procedure	Open Wet Dig.	H ₂ O ₂ , HCI, HNO ₃	CV-AAS	Total Hg
			Open Wet Dig.	H ₂ O ₂ , HNO ₃	ICP-MS	Total Pb
			Closed Microwave Dig.	H ₂ O ₂ , HCI, HNO3	ICP-AES	Total As
L16	b) No	Feed material from Ministery of Agriculture	Closed Microwave Dig.	H ₂ O ₂ , HCI, HNO ₃	ICP-AES	Total Cd
			Dry Ashing		GAUV	Total Hg
			Closed Microwave Dig.	H ₂ O ₂ , HCI, HNO ₃	ICP-AES	Total Pb
					ETAAS	Total Cd
L17					GAUV	Total Hg
					ETAAS	Total Pb
		FAPAS Soya Flower /	Closed Microwave Dig.	H ₂ O ₂ , HNO ₃	ET-AAS	Total As
L18	b) No	the validation of the	Closed Microwave Dig.	H ₂ O ₂ , HNO ₃	ET-AAS	Total Cd
		procedure	Closed Microwave Dig.	H ₂ O ₂ , HNO ₃	CV-AAS	Total Hg
			Closed Microwave Dig.	H ₂ O ₂ , HNO ₃	ET-AAS	Total Pb
			Dry Ashing		HG-AAS	Total As
		Mixed herbs INCT-	Dry Ashing		ET-AAS automatic	Total Cd
L19	b) No	MPH-2	Dry Ashing		analyzer of mercury -	Total Hg
			Dry Ashing		AMA 254 ET-AAS	Total Pb
			Open Wet Dig.	HCI, HNO ₃	FAAS	Total As
	b) No	NIST traceable / the	Open Wet Dig.	HCI, HNO ₃	FAAS	Less than
L20	D) NO	calibration of	Open Wet Dig.	HCI, HNO ₃	CV-AAS	Total Hg
		instruments	Open Wet Dig.	HCI, HNO ₃	FAAS	Less than
				,	ET-AAS	Total As
					ET-AAS	Total Cd
L21					GAUV	Total Hg
					ET-AAS	Total Pb
					FAAS-MHS	Total As
					FAAS	Total Cd
L24					Advanced Mercury Analyser AMA254	Total Hg
					FAAS	Total Pb
			Closed Microwave Dig.	HNO ₃	ET-AAS	Total As
L25	b) No	b) No	Closed Microwave Dig.	HNO₃	ET-AAS	Total Cd
L25			Closed Microwave Dig.	HNO₃	CV-AAS	Total Hg
			Closed Microwave Dig.	HNO₃	ET-AAS	Total Pb
			Closed Microwave Dig.	H ₂ O ₂ , HNO ₃	ICP-QMS	Total As
L26	b) No	b) No	Closed Microwave Dig.	H ₂ O ₂ , HNO ₃	ET-AAS	Total Cd
220			Dry Ashing		GAUV	Total Hg
			Closed Microwave Dig.	H ₂ O ₂ , HNO ₃	ET-AAS	Total Pb
107	b) No	AAFCO / the validation	Dry Ashing	HCI, HNO₃	ICP	Total Cd
L27		of the procedure	Dry Ashing	HCI, HNO ₃	ICP	Total Pb
L28	b) No	CRM - LPCS 01-1 / the validation of the	Closed Microwave Dig.	H ₂ O ₂ , HCl, HNO ₃	ICP-AES	Total As
		procedure	Closed Microwave Dig.	H ₂ O ₂ , HCI,	ICP-AES	Total Cd

Lab. Code	Official method	Reference Material	Digestion type	Digestion mix	technique	z-scores
				HNO ₃		
			Closed Microwave Dig.	H ₂ O ₂ , HCI, HNO ₃	ICP-AES	Total Hg
			Closed Microwave Dig.	H ₂ O ₂ , HCI, HNO ₃	ICP-AES	Total Pb
	-> ٧	-> V	Dry Ashing	HNO ₃	FAAS	Total Cd
L29	a) Yes	a) Yes	Closed Microwave Dig.		CV-AAS	Total Hg
			Dry Ashing	HNO ₃	FAAS	Total Pb
			Dry Ashing	H ₂ O ₂ , HCI, HNO ₃	HG-AAS	Total As
L30	a) Yes	b) No	Dry Ashing	H ₂ O ₂ , HCI, HNO ₃	ICP-AES	Total Cd
			Open Wet Dig.	H ₂ SO ₄ , HCI, HNO ₃	FAAS-MHS	Total Hg
			Dry Ashing	H ₂ O ₂ , HCl, HNO ₃	ICP-AES	Total Pb
	\ \ \ \ \ \ \ \ \ \ \ \ \ \ \ \ \ \ \		Open Wet Dig.	H ₂ O ₂ , HNO ₃	AAS	Total As
L31	a) Yes	b) No	Dry Ashing	HCI	AAS	Total Ug
			Open Wet Dig.	H ₂ O ₂ , HNO ₃	CV AAS	Total Hg
			Dry Ashing	HCI	AAS	Total Pb
L32						Total Cd
202						Total Pb
		NUOT ODNA 45 47 NUOT			NAA	Total As
	b) No	NIST SRM 1547, NIST SRM 1570a / the	Closed Microwave Dig.	H ₂ O ₂ , HNO ₃	ICP-MS	Total Cd
L33	b) NO	validation of the procedure	Open Wet Dig.	H ₂ SO ₄ , HClO ₄ , HNO ₃	CV-AAS	Total Hg
		procedure	Closed Microwave Dig.	H ₂ O ₂ , HNO ₃	ICP-MS	Total Pb
		NIST1643E,	Closed Microwave Dig.	HCI, HNO₃	ICP-MS	Total As
L34	b) No	NIST1570A,	Closed Microwave Dig.	HCI, HNO₃	ICP-MS	Total Cd
L34		NIST1568A / the validation of the	Closed Microwave Dig.	HCI, HNO₃	ICP-MS	Total Hg
		procedure	Closed Microwave Dig.	HCI, HNO₃	ICP-MS	Total Pb
			Closed Microwave Dig.	HNO ₃	ICP-MS	Total As
1.25	AOAC 993.14	b) No	Closed Microwave Dig.	HNO ₃	ICP-MS	Total Cd
L35	993.14		Closed Microwave Dig.	HNO ₃	ICP-MS	Total Hg
			Closed Microwave Dig.	HNO₃	ICP-MS	Total Pb
				H ₂ O ₂ , HNO ₃	ICP-AES	Total As
L36	b) No	b) No	Open Wet Dig.	H ₂ O ₂ , HNO ₃	ICP-AES	Total Cd
LSO				H ₂ O ₂ , HNO ₃	ICP-AES	Total Hg
			Open Wet Dig.	H ₂ O ₂ , HNO ₃	ICP-AES	Total Pb
107	EN 14082:200	Sigma-Aldrich / the	Dry Ashing	HNO ₃	ET-AAS	Total Cd
L37	3	calibration of instruments	Dry Ashing	HNO ₃	ET-AAS	Total Pb
		I-A 81-	Closed Microwave Dig.	H ₂ O ₂ , HNO ₃	ET-AAS	Total As
L38		b) No	Closed Microwave Dig.	H ₂ O ₂ , HNO ₃	ET-AAS	Total Cd
			Closed Microwave Dig.	H ₂ O ₂ , HNO ₃	ET-AAS	Total Pb
			Closed Microwave Dig.	H ₂ O ₂ , HNO ₃	ICP-MS	Total As
L39	EPA 3052	b) No	Closed Microwave Dig.	H ₂ O ₂ , HNO ₃	ICP-MS	Total Cd
237			Closed Microwave Dig.	H ₂ O ₂ , HNO ₃	ICP-MS	Less than
			Closed Microwave Dig.	H ₂ O ₂ , HNO ₃	ICP-MS	Total Pb
			Closed Microwave Dig.	H ₂ O ₂ , HNO ₃		Total As
L40	b) No	b) No	Closed Microwave Dig.	H ₂ O ₂ , HNO ₃		Total Cd
2.0			Closed Microwave Dig.	H ₂ O ₂ , HNO ₃		Total Hg
			Closed Microwave Dig.	H ₂ O ₂ , HNO ₃		Total Pb
		the calibration of	Dry Ashing	HCI	HG-AAS	Total As
L41	b) No	instruments, the	Dry Ashing	HNO ₃	FAAS	Total Cd
		validation of the	Dry Ashing		CV-AAS	Total Hg
		procedure	Dry Ashing	HNO ₃	FAAS	Total Pb

Lab. Code	Official method	Reference Material	Digestion type	Digestion mix	technique	z-scores
		IPE from WEPAL / the	Open Wet Dig.	HNO ₃	ICP-AES	Total As
L42	b) No	calibration of	Open Wet Dig.	HNO ₃	ICP-AES	Total Cd
L42		instruments, the validation of the	Dry Ashing		GAUV	Total Hg
		procedure	Open Wet Dig.	HNO ₃	ICP-AES	Total Pb
			Closed Microwave Dig.	H ₂ O ₂ , HNO ₃	ICP-MS	Total As
L43	b) No	b) No	Closed Microwave Dig.	H ₂ O ₂ , HNO ₃	ICP-MS	Total Cd
L43			Closed Microwave Dig.	H ₂ O ₂ , HNO ₃	ICP-MS	Total Hg
			Closed Microwave Dig.	H ₂ O ₂ , HNO ₃	ICP-MS	Total Pb
	EN		Closed Microwave Dig.	HNO ₃	ICP-AES	Total As
	15510:200		Closed Microwave Dig.	HNO ₃	ICP-AES	Total Cd
L44	7, DIN EN 12485:201	b) No	Open Wet Dig.	HCI, HNO ₃	CV-AAS	Total Hg
	0		Closed Microwave Dig.	HNO ₃	ICP-AES	Total Pb
			Open Wet Dig.	HNO ₃	ICP-QMS	Total As
L45	As, Cd, Pb: EN 15510	b) No	Open Wet Dig.	HNO ₃	ICP-QMS	Total Cd
L45	EN 13510		Closed Microwave Dig.	H ₂ O ₂ , HNO ₃	CV-AAS	Total Hg
			Open Wet Dig.	HNO ₃	ICP-QMS	Total Pb
			Open Wet Dig.	HCI, HNO₃	HG-AAS	Total As
1.47	a) Yes	b) No	Open Wet Dig.	HCI, HNO ₃	ET-AAS	Total Cd
L46	,	,	Open Wet Dig.	HCI, HNO ₃	CV-AAS	Total Hg
			Open Wet Dig.	HCI, HNO ₃	ET-AAS	Total Pb
	Cd, Pb - EN		Dry Ashing	HCI	FAAS	Total Cd
L47	14082:200 3	b) No	Dry Ashing	HCI	FAAS	Total Pb

Annex 14: Techniques used and the respective LoDs

Lab	Total As		Total Cd		Total Pb		Total Hg	
ID	Technique	LODs (mg kg ⁻¹)						
L01	ICP-MS	5	ICP-MS	2.5	ICP-MS	5	ICP-MS	1
L02	HG-AAS	0.06	FAAS	0.003	FAAS	0.03	CV-AFS	0.01
L03			GF-AAS	0.001	GF-AAS	0.004		
L04	GF-AAS	0.05	GF-AAS	0.005	GF-AAS	0.02	HG-AAS	0.005
L05	ICP-MS	0.005	ICP-MS	0.002	ICP-MS	0.01	ICP-MS	0.005
L07	ICP-MS		ICP-MS		ICP-MS		CV-AFS	
L08	ICP-MS	0.2	ICP-MS	0.05	ICP-MS	0.05	CV-AAS	0.005
L09							(AMA 254)	1 μg/Kg
L10	ICP-OES	0.141	ICP-OES	0.01	ICP-OES	0.048	ICP-OES	0,075
L11	HG-AAS	0.03	FAAS	0.001	GF-AAS	0.03	CV-AAS	0.001
L12	ICP-MS	0.2	ICP-OES	0.1	ICP-OES	0.5	GAUV	0.01
L13	ICP-MS	0.014	ICP-MS	0.001	ICP-MS	0.005	GAUV	0.001
L14	ICP-OES		ICP-OES		ICP-OES		ICP-OES	
L15	ICP-MS	0.0023	ICP-MS	0.0023	ICP-MS	0.0029	CV-AAS	0.0017
L16	ICP-AES	0.003	ICP-AES	0.0002	ICP-AES	0.001	GAUV	0.002
L17			ETAAS		ETAAS		GAUV	
L18	GF-AAS	0.6	GF-AAS	0.06	GF-AAS	0.4	CV-AAS	0.05
L19	HG-AAS	0.01	GF-AAS	0.01	GF-AAS	0.05	AMA 254	0.001
L20	FAAS	0.005	FAAS	0.1	FAAS	0.5	CV-AAS	0.005
L21	HG-AAS		GF-AAS		GF-AAS		GAUV	
L24	FAAS-MHS		FAAS		FAAS		AMA254	
L25	GF-AAS	0.4	GF-AAS	0.008	GF-AAS	0.06	CV-AAS	0.024
L26	ICP-QMS	0.0001	GF-AAS	0.002	GF-AAS	0.01	GAUV	0.000005
L27			ICP	0.03	ICP	0.03		
L28	ICP-AES	0.1	ICP-AES	0.05	ICP-AES	0.1	ICP-AES	0.02
L29			FAAS		FAAS		CV-AAS	
L30	HG-AAS	0.005	ICP-OES	0.0013	ICP-OES	0.003	FAAS-MHS	0.002
L31	AAS	0.005	AAS	0.002	AAS	0.003	CV AAS	0.001
L33	NAA	0.17	ICP-MS	0.005	ICP-MS	0.015	CV-AAS	0.0002
L34	ICP-MS	0.05	ICP-MS	0.01	ICP-MS	0.01	ICP-MS	0.05
L35	ICP-MS	0.007	ICP-MS	0.001	ICP-MS	0.002	ICP-MS	0.03
L36	ICP-AES	0.05	ICP-AES	0.05	ICP-AES	0.05	ICP-AES	0.05
L37			GF-AAS	0.8	GF-AAS	0.7		
L38	GF-AAS	0.074	GF-AAS	0.129	GF-AAS	1.414		
L39	ICP-MS	0.0004	ICP-MS	0,0002	ICP-MS	0.0002	ICP-MS	0.0005
L40		0.05		0.05		0.05		0.05
L41	HG-AAS	0.01	FAAS	0.014	FAAS	0.1	CV-AAS	0.001
L42	ICP-OES	0.05	ICP-OES	0.01	ICP-OES	0.05	GAUV	0.001
L43	ICP-MS	0.001	ICP-MS	0.001	ICP-MS	0.001	ICP-MS	0.001
L44	ICP-OES	0.56	ICP-OES	0.33	ICP-OES	0.39	CV-AAS	0.05
L45	ICP-QMS	0.1	ICP-QMS	0.05	ICP-QMS	0.05	CV-AAS	0.05
L46	HG-AAS		GF-AAS		GF-AAS		CV-AAS	
L47			FAAS	0.01	FAAS	0.1		

European Commission

EUR 26213 EN- Joint Research Centre - Institute for Reference Materials and Measurements

Title: IMEP-38: Determination of total As, Cd, Pb, and Hg in compound feed - Interlaboratory Comparison Report

Author(s): Ioannis Fiamegkos, Fernando Cordeiro, Piotr Robouch, Håkan Emteborg, Hanne Leys, Aneta Cizek-Stroh, Beatriz de la Calle

2013 – 48 pp. – 21.0 x 29.7 cm

EUR - Scientific and Technical Research series -ISSN 1831-9424 (online)

ISBN 978-92-79-33673-7 (pdf)

doi:10.2787/82731

Abstract

The Institute for Reference Materials and Measurements (IRMM) of the Joint Research Centre, a Directorate General of the European Commission, operates the International Measurement Evaluation Programme (IMEP). IMEP organizes interlaboratory comparisons (ILCs) in support to EU policies. This report presents the results of the proficiency test (PT) which focused on the determination of total As, Cd, Pb and Hg in compound feed according to Directive 2002/32/EC of the European Parliament and of the Council on undesirable substances in animal feed.

The IMEP-38 exercise was organized aiming to assess the performance of food and feed control laboratories and official control laboratories. The test material used in this exercise was commercially available compound feed for cats which after the appropriate processing was spiked, bottled, labelled, numbered accordingly and dispatched to the participants on the 27th of June 2013. Forty-seven laboratories from 24 countries registered to the exercise of which 44 reported results and answered the respective questionnaire.

The percentage of satisfactory z-scores ranged from 58 % (total arsenic) to 74 % (total cadmium) and the ζ -scores obtained were lower by 10 to 21%.

As the Commission's in-house science service, the Joint Research Centre's mission is to provide EU policies with independent, evidence-based scientific and technical support throughout the whole policy cycle.

Working in close cooperation with policy Directorates-General, the JRC addresses key societal challenges while stimulating innovation through developing new standards, methods and tools, and sharing and transferring its know-how to the Member States and international community.

Key policy areas include: environment and climate change; energy and transport; agriculture and food security; health and consumer protection; information society and digital agenda; safety and security including nuclear; all supported through a cross-cutting and multi-disciplinary approach.



