The game...





In the classroom and at home...



European Commission Joint Research Centre Institute for the Protection and Security of the Citizen

Contact information

Address: Joint Research Centre, Via Enrico Fermi 2749, TP 720, 21027 Ispra (VA), Italy E-mail: ipsc@jrc.ec.europa.eu Tel.: +39 0332 78 9140

Legal Notice

The scientific output expressed does not imply a policy position of the European Commission. Neither the European Commission nor any person acting on behalf of the Commission is responsible for the use which might be made of this publication.

JRC93928

EUR 27011 EN

ISBN 978-92-79-44680-1 (PDF) ISBN 978-92-79-44681-8 (print)

ISSN 1831-9424 (online) ISSN 1018-5593 (print)

doi:10.2788/683205

Luxembourg: Publications Office of the European Union, 2015

© European Union, 2015

Reproduction is authorised provided the source is acknowledged.

Printed in Italy



		_

HAPPY ONLIFE - RULES OF THE GAME

This is a funny and intriguing game for children and youngsters aged 8 years or more. It is also recommended for adults. The game promotes the golden rules for a safe and proper use of the Internet.

Age: 8 + years old. Players: from 2 to 6 players. Length: around 20 or 30 minutes.

Material of the game

- 1 dice
- 40 Challenge cards: 10 cards Let's Chat!, 10 cards Stop Online Bullying!, 10 cards Watch Out!, 10 cards Play Safely!
- 10 cards Anti-Virus!
- ▶ 1 board
- 6 coloured tokens

Aim of the game

The aim of the game is to be the first to arrive at the *Finish* square, answering correctly the various questions of the *Challenge* cards.

Players

There can be from 2 to 6 players aged 8 years or more. If available, an adult could act as moderator. Note that players can be individuals or teams each consisting of 2 or 3 players.

Svolgimento del gioco

- Lay down the *Challenge* cards in the appropriate placeholders on the board.
- Each player takes a coloured token and places it on the *Start* square on the board.
- Players play in turn.
- The youngest player starts the game by rolling the dice and moves his/her token along the squares given by the number on the dice. The player then gives the dice to the player on his/her left who will play proceeding in the same way.

If the player stops on

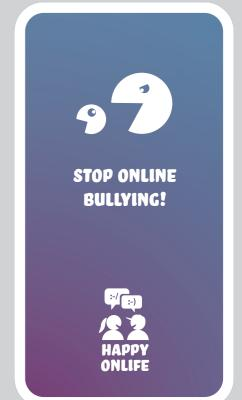
- One of the squares marked with the symbol of the *Challenge* cards: *Let's Chat!, Stop Online Bullying!, Watch Out!, Play Safely!*, the moderator or the player on his/her right reads out the *Challenge* question and the challenged player tries to answer. If the answer is wrong, the challenged player places his/her token on the *STOP* square next to the *Challenge* square to think over his reply. He/she will go on playing from this square at his/her next turn. Having answered the question, the card is placed underneath its deck.
- An Anti-Virus square. Congratulations! The player receives an Anti-Virus! card, which could be useful when stopping on a Virus square (square 11 and 26).
- A Virus square, where the player is attacked by a computer virus. He/she has to reconfigure everything and waits a turn, unless he/she has an Anti-Virus! card (e.g. acquired from square 4 or square 19).

Note

- When stopping on square 8, the waiting time could be longer, you have to proceed by following the arrows on the squares next to it.
- The square *Jump to 10* enables the player to move onto square 10.
- The Challenge cards marked with the symbol ☆ are special. By answering correctly to questions ☆, you will acquire an Anti-Virus! card.












Your friend is posting embarrassing pictures of your classmates online. What do you do? You ignore it, there are no pictures of you. You advise your friend to remove



S You copy the pictures and send them on to others.

4 You tell your classmates and leave it to them to sort out.

Sorrect answer: 2 - You advise your friend and share his with an adult. **9** What is NOT cyber-bullying?

- 1 To send smileys from time to time to the person you like.
- Every day, someone from your class laughing at a classmate and posting messages on the class favourite social-network.
- To share every now and then pictures of one of your classmate without his/her consent.

brrect answer: 1 - To send from time to time smil b the person you like.

97

When people bully others online

- 1 It is the responsibility of the person who is being bullied.
- 2 It is the responsibility of the bully.
- It is the responsibility of the bully, but also of the bully's supporters and the silent witnesses.

, orrect answer: 3 - It is the responsibility of the bully, ut also of the bully's supporters and the silent vitnesses.

97

What is bullying?

- Two boys or girls that have a fight.
- Being proud of taking every day your mate's snack. What a laugh!
- Whispering a wrong answer to your mate during a test.

rect answer: 2 - It is a planned and repetitive ression from a bully. **San you be prosecuted for bullying**?

- 1 No. Bullying is not considered as a criminal act.
- 2 Yes. Bullying is considered as a criminal act.
- Service Yes. You can be prosecuted for acting against the law (violence, defamation, identity theft,...).

rect answer: 3 - Yes. You can be pro: ng against the law in different ways. 🔂 🦻

You had a strong argument with a friend. You decided to take revenge and you wrote bad messages on his profile page online. Just after, you realised that you overreacted and it was a stupid thing to do. Can you cancel the messages?

- No. I can't cancel the messages. This is an irreversible process.
- Yes. I can, but it is possible that already someone saw, commented, or shared those messages.

Derrect answer: S - I can cancel the messages, b someone could have already seen, commented, shared those messages, in principle, the informet rever, forgets anything that you writs, there d ermain a trace.

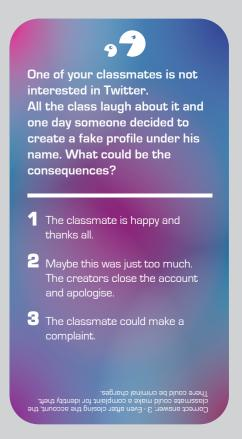
97


One of your 534 Facebook friends has made a comment on your wall that you don't like at all. What do you do?


- You write back on his/her wall with the same tone. "We reap what we sow!"
- 2 You do not react on the spot. You wait to cool down before writing a private message.
- 3 You ignore it.


Correct answer: 2 - You wait to cool down before the writing a private message.



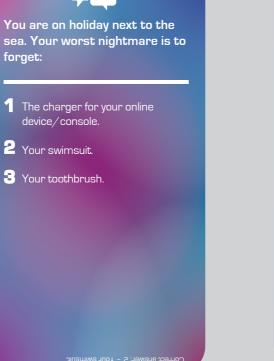












2 You wait till tomorrow.

Sou hide yourself in the bathroom and go online secretly.

t answer: 2 - You wait, make a note on paper so n check it tomorrow.

You've met someone at the school bus stop. You wish to make him/her a friend, what should you do?

- You look for him/her online and you ask to be friend.
- During the next few days, at the bus stop, chat with the person to find out who he/she is.
- **3** Ask to one of your Facebook friends to spy information about this person.

When you post a photo online... You do not control it anymore. 2 You can cancel it anytime. SYou can ask Google to cancel it. 4 You can forbid other users to download it.

rect answer: 1 – You do not control it anymore, i be copied, sent, posted, commented or tagged.

It's Sunday! All members of your family plan to have lunch together. What do you not need on the table?

- 1 Salt and pepper.
- **2** Smartphone.

E Lasagne.




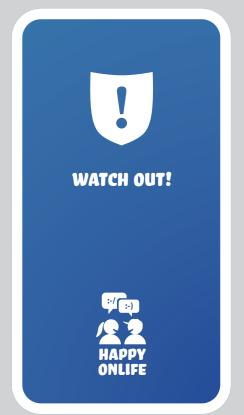
B Never communicate online.

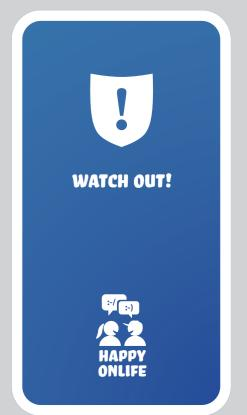




ct answer: 1 - Ignore the person and block the ct.







!

You're using the Internet to help you with your homework when a banner pops up saying you have won a great prize! What should you do?

- 1 Click on it straight away It's always good to win something.
- Ignore it you haven't won anything and it will probably take you to a site that will try to sell you something. Clicking on the banner may even infect your computer with a virus.
- Go and ask a trusted adult what to do.
- 4 Just click on the banner to see what it's all about.

!

Your mother has posted on your favourite Social Network a funny picture of you when you were 4 years old. She thought you were cute, but you feel embarrassed. What should you do?

You insult her back.

- 2 To have revenge, you publish a picture of her with a beauty mask and curlers on her head.
- S You ask her to delete the picture and you explain that she should have asked for your opinion beforehand.

orrect answer: 3 - Ask to delete the picture.

!

How private should you keep your mobile phone number?

1 Not much, it's just a number.

- Only share with people you know and trust.
- Don't tell it to anyone!

!

How can you keep your computer safe from viruses?

- Make sure it does not get cold.
- 2 Turn it off at night.
- Use anti-virus, anti-spyware, spam-filter software and update your system regularly.
- 4 Don't play online games with it.

orrect answer: 3 - Use anti-virus, anti-spyware and pam-filter software and update your system regularly.

!

Someone has tagged you, but you do not agree with the content of that tag. What could you do?

I can delete the tag.

- 2 I cannot delete the tag, so I don't care.
- I cannot delete the tag, so I must ask the person who tagged me to delete it on my behalf.

Correct answer: 3 - The system does not allow you to delete the tag. Think before "tagging"! You took a picture of one of your teachers. As he/she looks funny and ridiculous, you decide to share the picture with friends and publish it on the Internet. Are you allowed to do so?

- 1 Of course! I took the picture, so I can share and publish it.
- 2 I have to ask for permission of the teacher.

rect answer: 2 - The permission is needed, and ht be granted.

🕄 l cannot do it.

!

You wish to share video and pictures with family and friends. Which Internet tools could you use?

- 1 Youtube: everybody will have access!
- Facebook: I will receive a lot of "Like's"!
- I can share a private link to those persons, who may be interested.

rrect answer: 3 - I can share a private link tr "sons, who can be interested in. This will hel Nitly theft.

IJ

You wish to open a Facebook account. Do you know the minimum age required to do that?


1 There is no established age limit.

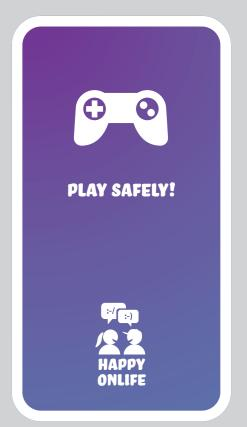
- 2 You need to "come of age" (18 or 21).
- Facebook requires everyone to be at least 13 years old before they can create an account.













)orrrect answer: 2 - To use a made-up name, a nickname".

0_0

You are playing an online multiplayer game. It is time for dinner. What do you do?

- You do not eat. You cannot abandon your clan right now!
- 2 You get 5 more minutes from your parents to close the game.
- 🕄 You pass the game to you brother. He will eat after you!
- 4 You pause the game. You will get back to it tomorrow.

er: 4 - It is important to be able to stop dime. Gaming can turn-out to be badly

 \odot

Correct answer: 2 - Photos can be altered using a

0_0

You are playing in an adult online multiplayer game. The players of your team invite you to join them for a drink at the local pub. What do you do?

- You go to the pub and do not tell anything to your parents.
- 2 You ask your 20 year old cousin to come with you.
- 3 You realise that this is not for you. You find a way to excuse yourself and you do not go.

s answer: 3 - Maying aduc games is hoc for you. To find a way to excuse yourself and you do not

0_0

You have received a new videogame for your birthday. You started to play but now you are stuck in the game. What is best to do?

1 Ask your best friend.

- 🔁 Ask help from your parents. You may find and watch together a tutorial to help.
- 3 You look for a solution online to continue the game.

rucy and place to help you more than your to help but your strain way the strain way the strain way the strain the strain way the strain way

If a new window pops up whilst you are browsing, what should you do?

0_0

- 1 Close pop-up windows by clicking on the red X at the top right corner. Never click inside these windows!
- 2 Ignore it and leave it open.
- Click inside it, you might have won something.

Correct answer: 1 - Clase pop-up windows by clicking on the red X at the top right corner.

\odot


For school you have to search for information on a famous explorer. You google the name and find plenty of information online. What do you do?

- 1 Loopy and paste the information I find from one of the pages I like.
- I check around, make my own summary and mention my sources.
- I use the info from the page at the top of the results list, that's the

n my sources. wer: 2 - I check around, make a sur

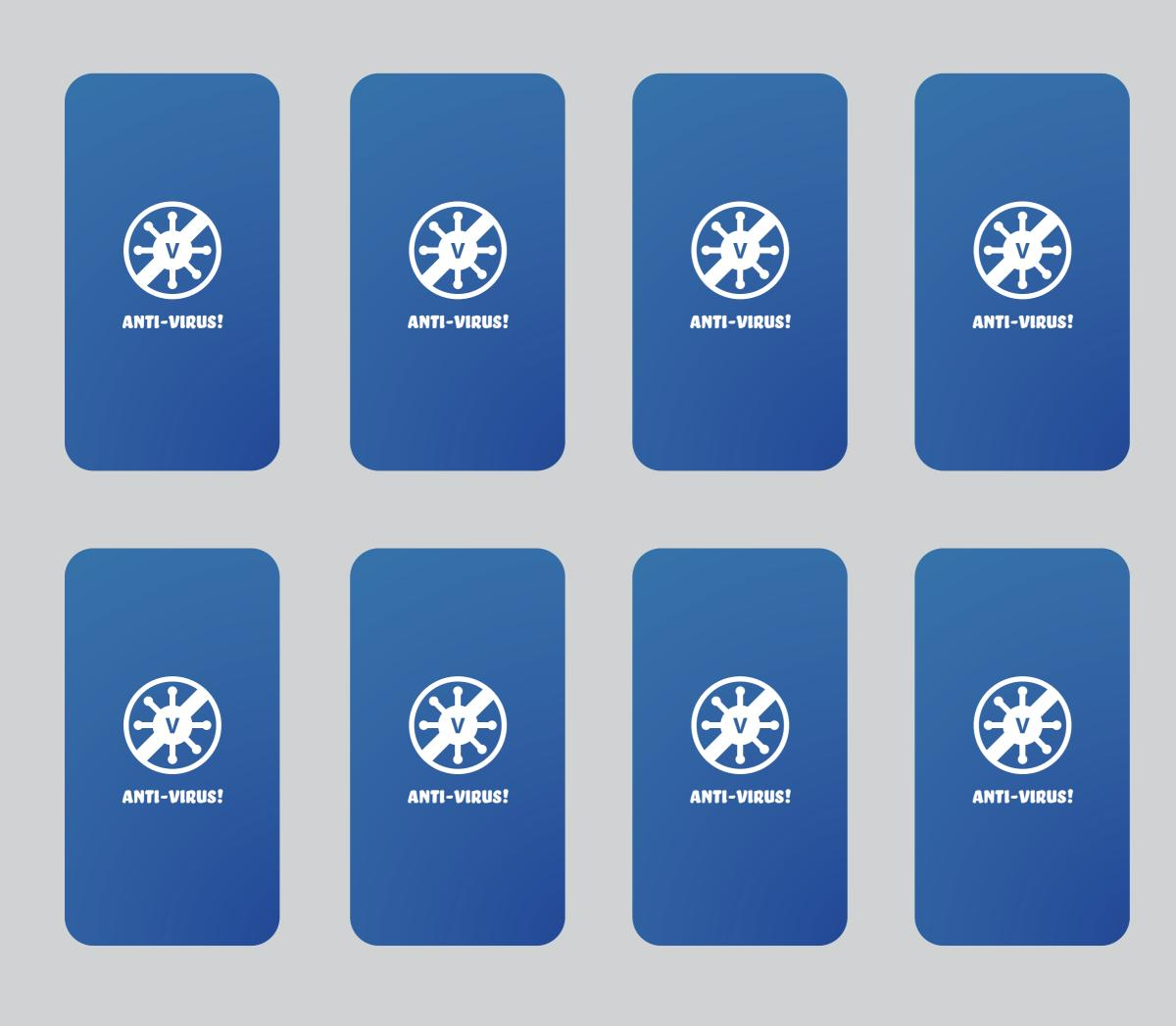
















EXTRA ACTIVITIES

These cards collect ideas for additional activities promoting a constructive vision of online behaviour.

ROLE PLAY



Empathize with one another to see with their eyes and share their feelings through role playing, to face the same experiences online.

TOOLBOX

A toolbox to be filled together: let's build it with the tools most suited to our community.

CYBER-BULLYING? NO THANKS!



Create a positive consciousness through multiple activities at school, involving the whole community. Create a logo in support of this statement.

STORYTELLING AND DIALOGUE



Through the experience of storytelling of real or fantasy events, promote dialogue in schools and in families.

ART ATTACK!



Through art, express and communicate problems and solutions for a secure life online.

VIDEO COMPETITION



A video competition: the viewpoint of the youngsters on online events and their suggestions for addressing them.

PHOTOGRAPHY COMPETITION



A photography competition on how to support fair relationships [collaborative projects, games, etc.]

THEATRE



Through theatrical fiction present possible situations and suggest positive developments for a safe onlife.

A SAFE PLACE



Create a "safe place" at school where youngsters could meet with peers and get advice and support. Therefore promote equal opportunities, and being sure to be well received.

SCHOOL BOOKLET



A manual to prevent and address online problems made "for and by" all the school community.

FESTIVAL



BEST RULES OF ONLIFE ETHICS







Shared rules of common ethical objectives agreed through the participation of all: children, teachers and parents. Game as a means of expression, prevention and solution, both individually and in groups, to achieve a balanced life between the physical and online dimensions.

STOP ONLINE BULLYING!

- If you feel uneasy with something happening online, ask for help! Talk to your parents or to an adult you trust! There is also the 1800 66 66 66 66 and childline.ie in Ireland. charity Childline at 0800 1111, childline.org.uk in the UK or
- N Keep calm, do not respond to provocation and track/save threatening messages to be able to possibly show to the judiciary in case of investigations.
- trusted adult. If you witness an incident of (cyber) bullying, act! Report it to a

•--WATCH OUT!

- Meeting with someone you only came to know via the web can be dangerous! First of all, talk to your parents and have them come with you!
- On the Internet what you see is often not completely true! Visit various sites to check information!
- Take care of your personal data! Do not disclose your name, address, phone number, school.

0 0 **PLAY SAFELY!**

- Enjoy yourself without harming others! Bring kindness and courtesy even online!
- N Ø Defend your privacy! Think up an unlinkable pseudonymous nickname for your games on the web!
- Respect yourself! Do not let the game decide for you. Set a playing time and respect it.

LET'S CHAT!

- Z Post mindfully! Think before posting, everything you post on Internet remains forever. Do not write anything you would not say to someone's face.
- D Mind your digital reputation! Pay attention to what is said, posted and shared on the web.
- Beware of scams! Pop-ups or ads are often tricks to get you to spend money with a single click! Close them with the cross icon immediately!

