

JRC TECHNICAL REPORT

Determination of MOAH in Infant Formula

JRC IF 2020-02 - The second interlaboratory comparison

Bratinova S., Robouch P. Beldi G., Senaldi C., Goncalves C., Karasek L., Valzacchi S., Conneely P., Hoekstra E., Emons H.



Joint Research Centre This publication is a Technical report by the Joint Research Centre (JRC), the European Commission's science and knowledge service. It aims to provide evidence-based scientific support to the European policymaking process. The scientific output expressed does not imply a policy position of the European Commission. Neither the European Commission nor any person acting on behalf of the Commission is responsible for the use that might be made of this publication. For information on the methodology and quality underlying the data used in this publication for which the source is neither Eurostat nor other Commission services, users should contact the referenced source. The designations employed and the presentation of material on the maps do not imply the expression of any opinion whatsoever on the part of the European Union concerning the legal status of any country, territory, city or area or of its authorities, or concerning the delimitation of its frontiers or boundaries.

Contact information Stefanka Bratinova European Commission Joint Research Centre (JRC) Retieseweg 111 2440 Geel, Belgium Email: JRC-EURL-FCM@ec.europa.eu Tel.: 0032 14 571800 EU Science Hub https://ec.europa.eu/jrc

JRC 125669 EN

Geel: European Commission, 2021

© European Union, 2021



The reuse policy of the European Commission is implemented by the Commission Decision 2011/833/EU of 12 December 2011 on the reuse of Commission documents (OJ L 330, 14.12.2011, p. 39). Except otherwise noted, the reuse of this document is authorised under the Creative Commons Attribution 4.0 International (CC BY 4.0) licence (<u>https://creativecommons.org/licenses/by/4.0/</u>). This means that reuse is allowed provided appropriate credit is given and any changes are indicated. For any use or reproduction of photos or other material that is not owned by the EU, permission must be sought directly from the copyright holders.

All content © European Union 2021

How to cite this report: Bratinova S., Robouch P., Beldi G., Senaldi C., Goncalves C., Karasek L., Valzacchi S., Conneely P., Hoekstra E., Emons H. *Determination of MOAH in Infant Formula, JRC IF 2020-02 - The 2nd interlaboratory comparison*, European Commission, Geel, 2021, JRC 125669 EN

Table of Contents

Executiv	/e summary	1
1	Introduction	2
2	Scope	2
3	Set-up of the exercise	2
4	Results and Discussions	4
4.1	Results	5
4.2	Questionnaire	9
4.2.1	Main experimental difficulties reported	9
4.2.2	An overview of the proposals for improvement	9
4.3	LOQ estimation	11
5	Conclusions	12
Annex 1	.: Homogeneity study (all values in mg kg ⁻¹)	14
Annex 2	2. Invitation letter	15
Annex 3	S: JRC SOP	16
Annex 4	l. Instructions to participants	27
Annex 5	: Confirmation of receipt form	29
Annex 6	5. EuSurvey – online questionnaire	30
Annex 7	7. Results as reported by the participants for the mass fraction of total MOAH in IF02A (in mg kg $^{-1}$)	37
Annex 8	3. Results as reported by the participants for the mass fraction of MOAH C10-C16 in IF02A (in mg kg $^{-1}$)	38
Annex 9	9. Results as reported by the participants for the mass fraction of MOAH C16-C25 in IF02A (in mg kg $^{-1}$)	39
Annex 1	.0. Results as reported by the participants for the mass fraction of MOAH C25-C35 in IF02A (in mg kg^{-1}).	40
Annex 1	1. Results as reported by the participants for the mass fraction of MOAH C35-C50 in IF02A (in mg kg^{-1}).	41
Annex 1	.2. Results as reported by the participants for mass fraction of total MOAH in IF02B $(in mg kg^{-1})$	42
Annex 1	.3. Results as reported by the participants-for the mass fraction of MOAH C10-C16 in IF02B (in mg kg $^{-1}$).	43
Annex 1	.4. Results as reported by the participants for the mass fraction of MOAH C16-C25 in IFO2B (in mg kg^{-1}).	44
Annex 1	.5. Results as reported by the participants for the mass fraction of MOAH C25-C35 IF02B (in mg kg $^{-1}$)	45
Annex 1	.6. Results as reported by the participants for the mass fraction of MOAH C35-C50 in IF02B (in mg kg^{-1}).	46

Executive summary

The second interlaboratory comparison (ILC, JRC IF 2020-02) was organised by the Joint Research Centre (JRC) of the European Commission as a follow up of the first exploratory ILC (JRC IF 2020/01) to improve the harmonised standard operating procedure (SOP) for the determination of mineral oil aromatic hydrocarbons (MOAH) in infant formula (IF).

Participants were requested to apply the specific SOP, drafted by the JRC based on the outcome of the first ILC, to determine the MOAH content (total and several MOAH fractions) in the two IF test items provided. Satisfactory method performance characteristics were obtained for the rapeseed oil based sample (IF02A). However, several modifications were identified for a final SOP. They should improve the method performance characteristics for the determination of MOAH in challenging IF formulations, such as the palm oil based matrices (e.g., as used here for IF02B).

This report is presenting the outcome of the ILC attended by 28 participants from 8 European countries.

1 Introduction

Following the Rapid Alert System for Food and Feed (RASFF) notification message 2019.3734 (dated 25/10/2019) [1] and the Foodwatch report [2] related to mineral oil aromatic hydrocarbons (MOAH) in infant formula and follow-on formula (IF), the Directorate General for Health and Food Safety (DG SANTE) of the European Commission requested the Joint Research Centre (JRC) to organise a Roundtable Workshop on the determination of MOAH in IF [3]. The meeting held in Brussels on December 5, 2019, was attended by various stakeholders (e.g. official control laboratories, industry and NGOs), DG SANTE and EFSA. The comparability and reliability of the analytical procedures applied by laboratories to monitor the MOAH content in IF were thoroughly discussed. A broad variety of experimental procedures was reviewed. Participants identified the need for a harmonised analytical method to be validated and further standardised. DG SANTE requested the JRC to coordinate the work.

In 2020 the JRC organised an exploratory interlaboratory comparison [4] (ILC) to evaluate the analytical procedures applied to determine the MOAH mass fraction in an infant formula sample. On this basis aA draft SOP has been proposed and the second ILC has been organised by the JRC with two challenging test items. This report is presenting the outcome of this ILC, named **JRC IF 2020-02**.

2 Scope

ILC JRC IF 2020-02 has been designed to familiarise the participants of the MOAH in IF project with the new standard operating procedure (SOP) drafted by the JRC and to explore its applicability to challenging test items containing potential interfering substances. This ILC should allow (i) the identification of modifications to be implemented in the SOP and (ii) the selection of competent laboratories for the final ring-trial validation study.

3 Set-up of the exercise

Since the beginning of the project, the JRC has collaborated with Special Nutrition Europe (SNE) to produce tailored test materials (i) based on simple and/or challenging formulations (prone to chromatographic interferences), (ii) containing different MOAH contents (iii) in amounts suitable for running a method validation ring trial.

After several virtual meetings the following strategy was adopted:

- I. In August 2020, the pilot plant identified by SNE produced three bulk IF materials of different compositions:
 - a) **Rapeseed oil based IF** blank material (not containing MOAH), with little chromatographic interferences for the MOAH determination (BL1).
 - b) **Palm oil based IF** blank material (not containing MOAH) a "worst case" resulting in complex chromatograms with interferences (BL2).

^[1] https://www.foodwatch.org/fileadmin/-DE/Themen/Mineraloel/Dokumente/Mineraloel RASFF_BVL 30-03-2020.pdf

^[2] https://www.foodwatch.org/en/news/2019/foodwatch-laboratory-tests-suspected-carcinogenic-mineral-oil-residues-in-baby-milk/

^[3] Report from the Roundtable meeting: <u>https://ec.europa.eu/jrc/en/eurl/food-contact-materials/technical-guidelines</u>

^[4] Bratinova S., Robouch P., Karasek L., Goncalves C., Beldi G., Senaldi C., Jakubowska N., Valzacchi S., Conneely P., Hoekstra E., Emons H. (2020) Determination of MOAH in Infant Formula, JRC IF 2020-01 - an exploratory interlaboratory comparison, European Commission, Geel, JRC 121915

- c) **BL1 spiked** with 50 mg kg⁻¹ SN500 mineral oil (BL1SP). The spiking was performed in the oil ingredient before mixing and spray drying of the IF, to ensure a homogeneous distribution of the mineral oil in the spiked material.
- II. By mid-September the JRC Reference Material Unit blended BL1 and BL2 with the BL1SP to produce two test items (IF02A and IF02B) with little or many chromatographic interferences over the so-called MOAH hump. The JRC homogenised the newly produced materials and filled 100 ml brown glass bottles each with 45 g of powder. All necessary measures were taken to prevent cross-contamination:
 - the bottles were baked before filling at 400 °C for at least 6 h;
 - the crimp caps used for closure contained Teflon lining; and
 - an aluminium (Al) foil was inserted between the caps and the bottle neck. In addition, the bottles were wrapped in Al foil to prevent any potential gas-phase contaminations during the shipment and storage.
- III. Homogeneity was assessed by the JRC in October 2020, after the preparation of the test items and before distribution to the participants. Ten bottles were randomly selected and analysed by on-line LC-GC/FID in 2 replicates each. Results were evaluated according to ISO 13528:2015 [5] and proved that the two test items were adequately homogeneous (Annex 1).

Confidentiality

The procedures used for the organisation of ILCs guarantee that the identity of the participants and the information provided by them are treated as confidential. The participants in this ILC received a unique laboratory code used throughout this report.

<u>Time frame</u>

The ILC JRC IF 2020-02 round was announced by e-mail on September 10, 2020 (Annex 2). The proposed SOP was sent to the interested participants on October 16, 2020 (Annex 3). All samples were dispatched on November 10, 2020 to the registered participants. At first, the deadline for the reporting of results was set to January 4, 2021. However, due to the ongoing pandemics, the deadline was extended until January 25, 2021.

Distribution

Each participant received:

- Two test items (IF02A and IF02B, one bottle each);
- The "Instruction to participants" (Annex 4); and
- The "Confirmation of receipt" form to be sent back to the PT coordinator after receipt of the test item (Annex 5).

Instructions to participants

^[5] ISO 13528:2015 Statistical methods for use in proficiency testing by interlaboratory comparison https://www.iso.org/obp/ui/#iso.std.iso:13528:ed-2:v2:en

Detailed instructions were provided to the participants by e-mail (Annex 4). They were requested to apply the experimental protocol described in the SOP. In addition, they were allowed to provide a second set of results obtained with an alternative method.

The following measurands were defined in line with the JRC Guideline [6]:

- "the mass fraction of **total MOAH** in IF", expressed in mg kg⁻¹
- "the mass fraction of the MOAH in IF corresponding to the retention time of n-alkanes from n-C10 to n-C16 (MOAH C10-C16)", expressed in mg kg⁻¹
- "the mass fraction of the MOAH in IF corresponding to the retention time of n-alkanes from n-C16 to n-C25 (MOAH C16-C25)", expressed in mg kg⁻¹
- "the mass fraction of the MOAH in IF corresponding to the retention time of n-alkanes from n-C25 to n-C35 (MOAH C25-C35)", expressed in mg kg⁻¹
- "the mass fraction of the MOAH in IF corresponding to the retention time of n-alkanes from n-C35 to n-C50 (MOAH C35-C50)", expressed in mg kg⁻¹

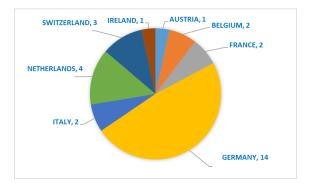
Participants were asked to check whether the test items were undamaged after transport and to report, if necessary, using the "Confirmation of receipt form" (Annex 5).

In addition, participants were requested to:

- Perform three independent measurements and report the three results in mg kg⁻¹ (R1, R2, R3);
- Report the final (mean) value as they would report to their customer (in mg kg⁻¹), together with the associated expanded measurement uncertainty (in mg kg⁻¹), specifying the coverage factor;
- Provide the experimental details using the online questionnaire [7] (Annex 6) and the deviations from the SOP (if any); and
- Provide the recorded chromatograms for the two samples (IF02A and IF02B).

4 Results and Discussions

A total of 31 laboratories registered to the ILC JRC IF 2020-02 round. However, only 28 participants from 8 European countries reported results.



 ^[6] JRC Guidance on sampling, analysis and data reporting for the monitoring of mineral oil hydrocarbons in food and food contact materials <u>https://publications.jrc.ec.europa.eu/repository/handle/JRC115694</u>
 [7] https://ec.europa.eu/eu/upoer/JPC_LF_2020_014

^{[7] &}lt;u>https://ec.europa.eu/eusurvey/runner/JRC_IF_2020_01A</u>

4.1 Results

The ILC JRC IF 2020-02 aimed to familiarise the participants of the MOAH in IF project with JRC's proposed SOP and to explore its limitations with more potential interferences in the IF test items than in the first round. It was not meant as a proficiency test; hence, the reported results were not scored.

Results, as submitted by the participants, are presented in Annexes 7-11 for IFO2A and in Annexes 12-16 for IFO2B. Participants reported quantitative results (numerical values) for total MOAH and the C25-C35 and the C35-C50 fractions. Truncated "Less than" values were mainly reported for the C10-C16 and the C16-C25 fractions.

Seven laboratories (01A, 03A, 06A, 15A, 17A, 18A and 20A) submitted results using an alternative method, while laboratory 02A applied major modifications to the SOP investigated.

The performance characteristics of the JRC SOP presented in the upper part of Table 1, are compared to those derived from the reported results obtained by all the methods, including the alternative ones. The relative standard deviations for reproducibility (RSD_R), obtained by using the JRC SOP for the rapeseed oil samples (IF02A), ranged from 20 % to 25 %. They are much smaller than those achieved in the frame of the previous ILC JRC IF 2020-01 [4] due to the further harmonisation of several steps in the SOP. As expected from an interference prone matrix (cf. palm oil samples IF02B), larger RSD_R are observed for the analysis of the second test item, ranging from 26 to 32 %. Similarly, higher RSD_R values are obtained when pooling the results obtained with all the methods used (JRC SOP and the alternative methods).

The reported results together with their associated expanded measurement uncertainties are presented graphically in Figures 1-3.

Table 1. Statistical parameters for the results obtained (i) by the JRC SOP and (ii) all the methods, including the alternative ones. The relative standard deviations for reproducibility predicted by the Horwitz equation (RSD_{Horwitz}) are compared to those derived from N results reported in the frame of this ILC (observed RSD_R).

Methods	Samples	MOAH fraction	N	Kernel density mode	Robust mean	RSD _{Horwitz}	observed RSD _R
JRC SOP (only)	IF02A	total	26	2.46	2.42	14.0 %	20.7 %
		C25-C35	27	0.81	0.83	16.5 %	25.2 %
		C35-C50	27	1.70	1.49	14.8 %	21.6 %
	IF02B	total	27	2.92	3.00	13.6 %	31.9 %
		C25-C35	27	1.08	1.22	15.8 %	40.9 %
		C35-C50	27	1.65	1.64	14.8 %	35.5 %
All methods	IF02A	total	33	2.45	2.33	14.0 %	26.5 %
		C25-C35	34	0.80	0.80	16.5 %	34.6 %
		C35-C50	34	1.43	1.44	15.2 %	29.3 %
	IF02B	total	34	2.98	2.94	13.6 %	33.9 %
		C25-C35	34	1.14	1.19	15.7 %	43.7 %
		C35-C50	34	1.61	1.62	14.9 %	35.3 %

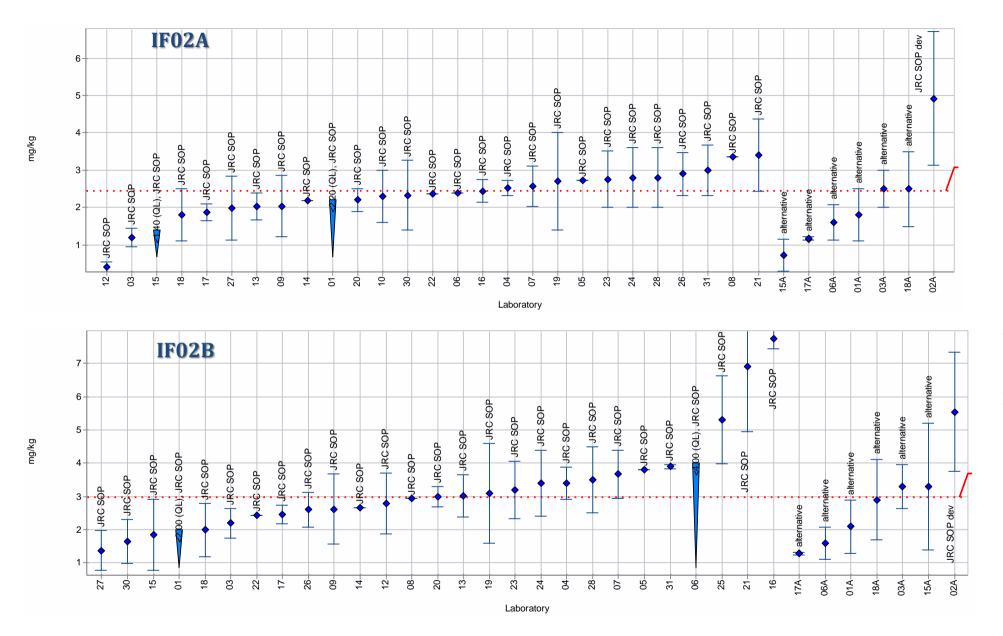


Figure 1: Content of total **MOAH (final)** in mg kg⁻¹ with the associated measurement uncertainties as reported by the participants, according to (i) the requested JRC SOP; (ii) an alternative method; and (iii) a modified JRC SOP

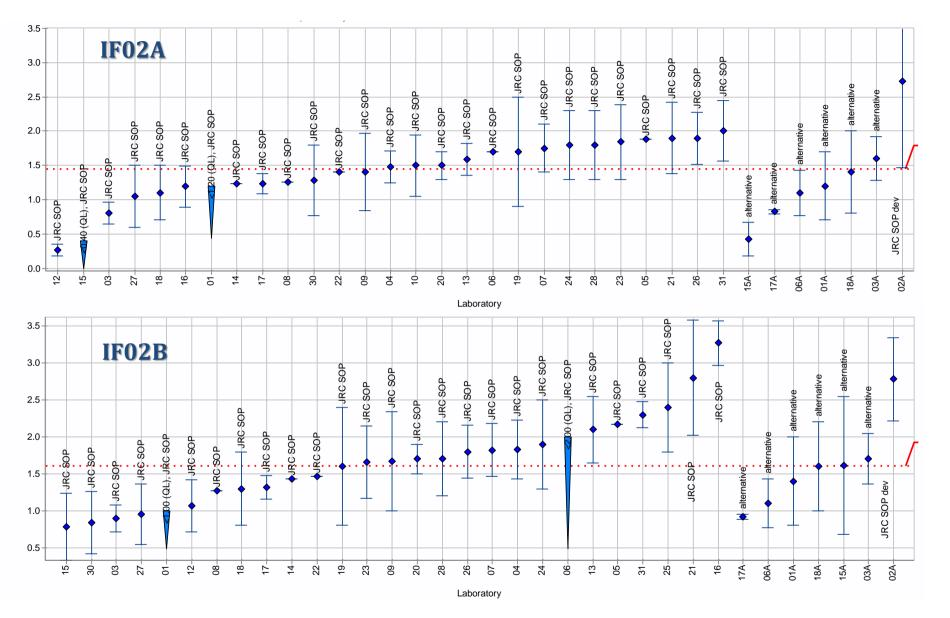


Figure 2: Content of MOAH C35-C50 (according to Guideline [6]) in mg kg⁻¹ with the associated measurement uncertainties as reported by the participants according to (i) the requested JRC SOP; (ii) an alternative method; and (iii) a modified JRC SOP

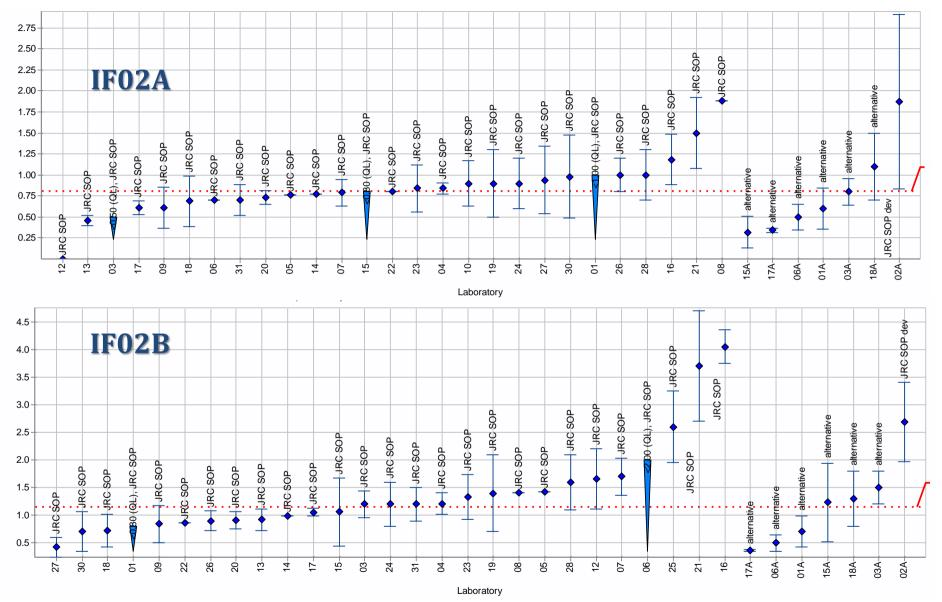


Figure 3: Content of **MOAH C25-C35** (according to Guideline [6]) in mg kg⁻¹ with the associated measurement uncertainties as reported by the participants according to (i) the requested JRC SOP; (ii) an alternative method; and (iii) a modified JRC SOP

4.2 Questionnaire

The online questionnaire (Annex 6) has been designed to gather information related to (i) the implemented deviations from the proposed SOP, (ii) the experimental difficulties encountered, and to collect (iii) proposals for further improvements of the experimental procedure.

4.2.1 Main experimental difficulties reported

While satisfactory performance characteristics have been obtained for the interference-free samples (IFO2A), many participants reported problems encountered during the sample preparation steps when applying the procedure.

It became clear that the procedure for saponification is not robust enough. The efficiency of the saponification should be improved in order to reduce the fat content in the extract before injection onto the silica clean-up column.

The following experimental challenges were reported by the laboratories:

- The reconstitution of 5 g IF powder in only 5 ml water.
- The concentration of the viscous extract obtained after incomplete saponification down to 1 ml and the successive separation in the HPLC column. The extract had to be diluted to a final volume larger than 1 ml.
- The formation of many riding peaks in the chromatogram after incomplete epoxidation.
- The precipitation of crystals after epoxidation.
- The loss of methyl naphthalene (MN) used as internal quantification standards. Therefore, quantification against tri-tert-butyl benzene (TBB) was required.

4.2.2 An overview of the proposals for improvement

Several modifications of the SOP were identified for a final SOP to be applied to all types of IF available on the market.

The following modifications are considered:

- **Reconstitution of 5 g IF in 10 ml of warm water** (instead of 5 ml) resulting in a homogeneous and clump-free solution to be further saponified.
- **Use of an excess of KOH for saponification** to reduce significantly the fat content in the extract. In addition, several participants mentioned the influence of vigorous shaking on the efficiency of saponification (*investigation ongoing*).
- Second saponification to complement the efficiency of the first one. This step could be avoided, if full saponification is reached by increasing the KOH amount.
- Second extraction to compensate for the low recovery of the internal standard (IS). This step does not seem to be relevant, since the majority of laboratories reported satisfactory recoveries of the IS after the first extraction. This was further confirmed by the ratios of the relevant verification standards measured by the participants and additional JRC experiments.
 - **Washing of the extract after saponification with ethanol/water** as mandatory to ensure a better phase separation and to remove the polar substances from the extract.

- **Column clean-up with silica gel before and after epoxidation**. In cases when 100 % efficiency of the saponification can be guaranteed (i.e. no remaining fat in the extract), the column clean-up could be skipped, which would open the possibility for automation of the analysis. However, a column clean-up before epoxidation was preferred by a number of participants as a prevention to take potential variability of saponification rates between different labs into account. A clean-up after epoxidation could optionally remain, as it could potentially increase the lifetime of the HPLC column and could eliminate interferences from meta-chloroperoxybenzoic acid (mCPBA) impurities.
 - Use of 12 g or 3 g silica gel for the column clean-up. A 12 g column is more efficient in removing the fat residues remaining after the saponification step. Some participants have reduced the sample intake from 5 g to 2-3 g for matching the efficiency of the 3 g silica gel column. However, this could conflict with the goal to detect lower levels of MOAH in IF. In view of the aim to improve saponification with a new SOP, work is ongoing to evaluate the feasibility of continuing with a 3 g silica column used as a precaution against any potential fat residues from the saponification.
 - Use more m-CPBA and increase the reaction time. Increasing the epoxidation time and temperature did not increase the removal of biogenic olefins. Therefore, the current conditions are deemed suitable.
 - Other epoxidation step (stronger epoxidation, second epoxidation or epoxidation in dichloromethane (DCM)). An alternative epoxidation is not recommended in view of avoiding an additional loss of MOAH.

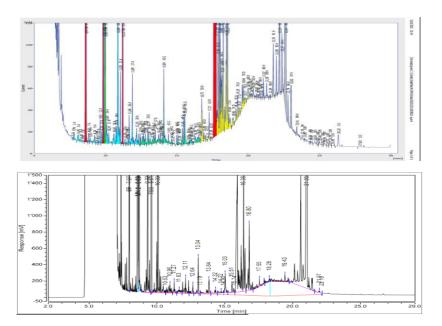


Figure 4 MOAH chromatograms from 2 participants with similar shape of the hump, but different approaches for signal integration

The **chromatographic signal integration is another critical step**, **which needs harmonisation**. Depending on the integration process applied on the very same chromatogram, significantly different

results could be obtained. This is even more critical in the case of complex chromatograms with unresolved signals (like for MOSH or MOAH), many riding peaks and/or superimposed humps (Figure 4).

While the JRC Guidance document [6] is recommending to integrate the entire chromatogram when determining the total MOAH content, more than half of the participants reported the total MOAH as a sum of the content of the different fractions quantified, applying a lower bound approach. Such an approach would provide underestimated results, when MOAH are detected but not quantified in some of the fractions.

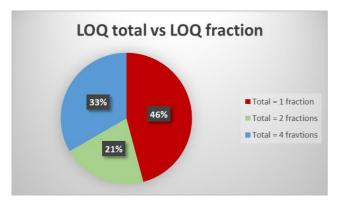
Not many participants have replied to the question on the percentage of the very challenging IF samples in their routine work. The received answers were spread from 5 to 80 % of all analysed IF samples. Most of the participants observed MOAH signals extending beyond the C50 fraction in a high percentage of their analysed samples (60-100 %).

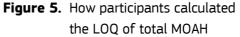
4.3 LOQ estimation

Despite the fact that all laboratories were requested to apply the same SOP, the reported limits of quantification (LOQ) broadly ranged from 0.05 to 0.8 mg kg⁻¹ MOAH per fraction. This may be attributed to (i) the chromatographic interferences that were differently integrated in some of the fractions, and to (ii) different instrumental setups requiring different instrumental parameters or different injection volumes into the HPLC or GC columns of the on-line systems.

The estimation of the LOQ for the mass fraction of total MOAH (LOQ_{tot}(MOAH)) does not appear to be harmonised yet. Figure 5 shows that almost half of the participants reported an **underestimated** LOQ_{tot}(MOAH) equal to the LOQs of the individual fractions (LOQ_i(MOAH). Another third of the laboratories reported an **overestimated** and conservative LOQ_{tot}(MOAH) equal to the sum of the LOQ_i(MOAH) of the four fractions. The remaining laboratories reported a more **realistic** LOQ_{tot}(MOAH) equal to the sum of two LOQ_i(MOAH), based on the fact that the MOAH contamination in the samples investigated covers only the "C25-C35" and "C35-C50" fractions.

Obviously, further harmonisation is needed for the evaluation and reporting of the LOQ for total MOAH. This important step is under discussion and the JRC will provide further guidance.





5 Conclusions

The second ILC was organised to identify relevant analytical aspects to be improved and implemented in the SOP used for determination of the MOAH in infant formula. Satisfactory performance was obtained for the analysis on the rapeseed-based sample having less interferences. Several modifications to the SOP have been identified – in particular related to the saponification step – to improve the quantification of the mass fraction of MOAH in IF, as also for palm oil based samples containing more interferences.

At first, the suggested modifications will be implemented, tested and validated in the JRC laboratories. Then a dedicated ring-trail validation study will be organised to determine the performance characteristics of the optimised SOP for the quantification of MOAH mass fraction levels in various IFs.

Acknowledgements

The European Reference Laboratories for Food Contact materials (EURL-FCM) would like to acknowledge Special Nutrition Europe (NESTLE pilot plant) for producing the different powder infant formulas and the Reference Material Unit of the JRC for processing the material and delivering high quality test items. Furthermore, the 28 laboratories listed hereafter are kindly acknowledged for their participation to this ILC round.

Organisation	Country
Graz University of Technology	Austria
Primoris	Belgium
Liege University	Belgium
ITERG	France
NQAC NESTLE France Laboratory	France
Bavarian Health and Food Safety Authority	Germany
bilacon GmbH	Germany
Bundesinstitut für Risikobewertung (BfR)	Germany
Chemisches und Veterinäruntersuchungsamt Münsterland-	
Emscher-Lippe (CVUA-MEL)	Germany
CVUA Stuttgart	Germany
Eurofins WEJ Contaminants GmbH	Germany
Fraunhofer IVV	Germany
GALAB Laboratories GmbH	Germany
GBA Gesellschaft für Bioanalytik mbH	Germany
Institut Kirchhoff Berlin GmbH	Germany
Landesbetrieb Hessisches Landeslabor	Germany
mas GmbH	Germany
SGS Institut Fresenius GmbH	Germany
Dublin Public Analyst's Laboratrory	Ireland
NEOTRON SPA	Italy
Unversity of Udine	Italy
NOFALAB	Netherland
Eurofins Lab Zeeuws-Vlaanderen (CNL027)	Netherlands
Wageningen Food Safety Research	Netherlands
Dr A Verwey	Netherlands
Nestlé Research	Switzerland
Official Food Control Authority of the Canton of Zurich	Switzerland
Swiss Quality Testing Services	Switzerland

Annex 1: Homogeneity study (all values in mg kg⁻¹)

Sample	IF02A		IF02B		
1	2.384	2.335	2.824	2.805	
2	2.115	2.236	2.746	2.630	
3	2.456	2.291	2.874	2.728	
4	2.211	2.325	2.904	2.959	
5	2.212	2.216	2.795	2.891	
6	2.140	2.258	2.958	2.878	
7	2.117	2.132	2.747	2.668	
8	2.250	2.270	2.938	2.853	
9	2.192	2.214	2.947	2.753	
10	2.162	2.177	2.833	2.758	
mean	2.235		2.8	325	
S _{bb}	0.0	81	0.0	82	
Sr	0.060		0.0)74	
U _{hom}	0.069		0.063		
σ _{pt} (20 %)	0.447		0.5	65	
0.3 σ_{pt}	0.1	.34	0.1	.69	
u_{hom} < 0.3 σ_{pt}	pas	sed	pas	sed	

Where:

 S_{bb}

is the between-bottle standard deviation, is the analytical standard deviation under repeatability conditions, is the standard deviation due to inhomogeneity, is the standard deviation for performance assessment. **S**_r

- Uhom
- $\sigma_{\it pt}$

Annex 2. Invitation letter

	tside your organization. e will be sent to about 33 recipients.
From +	JRC-EURL-FCM@ec.europa.eu
То	HOEKSTRA Eddo (JRC-ISPRA)
	EMONS Hendrik (JRC-GEEL): Evangelia Mavromichali (E.Mavromichali @specialisednutritioneurope.eu); EMTEBORG Hakan (JRC-GEEL)
Cc Subject	
Attached	The loguing for further barmonisation of the SQP MOAH in IF rev. 2 visc
	xlax File
	rt colleagu <u>e</u> s,
	like to inform you that the report of the first exploratory interlaboratory comparison on the determination of MOAH in infant formula is currently in the approval cycle. t should be publically available soon. In the meanwhile we are working on the second phase of the project.
Based on	the reported results and the experimental details provided in the on-line questionnaire, we identified relevant experimental steps to be further harmonised. A number of ntal conditions remain to be discussed/agreed.
	u therefore to fill in the attached excel table and returned it by reply to this email by September 28, 2020. Empty cells could be left in case you don't have opinion or e. Empty cell would mean silent agreement with any future proposal concerning that parameter. The result of this exercise will be a proposal for an harmonised SOP.
The next s	teps of the project are presented herafter.
Phase 2:	
	will be lunched as soon as possible to allow you to get familiar with the agreed SOP. Two test items will have to be analysed. ts will be asked to report their results <u>following strictly the prescribed SOP (1</u> s set of results).
An additio	nal set of results (2 nd set of results) will be accepted (resulting from some variations from the proposed SOP) on condition that the first set is provided.
Phase 3:	
	ative trial will be organised (first half of 2021) for the validation of the harmonised SOP based on different levels of MOAH in three different IF formulations (provided by trition Europe (SNE) and processed by the JRC Reference material Unit). We would like to thank SNE and the JRC RM Unit for their contribution.
In case yo	u would be interested to participate in the next phases of MOAH in IF project, do confirm your participation by return of mail (Sept. 28, 2020 at the latest).
Directorat	t Commission e General Joint Research Centre e F – Health, Consumers and Reference Materials
	EURL FCM HOEKSTRA Eddo (JRC-ISPRA); KARASEK Lubomir (JRC-GEEL); GONCALVES Carlos (JRC-GEEL); BELDI Giorgia (JRC-ISPRA); + 34 - 🛛 1 16/
SOP MOAI	in IF harmonised draft final.pdf
r colleague	,
	ast week please find attached the proposed draft SOP for determination of MOAH in IF. If somebody consider that you could not follow the ou will not participate in Phase II, please let us know before Wednesday. Otherwise we will consider you as participant in Phase II.
	foreseen for 26-27 October. Two test items will have to be analysed. Il be asked to report their results following strictly the prescribed SOP (1st set of results). A questionnaire will be drafted and link send by the tth.
is provided	
ueadiine v	ill be set to 15 December, however depending on the COVID situation in different countries we could consider some extension.
o o nico we	ekend and stay safe
e a nice we	

Kind reg Stefka

Stefanka BRATINOVA



Annex 3: JRC SOP

Standard Operation Procedure

Official method for control of the mineral oil aromatic hydrocarbons (MOAH) content in infant formula powder (IF)

2020

16

Table of contents

<u>1</u> <u>Aim</u>	18
<u>2</u> <u>Scope</u>	18
<u>3</u> <u>Materials and reagents</u>	
3.1 Chemicals and materials	19
3.2 Solutions and preparations	19
<u>4</u> <u>Apparatus and columns</u>	20
<u>4.1</u> <u>General</u>	20
4.2 On-line coupled LC-GC-FID system or GC/FID	20
<u>5</u> <u>Procedure</u>	21
5.1 Sample preparation	21
5.1.1 Reconstitution, saponification and extraction of the powder IF	21
5.1.2 Silica gel column purification	21
5.1.3 Epoxidation	21
5.1.4 Silica gel column purification (mandatory for the manual method)	22
5.1.5 Manual MOSH and MOAH separation (if necessary)	
5.2 Quantification of total MOAH and MOAH fractions	
<u>6</u> <u>Annex – Example for instrumental conditions</u>	
6.1 Semi on-line HPLC-GC/FID (JRC-Ispra)	
6.2 <u>GC/FID operational parameters for the manual method (JRC-Geel)</u>	26

Aim

This document specifies a method for the determination of mineral oil aromatic hydrocarbons (MOAH) in infant formula powder (IF).

The EURL-FCM was requested by DG SANTE to coordinate the harmonisation of a method for the determination of MOAH in IF with the aim of improving the comparability of the results reported by different laboratories. Therefore, an exploratory ring-trial had been arranged during February – June 2020, in which the participants were asked to analyse a commercial test item following the requirements of the JRC Guidance¹ and the decisions of the 05 December roundtable², to fill in a detailed questionnaire for describing every step of the applied procedure and to send corresponding chromatograms. The outcome has been summarised in a report³ distributed to the participants. It served as a basis for the procedure described in the following.

Scope

This Standard Operating Procedure specifies the official control method for the determination of total MOAH (from C10 to C50), including the quantification of four MOAH fractions in this carbon number range, in IF.

The description is based on the following analytical steps:

An aliquot of powder IF is reconstituted in hot water and saponified with KOH. MOAH are extracted with hexane. The extract is cleaned over a column filled with activated silica gel, eluted with 30 % DCM in hexane and re-concentrated. Interfering substances (e.g. olefins like squalene) are epoxidised with mCPBA and the reaction is stopped with a sodium thiosulfate solution. After removing the aqueous phase, the extract is washed out with a sodium carbonate solution. The upper organic phase is transferred to a vial and additionally re-concentrated, if needed, before its injection into the LC-GC on-line system.

Remark: The instrumental setup for MOSH/MOAH separation is not subject of this SOP version. It will be tackled in the next version established after the pre-trial. The labs should apply their own procedure following the requirements of the JRC Guidance¹.

For the manual MOSH/MOAH separation an additional clean-up through a silica gel column is necessary. After re-concentration of the eluate (30 % DCM in hexane), MOSH are separated from MOAH over a column filled with silica gel covered with silver nitrate. MOAH are eluted from the column with a hexane/DCM/toluene mixture, re-concentrated to 0.4 ml and transferred to a vial for injection into the GC/FID.

The total MOAH content and the MOAH fractions are expressed as mass fractions (mg/kg IF). The method is appropriate for the quantitative determination of MOAH for MOAH fractions above 0.5 mg/kg IF.

Materials and reagents

All reagents must be of analytical grade.

¹ S. Bratinova, E. Hoekstra (Editors) Guidance on sampling, analysis and data reporting for the monitoring of mineral oil hydrocarbons in food and food contact materials, Luxembourg: Publications Office of the European Union, 2019 ISBN 978-92-76-00172-0, doi:10.2760/208879, JRC115694

² <u>https://ec.europa.eu/jrc/sites/jrcsh/files/summary_roundtable_moah_in_if_20191205.pdf</u>

³ Bratinova S., Robouch P., Karasek L., Goncalves C., Beldi G., Senaldi C., Jakubowska N., Valzacchi S., Conneely P., Hoekstra E., Emons H. *Determination of MOAH in Infant Formula, JRC IF 2020-01 - an exploratory interlaboratory comparison*, European Commission, Geel, 2020, JRC 121915 EN

Chemicals and materials

MOSH/MOAH internal standard solution (IS): Toluene solution containing n-undecane (C11), cyclohexylcyclohexane (CyCy), 1-methylnaphthalene (1-MN), 2-methylnaphthalene (2-MN), n-pentylbenzene (5B) and 1,3,5-tri-tert-butylbenzene (TBB) at 300 μg/ml, cholestane (Cho) and perylene (Per) at 600 μg/ml and n-tridecane (C13) at 150 μg/ml, from Restek Corporation (Bellefonte, PA, USA) Alkane standard solution C10-C50 n-Hexane for gas chromatography > 99 % Dichloromethane for gas chromatography >99.8 % Ethanol, puriss. p.a., >99.9 % Toluene Potassium hydroxide pellets for analysis EMSURE[®], w > 85 % Water (Millipore) Sodium sulfate, \geq 99 % 3-chloroperbenzoic acid, \leq 77 % Sodium thiosulfate, \geq 99 % Sodium carbonate, ≥ 99.5 %

Silica gel 60, size range: 0.063-0.200 mm (70-230 mesh ASTM), activated at 400 °C for 48 h

60 ml or 40 ml centrifuge glass vials

250-ml round bottom flask

Glass columns with glass frits, different sizes

Note 1: Materials and chemicals listed above and used for this analysis must be checked for the presence of mineral oils by preparing a reagent blank. Glassware could be rinsed before the analysis with acetone followed by hexane to avoid contaminations.

Solutions and preparations

Saponification Solution: Saturated potassium hydroxide (KOH) in ethanol/water 1:1

Dissolve approximately 27 g KOH pellets in 100 ml of an ethanol/water (1:1) solution. The solution should be freshly prepared each day.

Note 2: Warning - Mixing KOH with water leads to an exothermic reaction.

Epoxidation reagent solution: 0.2 g/ml 3 % 3-chloroperbenzoic acid in ethanol

2 g mCPBA is purified (if needed) three times with 10 ml hexane and dissolved in 10 ml EtOH .

<u>Note 3:</u> A clouding of the solution does not disturb the reaction. The solution could be used up to one week, if stored at +4 °C. However, it is recommended to prepare daily a fresh solution. Do not dry at elevated temperatures, otherwise the perbenzoic acid may become unstable and there is a **danger of explosion**!

Eluent solution 1: hexane/dichloromethane (7:3) - 30 % DCM in hexane

Add 70 ml of hexane into a 100-ml flask and fill to the mark with dichloromethane.

Eluent solution 2: hexane/dichloromethane/toluene (75:25:5, v:v:v) (only for the manual MOSH/MOAH separation)

Add 25 ml of dichloromethane and 5 ml of toluene into a 100-ml volumetric flask and fill to the mark with n-hexane.

Ethanol/water solution (1:1) - Mix equal volumes of ethanol and water in a flask.

Sodium thiosulfate solution in water – 100 g/l

Sodium carbonate solution in water – 100 g/l

Silver nitrate - silica gel mix: Silica gel 60 activated containing 0.3 % of silver nitrate (only for the manual MOSH/MOAH separation)

Weigh 29 g \pm 0.1 g of silica gel 60 activated into a 250-ml round bottom flask. Add 1.0 g \pm 0.1 g of silver nitrate on silica gel 10 % pre-purchased. Mix thoroughly the mixture by repeated shaking and inverting the round bottom flask for at least one minute to ensure a good homogenisation.

Note 4: This mixture has to be freshly prepared before filling SPE columns. Therefore, prepare only the needed quantity knowing that 3 g of this silica gel mixture is necessary to prepare one SPE column.

Apparatus

General

- Milli-Q Water purifier
- N₂ flow evaporator or Rotavap
- Analytical Balance

Centrifuge

Muffle furnace

On-line coupled LC-GC-FID system or GC/FID

GC performance

Since the MOH analysis includes hydrocarbons of up to n-C50, laboratories should use a temperature programme and a GC column that allow determining mineral oil of up to n-C50 without significant column bleeding. The response ratio for the signals of n-C50 to n-C20, measured in the alkane standard solution C10-C50, should be between 0.8 and 1.2. The same n-alkane standard solution is used to identify the retention times of the n-alkanes.

The instrumental parameter settings for the GC should target obtaining a well-shaped chromatogram with a hump that facilitates the integration. A faster ramp for the oven temperature is recommended.

Procedure

Sample preparation

Around 5.0 g of an IF powder sample is used for this analysis.

<u>Note 5:</u> The personnel performing sampling, extraction and analysis should take all necessary precautions to avoid contamination of the sample. For example, the use of cosmetics such as hand cream should be avoided. Each new batch of sample containers and reagents should be checked for mineral oil contamination.

Before analysis, the samples should be stored in the laboratory at room temperature.

Reconstitution, saponification and extraction of the powder IF

Weigh 5 g of IF powder in a centrifuge glass, add 20 μ l ISTD working solution and add 5 ml of water (pre-heated to approximately 35 °C), heat for 5 min to 60 °C and shake at 120 rpm in a water bath.

Note 6: Preliminary reconstitution of the IF powder in hot water helps to melt entirely the fatty acids.

Add 10 ml of KOH solution (0) and heat at 60 °C for 30 min under shaking (120 rpm) in a water bath.

<u>Note 7:</u> The solubility of KOH in ethanol is limited. The KOH solution should be prepared daily. Under routine conditions, it is faster to dissolve KOH in water and add ethanol separately, e.g 5 ml of 50 % KOH solution in water and 5 ml ethanol. Both approaches should result in a comparable outcome.

Cool the solution for about one minute and extract the solution with 15 ml of hexane while shaking vigorously for 2 min. Centrifuge, if needed for better phase separation.

<u>Note 8</u>: Simultaneous extraction and saponification should give comparable results for MOAH in most of the cases, however the amount and the composition of the lipids in the extracts may be different.

Note 9: Washing of the organic phase with ethanol/water is optional but not necessary.

Silica gel column purification and re-concentration

This step removes part of the remaining lipids after the saponification and ensure epoxidation in more controllable way.

Fill 3 g of activated silica gel into a glass column. Add 1 g Na_2SO_4 on the top. Rinse the column with 15 ml of the DCM solution (0). Add 14 ml of the extract (upper organic phase) after saponification to the column. Elute with adding 15 ml of the DCM solution (0) onto the column and collect the extract and the eluate (14+15 ml) into a 40 ml vial. Evaporate the extract to ca. 1 ml.

<u>Note 10:</u> Losses of internal standards during reconcentration of the silica gel eluate may be an issue: the rotavapor is most robust, potentially a keeper is needed (e.g. MOH free vegetable oil, any higher boiling plasticizer such as diethylhexyl terephthalate). Reconcentration by an evaporation system such as TurboVap (Biotage) or Syncore (Büchi) has to be carefully optimized, there could be easily a loss of 10-20 % of the volatile standards including cycy and MNs, resulting in correspondingly elevated MOSH/MOAH contents.

To evaporate less, depending on the dead volume of the column, less extract could be collected (e.g 7+15 ml) but it should be ensured that there is no break though of the extract (extract reaching the bottom of the column before the collection started)

Note 11: In the JRC, the procedure is tested with a column filled with 12 g activated silica gel and elution with 40 ml DCM solution (0). According to other experts and additional tests, 3 g silica gel could be sufficient.

Epoxidation

Add 0.5 ml m-CPBA solution (0) to the extract (1 ml) from 0 and shake briefly. Carry-out the epoxidation for 15 min at 40 $^{\circ}$ C in a water bath while shaking (120 rpm). Stop the reaction by adding 2 ml of Na₂S₂O₃ solution

(0) and shake the sample intensively for approximately 15 s. Remove the aqueous phase (bottom) with a Pasteur pipette and discard it. Wash out the organic phase with 2 ml of Na₂CO₃ solution (0) while shaking intensively for 15 s. Transfer the organic phase into a vial add a spatula tip of sodium sulfate for drying of the organic phase and inject onto the on-line LC-GC system or proceed to 0.

Note 12. If needed, the 2 ml of Na_2CO_3 solution (0) could be added together with the thiosulfate.

Silica gel column purification

This step is mandatory for the manual method for robust MOSH/MOAH separation. It is optional for the online LC-GC, for the preservation of the HPLC column from the polar products of the epoxidation.

Fill 3 g of activated silica gel into a glass column. Add 1 g Na₂SO₄ on the top. Rinse the column with 15 ml of the DCM solution (0). Load the extract from 0 (upper organic phase) to the column. Elute with 15 ml of the DCM solution (0) and collect the extract and the eluate (14+15 ml) into a 40 ml vial. Evaporate the extract to ca. 0.4-1.0 ml (see Note 10). Inject 1/10 onto the online HPLC-GC/FID system or proceed to the manual MOSH/MOAH separation.

Manual MOSH and MOAH separation (if necessary)

Prepare a silver nitrate-silica column by filling the glass column with 3 g of the silver nitrate-silica mixture (0). Rinse the column with 10 ml hexane before sample loading. Load the hexane extract (0) on to the SPE column and allow this volume to pass through. Wash with 2 ml of hexane. Discard the eluate.

Elute with 5 ml of hexane. Collect the eluate into a 40 ml vial containing 300 μ l of isooctane. Add 1 ml of the hexane/dichloromethane/toluene (75:20:5, v:v:v) mix (0). Collect the eluate in the same vial. This fraction contains MOSH.

Replace the 40 ml vial by the new one. Add 10 ml of the hexane/dichloromethane/toluene (75:20:5, v:v:v) mix (0). Wait until complete elution. The eluate contains the MOAH fraction. Evaporate the MOAH eluate under a N_2 flow to 0.3 ml (see Note 10). Inject 50 µl into the GC-FID.

Quantification of total MOAH and the MOAH fractions

The parameter "total MOAH content" should be determined by integration of the whole signal interval in the chromatogram, starting at the retention time of the peak start of n-C10 and ending at the retention time of the peak end of n-C50, after the elimination of the identified sharp peaks above the hump and taking the baseline of the blank into account. Sharp peaks above the hump are assumed to come from non-MOAH interferences.

The total MOAH content is quantified according to the equation listed in Section 4.4 of the JRC Guidance¹.

$$w_{MOAH} = \frac{A_i \times m_{IS} \times 1000}{A_{IS} \times m}$$

Where:

A_i is the signal area attributed to MOAH (total or C-fraction) after the elimination of the identified sharp peaks above the hump and if possible, elimination of POH and/or POA signals;

- A_{IS} is the peak area of the internal standard (1-MN or an equivalent IS);
- m_{Is} is the mass of the internal standard added to the sample in [mg];
- m is the mass of the test portion, in [g].

The following MOAH sub-fractions should be analysed according to the JRC Guidance:

• the mass fraction of total MOAH in IF", expressed in mg/kg

- the mass fraction of the MOAH in IF corresponding to the retention time of n-alkanes from n-C35 to n-C50 (MOAH C35-C50)", expressed in mg/kg
- the mass fraction of the MOAH in IF corresponding to the retention time of n-alkanes from n-C25 to n-C35 (MOAH C25-C35)", expressed in mg/kg
- the mass fraction of the MOAH in IF corresponding to the retention time of n-alkanes from n-C16 to n-C25 (MOAH C16-C25)", expressed in mg/kg
- the mass fraction of the MOAH in IF corresponding to the retention time of n-alkanes from n-C10 to n-C16 (MOAH C10-C16)", expressed in mg/kg

23

Annex – Example for instrumental conditions

Semi on-line HPLC-GC/FID (JRC-Ispra)

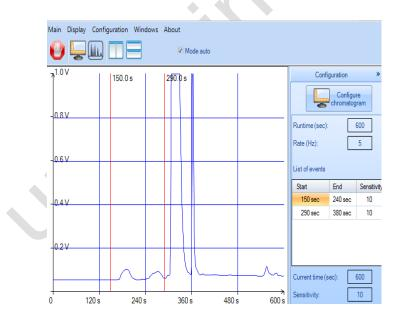
HPLC operating conditions

Mobile phase A:	Hexane
Mobile phase B:	Dichloromethane
Injection volume:	100 µl
Wavelenght:	220 nm
Elution programme:	end time 60 min

 Timetable 	2		-	
ime	△ Function	Parameter		
0	Change Solvent Composition	 Solvent composition A: 99.5 % B:0.5 %		
0.1	Change Solvent Composition	Solvent composition A: 99.5 % B:0.5 %		
0.9	Change Solvent Composition	Solvent composition A: 87.0 % B:13.0 %		
1	Change Solvent Composition	Solvent composition A: 0.0 % B:100.0 %		
7	Change Flow	Flow: 0.25 ml/min		
7.5	Change Flow	Flow: 0.6 ml/min		
18	Change Solvent Composition	Solvent composition A: 0.0 % B:100.0 %		
23	Change Solvent Composition	Solvent composition A: 99.5 % B:0.5 %		
29	Change Flow	Flow: 0.6 ml/min		
31	Change Flow	Flow: 0.25 ml/min		
60	Change Solvent Composition	Solvent composition A: 99.5 % B:0.5 %		

SRA interface

Windows to collect MOSH and MOAH fractions from the flow cell should be optimised using the MOSH internal standard solution (4.1.1) and the response ratio among analyte signals should be verified according to the actual concentration.



GC-FID operating conditions

Injection port:	On column
Temperature:	55 °C
Pressure:	22 psi
Septum purge flow:	15 ml/min
Volume collected from flow cell:	250 µl
Collection speed of MOSH fraction:	4.0 μl
Collection speed of MOAH fraction:	2.5 μl

<u>GC Column</u>

Flow:	12 ml/min
Pressure:	21.85 psi
Average velocity:	146.57 cm/s
Hold up time:	1.17056 min

Temperature programme:

verage velocity: 146.5		21.85 psi 146.57 cm/ 1.17056 mi ne:		e e	
	Rate [°C/min]	Te	mperatura [°C]	Time [min]	
			50	3.2	
	25		250	0	
	20		350	6	

Pressure programme:

Rate	Pressure	Hold time	Run time
[psi/min]	[psi]	[min]	[min]
	21.86	3	3
97.09	13.16	7	10.09
47.47	32.15	1	22.2

Flow programme:

Flow rate	Flow	Hold time	Run time
[ml/min*min]	[ml/min]	[min]	[min]
	12	3	3
67	6	7	10.09
10	10	1	22.2

Note: The operator should perform a check, if all the instrument parameters are properly set after switching on the instrument. All the operations are conducted following the HPLC-GC-FID manual.

GC/FID operational parameters for the manual method (JRC-Geel)

The GC instrumental parameters listed below were found suitable for obtaining well-shaped chromatograms with a sharper hump that facilitates the integration. Changes from these conditions may be used for the purpose of better chromatographic separation or sensitivity or increased sample throughput, but any changes have to be verified.

Injection port:	PTV (Gerstel CIS, MPS) with on-column adapter insert	
Injection volume:	50 μl	
Injector temperature programme (PTV):	Fast ramp mode, 55 °C (6 min) – 15 °C/s to 150 °C – 5 °C/s to 350 ° (10 min)	
<u>GC Column</u>		
Uncoated precolumn:	7 m x 0.53 mm ID, press-fit connector	
Separation column:	DB-1HT (15 m x 0.32 mm ID × 0.10 μm film thickness)	
Carrier gas:	helium (ramped pressure/flow mode)	
Pressure ramp programme:	150 kPa (3 min) – @100 kPa/min to 80 kPa - @ 1 kPa/min to 90 kPa (held till the end of run)	
Oven temperature programme:	50 °C (4.5 min) – 20 °C/min to 280 °C – 30 °C/min to 350 °C (10 min), total time 28.33 min	
Detector: FID		
Temperature:	350 °C	
H ₂ flow:	35 ml/min	
Air flow:	350 ml/min	
Make up flow (Nitrogen):	30 ml/min (make-up + carrier gas constant flow)	

Annex 4. Instructions to participants



EUROPEAN COMMISSION JOINT RESEARCH CENTRE



Directorate F - Health, Consumers & Reference Materials (Geel/Ispra) Food & Feed Compliance

> Geel, 21 October 2020 Ref. Ares (2020)xxxx - 21/10/2020

Attn.: «Title» «Firstname» «Surname» «Organisation» «Department» «Address2» «Zip» «Town» «Country»

Subject: Participation in JRC IF 2020/02 - "Determination of MOAH in IF"

Dear «Title» «Surname»,

Thank you for participating in the pre-trial JRC-IF-2020/02 – "Determination of MOAH in IF". This round is organised to familiarise and test the proposed analytical procedure for the analysis of MOAH in infant formula (IF).

The measurands are mass fractions (mg kg⁻¹) of total MOAH (C10-C50) and the corresponding fraction cuts, as defined in the "Guidance on sampling, analysis and data reporting for the monitoring of mineral oil hydrocarbons in food and food contact materials on mineral oil hydrocarbons" in the frame of Recommendation (EU) 2017/84.

Please integrate the hump only until RT corresponding to n-C50!

The parcels contain two 100 ml brown glass bottles filled with approximately 40 g powder IF, crimp capped and wrapped in Al foil each.

Upon arrival of this parcel, please check whether the bottles are undamaged after transport.

You are requested to send the "Confirmation of receipt" form within 3 days after receipt of the samples to <u>Stefanka-Petkova.BRATINOVA@ec.europa.eu</u>.

The procedure used for the analyses should follow exactly the enclosed draft SOP

Please report the following:

- the results from the three replicate measurements (in mg kg⁻¹)
- the **final value** you would report to customers (may be different from the mean of the 3 replicates);
- the associated expanded **uncertainty** of the final value (in mg kg⁻¹);
- the coverage factor; and
- the procedure used JRC SOP or in-house SOP.

The results should be reported in the same format (e.g. number of significant figures) as you normally report to customers.

European Commission, JRC-Geel, Belgium. Telephone: (32) 14571800. e-mail: jrc-eurl-fcm@ec.europa.eu URL: <u>https://ec.europa.eu/irc/en/eurl/food-contact-materials</u> The reporting website https://web.jrc.ec.europa.eu/ilcReportingWeb/ will be open on 30/10/20.

Then you will receive the link to the questionnaire (via EUSurvey platform) and the personal password key that you need for the reporting website.

For those participants that will report two sets of results, they will receive two password keys.

The system will guide you through the reporting procedure. Do not forget to submit and confirm when required. Please fill in the questionnaire as well. It will be much shorter then in Phase 1. You will be asked to **upload chromatograms** of the two test items in a scale that the **hump is clearly visible as well as the fraction cuts and integration lines**.

At present, the deadline for submission of results is set to December 14, 2020.

A report to participants will be circulated shortly after the end of the round to present the reported values from all participants with their lab codes. The laboratory code will be disclosed only to the respective participant together with the password key for reporting, to preserve the confidentiality of the data reported.

Your participation in this project is greatly appreciated.

Do not hesitate to contact me for further information.

With kind regards,

Cc:

/signed electronically in Ares/

Dr. Stefanka Bratinova JRC IF 2020/02 Coordinator

> H. Emons (Head of Unit, Food & Feed Compliance, F.5), E. Hoekstra (Operating Manager EURL-FCM) P. Robouch (Standardisation group team leader)

European Commission, JRC-Geel, Belgium. Telephone: (32) 14571800. e-mail: jrc-eurl-fcm@ec.europa.eu. URL: <u>https://ec.europa.eu/jrc/en/eurl/food-contact-materials</u>

Annex 5: Confirmation of receipt form

EUROPEAN COMMISSION JOINT RESEARCH CENTRE Directorate F – Health, Consumers and Reference Materials European Union Reference Laboratory for Food Contact Mater	European Union Reference Laboratory for Food Contact Materials
Attn.: «Title» «Firstname» «Surname» «Organisation» «Country»	
Subject: Participation in JRC IF 2020/01 – "Determination	on of MOAH in IF"
Please return this form within 3 days of reception, to confirm that the pa laboratory. If samples are damaged, please mention it below and contact u	
Date of package arrival:/2020	
Was the sample damaged?	
Remarks	
Signature	
Thank you for returning this form by email to: <u>Stefanka-Petkova.BRATINOVA@ec.europa.eu</u> CC: <u>jrc-eurl-fcm@ec.europa.eu</u>	
European Commission, JRC-Geel, Belgium. Telephone: (32) 14571800. e-mail: jrc-eurl-fcm@ec.europa.eu. URL: <u>https://ec.europa.eu/jrc/en/eurl/food-contact-materials</u>	

Annex 6. EuSurvey – online questionnaire to collect experimental details used by the participants to analyse MOAH in IF (<u>https://ec.europa.eu/eusurvey/runner/JRC_IF_2020_01A</u>)

ields marked with * are ma	indatory.			
Pages				
Start A. General	B. Sample preparation and instrumental parameters	C. Interpretation and Quantification	D. Quantification	E. LOQ
General				
General				
	al "Participation Key"			
General A.1 Specify your confidenti	al "Participation Key"			
A.1 Specify your confidenti	al "Participation Key"			
	al "Participation Key"			
A.1 Specify your confidenti	al "Participation Key"			
A.1 Specify your confidenti	al "Participation Key"			
A.1 Specify your confidenti A.2 Institution	al "Participation Key"			
A.1 Specify your confidenti	al "Participation Key"			
A.1 Specify your confidenti A.2 Institution A.3 Your e-mail address	al "Participation Key"			
A.1 Specify your confidenti A.2 Institution A.3 Your e-mail address	al "Participation Key"	ond one - following an alternative SOP		

Pages Start A. General B. Sample preparation and instrumental parameters C. Interpretation and Quantification D. Quantification E B Sample preparation and instrumental parameters Sample preparation B Sample preparation B	E. LOQ
Start A. General B. Sample preparation and instrumental parameters C. Interpretation and Quantification D. Quantification E	E. LOQ
	E. LOQ
R Sample preparation and instrumental parameters	
R Sample preparation and instrumental parameters	
R Sample preparation and instrumental parameters	
 * B.1 Did you follow the first step of the sample preparation as in § 5.1.1 of the procedure, proposed by the JRC? For those reporting two sets of results the question relates to the set of results produced by applying the proposed by the JRC SOP. Yes, using 10 ml of saturated KOH in ethanol Yes, using 5 ml 50% KOH Partly, as per Note 8 Additional washing of the organic phase No, others 	
* B.2 Please provide details for the deviations	
B.3 Do you suppose or have experience that reconstitution of 5 g IF in 5 ml water would be problematic for some of the IF formulations on the market?	
O Yes	
O no opinion	
B.4 Do you find reconstitution of 5 g IF in 10 ml water better option?	
O Yes	
O no opinion	
* B.5 Did you follow strictly the second step of the sample preparation procedure (§ 5.1.2)? For those reporting two sets of results the question relates to the set of results produced by applying the proposed by the JRC SOP.	
O Yes	
* B.6 Please provide details for the deviations	
* B.7 Did you use keeper during the pre-concentration?	
O No	
* B.8 Please describe the equipment used for pre-concentration of the extract	

 * B.9 Did you follow the third step of the sample preparation procedure (§ 5.1.3)? For those reporting two sets of results the question relates to the set of results produced by applying the proposed by the JRC SOP. Yes, washing out the organic phase with carbonate solution; Yes, by adding the carbonate to the stop reagent (thiosulphate) and washing with ethanol/water; Yes, by adding the carbonate to the stop reagent (thiosulphate) and proceeding without washing No, others
* B.10 Please provide details for the deviations from the abovementioned epoxidation.
B.11 What would you do to eliminate the interferences, remained after epoxidation, especially for sample 2B, without uncontrollably compromise the MOAH

* B.12 Did you apply silica gel column clean-up after the epoxidation (§ 5.1.4)? For those reporting two sets of results the question relates to the set of results produced by applying the proposed by the JRC SOP.
No No
O Yes
B.14 Any comments on the sample preparation procedure?
* B.15 Did you follow the procedure for manual MOSH/MOAH separation (§ 5.1.5)? For those reporting two sets of results the question relates to the set of results produced by applying the proposed by the JRC SOP.
 No, on-line LC-GC/FID used
O Yes
 B.16 Did your alternative procedure (for the second set of results) follow exactly the sample preparation steps used in the first pre-trial ? Yes, it is described in the answers from the questionnaire, submitted via EUSurvey during the first phase No, there are deviations
B.17 if there are deviations, please describe the sample preparation or upload a file below with the steps of the respective sample preparation procedure
B.18 Please upload your file, with the sample preparation descriptions in any EU language (mandatory if the used SOP for the second set of results deviate from the
one applied during the first pre-trail and not described above
Select file to upload
 B.19 Did you follow exactly the instrumental LC-GC conditions, described in the answers of the questionnaire from the first pre-trail phase? YES NO
B.20 If there are deviations, please describe the instrumental parameters (LC and GC) or attach a file with the described instrumental parameter procedure
B.21 Please upload your file, describing instrumental conditions in any language (mandatory if not described above)
Select file to upload
Previous Next

Г

Start A. General B. Sample preparation and instrumental parameters C. Interpretation and Quantification D. Quantification E. LOQ
C Interpretation and Quantification of the results, obtained by the JRC SOP
 C.1 Did you have problems with the baseline the peak tailing/broadening of the IS and/or markers? the loss of the IS (1-MN and 2-MN) the solvent peak the blank interferences on the IS interferences on the IS interferences on the hump of IF2A that would compromise reliable subtraction other problems no problems
 C.3 Have you set in your routine pre-defined acceptance criteria for some of the ratios between the area of the IS and verification standards? Yes No
* C.4 Please describe the oriteria
 C.6 Do you run C10-C50 mixture with every batch of samples to monitor the RT shift for proper fraction windows cuts? Yes No
* C.7 Please upload a chromatogram of IF02A and a blank in a scale that the height of the hump is more than 1/2 of the axe Y; the integration of the different fractions should be clearly distinguished Select file to upload
* C.8 Please upload a chromatogram of IF02B and a blank in a scale that the height of the hump is more than 1/2 of the axe Y; the integration of the different fractions should be clearly distinguished Select file to upload
 C.9 Did you quantify MOAH as required in the proposed SOP? Yes, against 1-MN; Yes, against 2 MN; Yes, against an average of both; No, we deviated from the SOP and quantified MOAH against TBB Other
* C.11 Were the riding interfering peaks well separated until baseline?

				data from the best replicate)
	blank	IF02A	IF02B	content in mg, added to the sample
1-MN				
THMIN				11
2-MN				
2-1013		11	11	11
5B				
	11	11	11	11
TBB or DEHB				
TOO OF DEND	1	1	11	11
perylene	1.	1.	1.	1

C.13 For the results, obtained following the JRC procedure, please report the area of the fractions and total MOAH (in eV). (You can choose the data from the best replicate)

	blank	IF02A	IF02B
*C10-C16			
* C16-C25			
* C25-C35			
* C35-C50		11	
* total MOAH			

* C.14 How did you integrate the last fraction >C35 ?

O integrated the hump until the RT of n-C50 alkane as required in the JRC Guidance and in the proposed SOP;

integrated the entire hump until reaching a baseline;

* C.15 How do you report the total MOAH content?

O based on the integration of the entire chromatogram, following the requirement of the EURL Guideline and the proposed SOP

 \bigcirc as the sum of different fractions applying the lower bound approach (if < LOQ then set to zero)

C.1	Any comments or difficulties you want to report?	
	Previous	Next
	Previous	INEXI

ages							
Start	A. General	B. Sample pr	eparation and instrumental par	ameters C. Interpret	ation and Quantification	D. Quantification	E. LOQ
Interp	retation a	and Quant	ification of the resu	ilts, obtained by	the <u>alternative</u>	SOP	
2.1 When y the bas the pas the los the sol interfer interfer other y no pro 2.3 Please xY; the inter Select fill 4.4 Please xY; the interfer baseling b	you analyzed ti sseline eak tailing/broa ss of the IS (1-1 livent peak ank arences on the arences on the arences on the problems oblems aupload a chroi le to upload a chroi	ne samples with dening of the IS (MN and 2-MN) IS hump of IF2A the hump of IF2B the matogram of IF0 different fraction matogram of IF0	the alternative SOP, did you ha and/or markers? at would compromise reliable si at would compromise reliable si at would compromise reliable si 2A and a blank, obtained by ap should be clearly distinguished 2B and a blank, obtained by ap	ve problems with ubtraction ubtraction plying the alternative SC plying the alternative SC	P in a scale that the height	t of the hump is more	
 Agains Agains Agains Agains Agains Other 	st 1-MN; st 2 MN; st an average o st TBB	of both;	ults set, complying with the alt separated until baseline?	ernative procedure			
 Agains Agains Agains Agains Agains Other 	st 1-MN; st 2 MN; st an average o st TBB	of both;		ernative procedure			
 Agains Agains Agains Agains Agains Other 	st 1-MN; st 2 MN; st an average o st TBB	of both;		ernative procedure			
 Agains Agains Agains Agains Agains Other 	st 1-MN; st 2 MN; st an average o st TBB	of both;		ernative procedure			
 Agains Agains Agains Agains Other 7.7 Were th 0.8 For the	st 1-MN; st 2 MN; st an average (st TBB he riding interfe he results, obtain	of both; ering peaks well : ned following the	separated until baseline?	report area of the peaks (in eV) and the initial conter	nt (in mg) of the follow	ring substance
Agains Agains Agains Agains Agains Agains Other	st 1-MN; st 2 MN; st an average (st TBB he riding interfe he results, obtain al/verification st	of both; ering peaks well : ned following the	separated until baseline? alternative procedure, please ed to the sample aliquot in the b plicate)	report area of the peaks (eginning			ing substance
Agains Agains Agains Agains Agains Other .7 Were th D.8 For the he internal You can ch	st 1-MN; st 2 MN; st an average of st TBB he riding interfe he results, obtain l/verification st shoose the data blank	of both; ering peaks well : ned following the andard mix, adde	separated until baseline? alternative procedure, please ed to the sample aliquot in the b plicate)	report area of the peaks (in eV) and the initial conter content in mg, added to the s		ring substance
Agains Agains Agains Agains Agains Other .7 Were th D.8 For the he internal	st 1-MN; st 2 MN; st an average of st TBB he riding interfe he results, obtain l/verification st shoose the data blank	of both; ering peaks well : ned following the andard mix, adde	separated until baseline? alternative procedure, please ed to the sample aliquot in the b plicate)	report area of the peaks (eginning			ing substance
Agains Agains Agains Agains Agains Other .7 Were th D.8 For the he internal You can ch	st 1-MN; st 2 MN; st an average (st TBB he riding interfe he results, obtain i/verification st schoose the data blank	ering peaks well : ned following the andard mix, adde from the best re	alternative procedure, please d to the sample aliquot in the b plicate)	report area of the peaks (eginning 02B		sample	ring substance
 Agains Agains Agains Agains Agains Other 7.7 Were th 0.8 For the internal (You can clear of the internal (You can clea	st 1-MN; st 2 MN; st an average (st TBB he riding interfe he results, obtain i/verification st schoose the data blank	ering peaks well : ned following the andard mix, adde from the best re	alternative procedure, please d to the sample aliquot in the b plicate)	report area of the peaks (eginning 02B		sample	ving substance
Agains Agains Agains Agains Agains Agains Other .7 Were th	st 1-MN; st 2 MN; st an average (st TBB he riding interfe he results, obtain i/verification st schoose the data blank	aring peaks well : ned following the andard mix, adde from the best re	alternative procedure, please to the sample aliquot in the b plicate) IF02A IF	report area of the peaks (eginning 028 // //		sample	ing substance
 Agains Agains Agains Agains Agains Other 	st 1-MN; st 2 MN; st an average (st TBB he riding interfe he results, obtain l/verification st hoose the data blank	ering peaks well : ned following the andard mix, adde from the best re	alternative procedure, please d to the sample aliquot in the b plicate)	report area of the peaks (eginning 02B		sample	ving substance
 Agains Agains Agains Agains Agains Other 7.7 Were th 0.8 For the internal result of	st 1-MN; st 2 MN; st an average (st TBB he riding interfe he results, obtain l/verification st hoose the data blank	aring peaks well : ned following the andard mix, adde from the best re	alternative procedure, please to the sample aliquot in the b plicate) IF02A IF	report area of the peaks (eginning 028 // //		sample	ring substance
 Agains Agains Agains Agains Agains Agains Other 1.7 Were th 1.7 Were th 1.7 Were the internal 1.7 Wore the internal 1.7 Wore the internal 1.7 Wore the internal 2.8 For the internal 1.7 Wore the internal 2.8 For the internal 3.	st 1-MN; st 2 MN; st an average (st TBB he riding interfe e results, obtain i/verification st ichoose the data blank interfe ane	ering peaks well : ned following the andard mix, adde from the best re // //	alternative procedure, please d to the sample aliquot in the b plicate) // // // // // // // // // // // // //	report area of the peaks (eginning 028 // // // //	content in mg, added to the s	sample // // // //	ving substance
 Agains Agains Agains Agains Agains Other 	st 1-MN; st 2 MN; st an average (st TBB he riding interfe e results, obtain alverification st bloose the data blank blank blank blank blank blank blank	ering peaks well : ned following the andard mix, adde from the best re // //	alternative procedure, please d to the sample aliquot in the b plicate) IF02A IF // // // // // // // // // // // // //	report area of the peaks (eginning 02B // // // // // // // // // // // // //	content in mg, added to the s	sample // // // //	ing substance
Agains Agains Agains Agains Agains Agains Agains Agains Other Agains Other Agains	e results, obtain invertification st blank e report area of choose the data	aring peaks well : ned following the andard mix, adde from the best re	alternative procedure, please ed to the sample aliquot in the b plicate) IF02A IF0 A	report area of the peaks (eginning 028 // // // //	content in mg, added to the s	sample // // // //	ing substano
 Agains Agains Agains Agains Agains Agains Other 1.7 Were th 1.8 For the 1.8 For the 1.9 Please <td>st 1-MN; st 2 MN; st an average (st TBB he riding interfe e results, obtain alverification st whose the data blank ane e report area of blank c16</td> <td>aring peaks well : ned following the andard mix, adde from the best re</td> <td>alternative procedure, please d to the sample aliquot in the b plicate) IF02A IF // // // // // // // // // // // // //</td> <td>report area of the peaks (eginning 02B // // // // // // // // // // // // //</td> <td>content in mg, added to the s</td> <td>sample // // // //</td> <td>ring substance</td>	st 1-MN; st 2 MN; st an average (st TBB he riding interfe e results, obtain alverification st whose the data blank ane e report area of blank c16	aring peaks well : ned following the andard mix, adde from the best re	alternative procedure, please d to the sample aliquot in the b plicate) IF02A IF // // // // // // // // // // // // //	report area of the peaks (eginning 02B // // // // // // // // // // // // //	content in mg, added to the s	sample // // // //	ring substance
Agains Agains Agains Agains Agains Agains Agains Agains Other Agains Other Agains	st 1-MN; st 2 MN; st an average (st TBB he riding interfe e results, obtain alverification st whose the data blank ane e report area of blank c16	aring peaks well : ned following the andard mix, adde from the best re	alternative procedure, please d to the sample aliquot in the b plicate) IF02A IF // // // // // // // // // // // // //	report area of the peaks (eginning 02B // // // // // // // // // // // // //	content in mg, added to the s	sample // // // //	ring substance
 Agains Agains Agains Agains Agains Agains Other 1.7 Were th 1.8 For the 1.8 For the 1.9 Please <td>e results, obtain he riding interfe e results, obtain i/verification st blank blank e report area of choose the data blank c16 blank</td> <td>aring peaks well : ned following the andard mix, adde from the best re</td> <td>alternative procedure, please do the sample aliquot in the b plicate) IF02A IF A dotal MOAH (in eV) correspon plicate) IF02A A A</td> <td>report area of the peaks (eginning 02B // // // // // // // // // // // // //</td> <td>content in mg, added to the s</td> <td>sample // // // //</td> <td>ving substance</td>	e results, obtain he riding interfe e results, obtain i/verification st blank blank e report area of choose the data blank c16 blank	aring peaks well : ned following the andard mix, adde from the best re	alternative procedure, please do the sample aliquot in the b plicate) IF02A IF A dotal MOAH (in eV) correspon plicate) IF02A A A	report area of the peaks (eginning 02B // // // // // // // // // // // // //	content in mg, added to the s	sample // // // //	ving substance
Agains Agains Agains Agains Agains Agains Agains Other Total Agains Other Agains	st 1-MN; st 2 MN; st an average (st TBB he riding interfe e results, obtain i/verification st i/verification st i/veri	aring peaks well : ned following the andard mix, adde from the best re	alternative procedure, please do the sample aliquot in the b plicate) IF02A IF A dotal MOAH (in eV) correspon plicate) IF02A A A	report area of the peaks (eginning 02B // // // // // // // // // // // // //	content in mg, added to the s	sample // // // //	ing substance
 Agains Agains Agains Agains Agains Agains Other 1.7 Were th 1.8 For the 1.9 Please 1.0 Please 1.0 Please 1.1 Control 1.1 Control 1.2 Co	st 1-MN; st 2 MN; st an average (st TBB he riding interfe e results, obtain inverification st shoose the data blank in blank in blank c16 c225 c35 c50	aring peaks well : ned following the andard mix, adde from the best re	alternative procedure, please do the sample aliquot in the b plicate) IF02A IF A dotal MOAH (in eV) correspon plicate) IF02A A A	report area of the peaks (eginning 02B // // // // // // // // // // // // //	content in mg, added to the s	sample // // // //	ing substance

Pages				
Start A. General	B. Sample preparation and instrume	ental parameters	C. Interpretation and Quantification	D. Quantification E. LOQ
Limit of Quantifi	ication (LOQ) and othe	rs		
			the market with low and high analytical	challenge?
or those with experience in	analyses of many different IF formula	ations)		
			1	
	challenging IF samples that you have analyses of many different IF formula		routine practice? What is your approach	to those samples?
3 Do you always compare t	he profile of MOAH with MOSH chror	matogram before dec	ciding if a hump in MOAH chromatogran	1 belongs to MOAH?
Do you have criteria for ta	aking decision when one IF sample sh	hould be subjected to	confirmatory methods? Please describ	e
	mulations with interferences in the las analyses of many different IF formula		, after epoxidation?	
	analyses of many anerene in formate		//	
	amples that you analyse routinely, wh		ds beyond the RT of nC50?	
or those with experience in	analyses of many different IF formula	ations)		
L				
E 7. How would you actim		root fractions and the	e total MOAH for each of the IF test iter	ns, when applying the JPC presedu
		OQ IF2B		is, when appying the site procedu
* 1. MOAH ≥ n-C10 to ≤ n	n-C18 //			
★ 2. MOAH > n-C18 to ≤ r	1-C25 //		11	
★ 3. MOAH > n-C25 to ≤ r	n-C35		1	
★ 4. MOAH > n-C35 to ≤ r	n-C50		2	
* 5. Total MOAH				
	11			
E.8 Are the LOQs of the al	ternative procedure, used for the s	econd set of results,	much better for those two samples?	
O No				
 Similar 				
E.9 Any other comment fro	m your side			
			/	
		Thank you for yo	our contribution.	
	Rest assured that		Il be treated with due confidentiality	
		MOA	AH in	
		Infant F	ormula	
		Previous	Submit	

LabCode	Result	MU	Rep1	Rep2	Rep3	Method
01	<2.2		<2.5	<2	<2	JRC SOP
01A	1.8	0.7	1.7	1.8	1.8	alternative
02A	4.92	1.79	3.63	4.55	6.59	JRC SOP dev
03	1.2	0.24	1.1	1.2	1.3	JRC SOP
03A	2.5	0.5	2.6	2.4	2.4	alternative
04	2.52	0.21	2.40	2.56	2.60	JRC SOP
05	2.73		2.73	2.73		JRC SOP
06	1.6	30	1.6	1.7	1.6	JRC SOP
06A	2.4		3	2.9	2.4	alternative
07	2.58	0.54	2.69	2.47	2.57	JRC SOP
08	3.358		4.002	3.332	2.741	JRC SOP
09	2.04	0.816	2.04	2	2.07	JRC SOP
10	2.3		2.2	2.4	2.4	JRC SOP
12	0.412	0.136	0.445	0.379	0	JRC SOP
13	2.02	0.36	2.02	1.97	2.07	JRC SOP
14	2.19		2.17	2.4	2.27	JRC SOP
15	<1.4		<1.4	<1.4	<1.4	JRC SOP
15A	0.73	58	0.64	<0.6	0.94	alternative
16	2.44	0.3	2.49	2.43	2.46	JRC SOP
17	1.866	0.22	1.993	1.813	1.791	JRC SOP
17A	1.156	0.05	1.164	1.15	1.185	alternative
18	1.8	0.7	2	1.7	1.8	JRC SOP
18A	2.5	1	2.5	2.5	2.6	alternative
19	2.7	1.3	1.3	1.2	2.7	JRC SOP
20A	2.2	0.3	2.2	2.4	2.1	alternative
21	3.4	0.96	3.5	3.5	3.3	JRC SOP
22	2.37		2.4	2.3	2.4	JRC SOP
23	2.76	0.76	2.66	2.62	2.99	JRC SOP
24	2.8	0.8	2.8	2.9	2.7	JRC SOP
26	2.9	20	3	3.1	2.9	JRC SOP
27	1.99	43	1.99	2.11	1.29	JRC SOP
28	2.8	0.8	2.6	2.8	3.1	JRC SOP
30	2.33	40	2.3	2.38	2.3	JRC SOP
31	3	0.68	3.3	2.8	-	JRC SOP

Annex 7. Results as reported by the participants for the mass fraction of total MOAH in IF02A (in mg kg⁻¹)

LabCode	Result	MU	Rej	p1	Rej	p2	R	ep3	Method
01	<0.5		<0.5		<0.5		<0.5		JRC SOP
01A	<0.5		<0.5		<0.5		<0.5		alternative
02A	<0.143		<0.133	3	<0.100		<0.195		JRC SOP dev
03	<0.5		<0.5		<0.5		<0.5		JRC SOP
03A	<0.5		<0.5		<0.5		<0.5		alternative
04	0.04	0.01		0.05		0.04		0.05	JRC SOP
05	0			0		0			JRC SOP
06	<0.5		<0.5		<0.5		<0.5		JRC SOP
06A	<0.5		<0.5		<0.5		<0.5		alternative
07	<0.1		<0.1		<0.1		<0.1		JRC SOP
08	0.003			0.007		0.001		0	JRC SOP
09	0	0		0		0		0	JRC SOP
10	<0.2		<0.2		<0.2		<02		JRC SOP
12	0	0		0		0			JRC SOP
13									JRC SOP
14	<0.5		<0.5		<0.5		<0.5		JRC SOP
15	<1.0		<1.0		<1.0		<1.0		JRC SOP
15A	<0.5		<0.5		<0.5		<0.5		alternative
16	<0.15		<0.15		<0.15		<0.15		JRC SOP
17	<0.2		<0.2		<0.2		<0.2		JRC SOP
17A	<0.2		<0.2		<0.2		<0.2		alternative
18	<0.5		<0.5		<0.5		<0.5		JRC SOP
18A	<0.8		<0.8		<0.8		<0.8		alternative
19	<0.5		<0.5		<0.5		<0.5		JRC SOP
20A	<0.5		<0.5		<0.5		<0.5		alternative
21	<0.3			0.3		0.3		0.3	JRC SOP
22	<1		<1		<1		<1		JRC SOP
23	<0.5		<0.5		<0.5		<0.5		JRC SOP
24	0	0		0		0		0	JRC SOP
26	<0.05		<0.05		<0.05		<0.05		JRC SOP
27	0	43		0		0.01		0	JRC SOP
28	<0.5		<0.5		<0.5		<0.5		JRC SOP
30	<0.05		<0.05		<0.05		<0.05		JRC SOP
31	0	0		0		0	-		JRC SOP

Annex 8. Results as reported by the participants for the mass fraction of MOAH C10-C16 in IF02A (in mg kg⁻¹)

Annex 9. Results as reported by the participants for the mass fraction of MOAH C16-C25 in IFO2A (in mg kg⁻¹)

LabCode	Result	MU	Rep	1	Re	p2	Re	ep3	Method
01	<0.5		<0.5		<0.5		<0.5		JRC SOP
01A	<0.5		<0.5		<0.5		<0.5		alternative
02A	<0.069		<0.064		<0.049)	<0.094	ŀ	JRC SOP dev
03	<0.5		<0.5		<0.5		<0.5		JRC SOP
03A	<0.5		<0.5		<0.5		<0.5		alternative
04	0.16	0.09		0.21		0.12		0.15	JRC SOP
05	0.02			0.03		0.04			JRC SOP
06	<0.5		<0.5		<0.5		<0.5		JRC SOP
06A	<0.5		<0.5		<0.5		<0.5		alternative
07	<0.1		<0.1		<0.1		<0.1		JRC SOP
08	0.22			0.408		0.159		0.093	JRC SOP
09	<0.5		<0.5		<0.5		<0.5		JRC SOP
10	<0.2		<0.2		<0.2		<0.2		JRC SOP
12	0	0		0		0			JRC SOP
13									JRC SOP
14	<0.5			<0.5		<0.5		<0.5	JRC SOP
15	<0.9		<0.9		<0.9		<0.9		JRC SOP
15A	<0.4		<0.4		<0.4		<0.4		alternative
16	<0.15		<0.15		<0.15		<0.15		JRC SOP
17	<0.2		<0.2		<0.2		<0.2		JRC SOP
17A	<0.2		<0.2		<0.2		<0.2		alternative
18	<0.5		<0.5		<0.5		<0.5		JRC SOP
18A	<0.8		<0.8		<0.8		<0.8		alternative
19	<0.5		<0.5		<0.5		<0.5		JRC SOP
20A	<0.5		<0.5		<0.5		<0.5		alternative
21	<0.3		0.3		0.3		0.3		JRC SOP
22	<1		<1		<1		<1		JRC SOP
23	<0.5		<0.5		<0.5		<0.5		JRC SOP
24	0	0		0.1		0		0	JRC SOP
26	<0.1		<0.1		<0.1		<0.1		JRC SOP
27	0	43		0		0		0	JRC SOP
28	<0.5		<0.5		<0.5		<0.5		JRC SOP
30	0.07	50		0.05		0.07		0.1	JRC SOP
31	0.3	0.04		0.3		0.2	-		JRC SOP

LabCode	Result	MU	Rep1	Rep2	Rep3	Method
01	<1		<1	<1	<1	JRC SOP
01A	0.6	0.24	0.58	0.6	0.62	alternative
02A	1.87	1.04	1.43	1.72	2.44	JRC SOP dev
03	<0.5		<0.5	<0.5	<0.5	JRC SOP
03A	0.8	0.16	0.9	0.8	0.8	alternative
04	0.84	0.07	0.81	0.85	0.87	JRC SOP
05	0.76		0.74	0.78		JRC SOP
06	0.5	30	0.5	0.5	0.5	JRC SOP
06A	0.7		1	0.9	0.7	alternative
07	0.79	0.16	0.84	0.78	0.76	JRC SOP
08	1.884		2.104	1.963	1.585	JRC SOP
09	0.61	0.244	0.63	0.59	0.62	JRC SOP
10	0.9		0.9	0.7	1.0	JRC SOP
12	0	0	0	0	0	JRC SOP
13	0		0	0	0	JRC SOP
14	0.77		0.76	0.76	0.8	JRC SOP
15	<0.8		<0.8	<0.8	<0.8	JRC SOP
15A	0.32	58	<0.3	<0.3	0.37	alternative
16	1.18	0.3	1.17	1.17	1.19	JRC SOP
17	0.607	0.08	0.652	0.575	0.595	JRC SOP
17A	0.343	0.025	0.344	0.338	0.349	alternative
18	0.69	0.3	0.77	0.62	0.66	JRC SOP
18A	1.1	0.4	1.1	1	1.2	alternative
19	0.9	0.4	<0.5	<0.5	0.9	JRC SOP
20A	0.73	0.08	0.75	0.76	0.67	alternative
21	1.5	0.42	1.5	1.5	1.5	JRC SOP
22	0.8		0.8	0.8	0.8	JRC SOP
23	0.84	0.28	0.83	0.78	0.91	JRC SOP
24	0.9	0.3	0.9	1	0.9	JRC SOP
26	1	20	1.01	1.02	0.98	JRC SOP
27	0.94	43	0.94	1.05	0.52	JRC SOP
28	1	0.3	1	1	1	JRC SOP
30	0.98	50	0.92	0.99	1.02	JRC SOP
31	0.7	0.18	0.8	0.7	_	JRC SOP

Annex 10. Results as reported by the participants for the mass fraction of MOAH C25-C35 in IFO2A (in mg kg^{-1})

LabCode	Result	MU	Rep1	Rep2	Rep3	Method
01	<1.2		<1	<1	<1.5	JRC SOP
01A	1.2	0.5	1.1	1.2	1.2	alternative
02A	2.73	1.26	2.2	2.56	3.43	JRC SOP dev
03	0.8	0.16	0.7	0.8	0.8	JRC SOP
03A	1.6	0.32	1.7	1.6	1.6	alternative
04	1.48	0.24	1.34	1.56	1.53	JRC SOP
05	1.88		1.89	1.87		JRC SOP
06	1.1	30	1.1	1.2	1.1	JRC SOP
06A	1.7		1.9	1.8	1.7	alternative
07	1.75	0.35	1.81	1.66	1.78	JRC SOP
08	1.252		1.483	1.209	1.063	JRC SOP
09	1.41	0.564	1.4	1.39	1.43	JRC SOP
10	1.5		1.3	1.7	1.4	JRC SOP
12	0.262	0.087	0.288	0.237	0	JRC SOP
13	2.02	0.36	2.02	1.97	2.07	JRC SOP
14	1.23		1.21	1.11	1.38	JRC SOP
15	<0.4		<0.4	<0.4	0.42	JRC SOP
15A	0.42	58	0.34	0.34	0.57	alternative
16	1.19	0.3	1.19	1.18	1.19	JRC SOP
17	1.23	0.15	1.316	1.193	1.181	JRC SOP
17A	0.823	0.03	0.82	0.812	0.836	alternative
18	1.1	0.4	1.2	1.1	1.1	JRC SOP
18A	1.4	0.6	1.4	1.4	1.5	alternative
19	1.7	0.8	1.1	1	1.7	JRC SOP
20A	1.5	0.2	1.4	1.6	1.4	alternative
21	1.9	0.52	1.9	1.9	1.8	JRC SOP
22	1.4		1.4	1.4	1.4	JRC SOP
23	1.84	0.54	1.76	1.78	1.98	JRC SOP
24	1.8	0.5	1.8	1.9	1.8	JRC SOP
26	1.9	20	1.84	1.89	1.83	JRC SOP
27	1.05	43	1.05	1.04	0.77	JRC SOP
28	1.8	0.5	1.6	1.7	2	JRC SOP
30	1.28	40	1.33	1.32	1.18	JRC SOP
31	2	0.44	2.2	1.9	-	JRC SOP

LabCode	Result	MU	Rep1	Rep2	Rep3	Method
01	<2		<2	<2	<2	JRC SOP
01A	2.1	0.8	2.1	2.1	2.1	alternative
02A	5.54	1.79	4.79	5.79	6.03	JRC SOP dev
03	2.2	0.44	2.3	1.9	2.3	JRC SOP
03A	3.3	0.66	3.4	3.2	3.4	alternative
04	3.40	0.48	3.53	3.12	3.55	JRC SOP
05	3.8		4.14	3.46		JRC SOP
06	1.6	30	1.7	1.6	1.7	JRC SOP
06A	<4		4.8	4.2	3.5	alternative
07	3.67	0.73	3.71	3.38	3.91	JRC SOP
08	2.933		3.389	2.397	3.014	JRC SOP
09	2.62	1.05	2.57	2.61	2.69	JRC SOP
12	2.783	0.918	2.581	2.985	0	JRC SOP
13	3.02	0.64	3.53	2.18	3.35	JRC SOP
14	2.67		2.68	2.54	2.79	JRC SOP
15	1.84	58	<1.4	2.39	1.74	JRC SOP
15A	3.3	58	2.79	2.4	4.71	alternative
16	7.73	0.3	9.55	6.8	6.83	JRC SOP
17	2.458	0.28	2.299	2.511	2.563	JRC SOP
17A	1.284	0.04	1.315	1.252	1.285	alternative
18	2	0.8	2	1.9	2	JRC SOP
18A	2.9	1.2	2.6	2.9	3.1	alternative
19	3.1	1.5	3.1	6.2	1.7	JRC SOP
20A	3	0.3	3.1	2.9	3.1	alternative
21	6.9	1.94	6.8	6.7	7.1	JRC SOP
22	2.43		2.3	2.3	2.7	JRC SOP
23	3.19	0.86	3.45	3.01	3.11	JRC SOP
24	3.4	1	2.9	3.7	3.5	JRC SOP
25	5.3	25	4.5	5.7	5.5	JRC SOP
26	2.6	20	2.7	2.8	2.8	JRC SOP
27	1.38	43	1.38	1.08	1.26	JRC SOP
28	3.5	1	3.5	3.5	3.6	JRC SOP
30	1.64	40	1.71	1.63	1.57	JRC SOP
31	3.9	0.06	3.9	4	-	JRC SOP

Annex 12. Results as reported by the participants for mass fraction of total MOAH in IF02B (in mg kg^-1)

Annex 13. Results as reported by the participants-for the mass fraction of MOAH C10-C16 in IF02B (in mg kg^{-1})

LabCode	Resu	lt	MU	Re	p1	Re	ep2	Re	ep3	Method
01	<0.5			<0.5		<0.5		<0.5		JRC SOP
01A	<0.5			<0.5		<0.5		<0.5		alternative
02A	< 0.060)2		<0.056	68	<0.060	3	<0.063	3	JRC SOP dev
03	<0.5			<0.5		<0.5		<0.5		JRC SOP
03A	<0.5			<0.5		<0.5		<0.5		alternative
04	0.	05	0.00		0.05		0.05		0.05	JRC SOP
05		0			0		0			JRC SOP
06	<0.5			<0.5		<0.5		<0.5		JRC SOP
06A	<0.5			<0.5		<0.5		<0.5		alternative
07	<0.1			<0.1		<0.1		<0.1		JRC SOP
08	0.0	07			0.013		0.004		0.004	JRC SOP
09	<0.5				0	<0.5		<0.5		JRC SOP
12		0	0		0		0			JRC SOP
13										JRC SOP
14	<0.5			<0.5		<0.5		<0.5		JRC SOP
15	<1.0			<1.0		<1.0		<1.0		JRC SOP
15A	<0.5			<0.5		<0.5		<0.5		alternative
16	<0.15			<0.15		<0.15		<0.15		JRC SOP
17	<0.2			<0.2		<0.2		<0.2		JRC SOP
17A	<0.2			<0.2		<0.2		<0.2		alternative
18	<0.5			<0.5		<0.5		<0.5		JRC SOP
18A	<0.8			<0.8		<0.8		<0.8		alternative
19	<0.5			<0.5		<0.5		<0.5		JRC SOP
20A	<0.5			<0.5		<0.5		<0.5		alternative
21	<0.3				0.3		0.3		0.3	JRC SOP
22	<1			<1		<1		<1		JRC SOP
23	<0.5			<0.5		<0.5		<0.5		JRC SOP
24		0	0		0		0		0	JRC SOP
25	<1			<1		<1		<1		JRC SOP
26	<0.05			<0.05		<0.05		<0.05		JRC SOP
27		0	43		0		0		0	JRC SOP
28	<0.5			<0.5		<0.5		<0.5		JRC SOP
30	<0.05			<0.05		<0.05		<0.05		JRC SOP
31		0	0.02		0		0	-		JRC SOP

LabCode	Result	MU	R	ep1	Re	ep2	R	ep3	Method
01	<0.5		<0.5		<0.5		<0.5		JRC SOP
01A	<0.5		<0.5		<0.5		<0.5		alternative
02A	<0.0292		<0.027	'6	<0.029	93	<0.030	07	JRC SOP dev
03	<0.5		<0.5		<0.5		<0.5		JRC SOP
03A	<0.5		<0.5		<0.5		<0.5		alternative
04	0.32	0.18		0.26		0.27		0.42	JRC SOP
05	0.11			0.13		0.09			JRC SOP
06	<0.5		<0.5		<0.5		<0.5		JRC SOP
06A	<0.5		<0.5		<0.5		<0.5		alternative
07	0.13	0.03		0.17		0.1		0.12	JRC SOP
08	0.25			0.385		0.063		0.302	JRC SOP
09	<0.5		<0.5		<0.5		<0.5		JRC SOP
12	0	0		0		0			JRC SOP
13									JRC SOP
14	<0.5		<0.5		<0.5		<0.5		JRC SOP
15	<0.9		<0.9		<0.9		<0.9		JRC SOP
15A	0.46	58		0.46		0.41		0.51	alternative
16	0.4	0.3		0.52		0.35		0.34	JRC SOP
17	<0.2		<0.2		<0.2		<0.2		JRC SOP
17A	<0.2		<0.2		<0.2		<0.2		alternative
18	<0.5		<0.5		<0.5		<0.5		JRC SOP
18A	<0.8		<0.8		<0.8		<0.8		alternative
19	<0.5		<0.5		<0.5		<0.5		JRC SOP
20A	<0.5		<0.5		<0.5		<0.5		alternative
21	<0.5			0.5		0.5		0.5	JRC SOP
22	<1		<1		<1		<1		JRC SOP
23	<0.5		<0.5		<0.5		<0.5		JRC SOP
24	0.1	0		0.1		0.1		0.1	JRC SOP
25	<1		<1		<1		<1		JRC SOP
26	<0.1		<0.1		<0.1		<0.1		JRC SOP
27	0	43		0		0		0	JRC SOP
28	<0.5		<0.5		<0.5		<0.5		JRC SOP
30	0.09	50		0.1		0.08		0.09	JRC SOP
31	0.3	0.06		0.4		0.3	-		JRC SOP

Annex 14. Results as reported by the participants for the mass fraction of MOAH C16-C25 in IFO2B (in mg kg^{-1})

LabCode	Result	MU	Rep1	Rep2	Rep3	Method
01	<0.8		<0.5	<1	<1	JRC SOP
01A	0.71	0.28	0.7	0.72	0.7	alternative
02A	2.69	0.721	2.27	2.88	2.9	JRC SOP dev
03	1.2	0.24	1.4	1.1	1.1	JRC SOP
03A	1.5	0.3	1.5	1.4	1.6	alternative
04	1.21	0.20	1.17	1.13	1.32	JRC SOP
05	1.43		1.63	1.24		JRC SOP
06	0.5	30	0.5	0.5	0.5	JRC SOP
06A	<2		2.2	1.8	1.4	alternative
07	1.7	0.34	2	1.35	1.76	JRC SOP
08	1.405		1.542	1.242	1.432	JRC SOP
09	0.84	0.34	0.83	0.82	0.87	JRC SOP
12	1.662	0.548	1.598	1.726	0	JRC SOP
13	0.92	0.19	1.04	0.74	0.97	JRC SOP
14	0.99		1.04	0.9	1.03	JRC SOP
15	1.06	58	<0.8	1.55	0.84	JRC SOP
15A	1.23	58	1.22	0.75	1.71	alternative
16	4.05	0.3	5.16	3.46	3.53	JRC SOP
17	1.055	0.07	0.969	1.067	1.128	JRC SOP
17A	0.364	0.02	0.373	0.355	0.364	alternative
18	0.72	0.3	0.77	0.68	0.71	JRC SOP
18A	1.3	0.5	1.1	1.3	1.5	alternative
19	1.4	0.7	1.4	2.7	0.8	JRC SOP
20A	0.91	0.15	0.95	0.85	0.95	alternative
21	3.7	1	3.6	3.6	3.8	JRC SOP
22	0.87		0.8	0.8	1	JRC SOP
23	1.33	0.41	1.41	1.17	1.4	JRC SOP
24	1.2	0.4	1	1.5	1.4	JRC SOP
25	2.6	25	2.1	2.9	2.7	JRC SOP
26	0.9	20	0.88	0.93	0.87	JRC SOP
27	0.42	43	0.42	0.35	0.48	JRC SOP
28	1.6	0.5	1.8	1.5	1.5	JRC SOP
30	0.71	50	0.74	0.71	0.68	JRC SOP
31	1.2	0.3	1.1	1.4	-	JRC SOP

Annex 15. Results as reported by the participants for the mass fraction of MOAH C25-C35 IF02B (in mg kg^{-1})

Annex 16. Results as reported by the participants for the mass fraction of MOAH C35-C50 in IF02B (in mg kg^{-1})

LabCode	Result	MU	Rep1	Rep2	Rep3	Method
01	<1		<1	<1	<1	JRC SOP
01A	1.4	0.6	1.4	1.4	1.3	alternative
02A	2.78	0.565	2.47	2.87	3.01	JRC SOP dev
03	0.9	0.18	0.8	0.7	1	JRC SOP
03A	1.7	0.34	1.8	1.6	1.7	alternative
04	1.83	0.40	2.05	1.68	1.77	JRC SOP
05	2.17		2.26	2.08		JRC SOP
06	1.1	30	1.1	1.1	1.1	JRC SOP
06A	<2		2.3	2.1	1.9	alternative
07	1.82	0.36	1.53	1.92	2.02	JRC SOP
08	1.271		1.449	1.088	1.276	JRC SOP
09	1.67	0.67	1.71	1.64	1.67	JRC SOP
12	1.071	0.353	0.94	0.201	0	JRC SOP
13	2.1	0.45	2.49	1.44	2.38	JRC SOP
14	1.43		1.38	1.33	1.58	JRC SOP
15	0.78	58	0.61	0.84	0.9	JRC SOP
15A	1.61	58	1.11	1.25	2.49	alternative
16	3.27	0.3	3.86	2.98	2.97	JRC SOP
17	1.316	0.16	1.278	1.341	1.327	JRC SOP
17A	0.92	0.03	0.942	0.897	0.922	alternative
18	1.3	0.5	1.3	1.2	1.3	JRC SOP
18A	1.6	0.6	1.5	1.6	1.7	alternative
19	1.6	0.8	1.6	3.5	0.9	JRC SOP
20A	1.7	0.2	1.7	1.6	1.8	alternative
21	2.8	0.78	2.7	2.8	2.9	JRC SOP
22	1.47		1.4	1.4	1.6	JRC SOP
23	1.66	0.49	1.8	1.68	1.51	JRC SOP
24	1.9	0.6	1.8	2	1.9	JRC SOP
25	2.4	25	2.2	2.6	2.5	JRC SOP
26	1.8	20	1.75	1.76	1.74	JRC SOP
27	0.95	43	0.95	0.73	0.77	JRC SOP
28	1.7	0.5	1.7	1.7	1.8	JRC SOP
30	0.84	50	0.87	0.84	0.8	JRC SOP
31	2.3	0.18	2.4	2.3	-	JRC SOP

GETTING IN TOUCH WITH THE EU

In person

All over the European Union there are hundreds of Europe Direct information centres. You can find the address of the centre nearest you at: <u>https://europa.eu/european-union/contact_en</u>

On the phone or by email

Europe Direct is a service that answers your questions about the European Union. You can contact this service:

- by freephone: 00 800 6 7 8 9 10 11 (certain operators may charge for these calls),
- at the following standard number: +32 22999696, or
- by electronic mail via: <u>https://europa.eu/european-union/contact_en</u>

FINDING INFORMATION ABOUT THE EU

Online

Information about the European Union in all the official languages of the EU is available on the Europa website at: https://europa.eu/european-union/index_en

EU publications

You can download or order free and priced EU publications from EU Bookshop at: <u>https://publications.europa.eu/en/publications</u>. Multiple copies of free publications may be obtained by contacting Europe Direct or your local information centre (see <u>https://europa.eu/european-union/contact_en</u>).

The European Commission's science and knowledge service

Joint Research Centre

JRC Mission

As the science and knowledge service of the European Commission, the Joint Research Centre's mission is to support EU policies with independent evidence throughout the whole policy cycle.



EU Science Hub ec.europa.eu/jrc

@EU_ScienceHub

f EU Science Hub - Joint Research Centre

in EU Science, Research and Innovation

EU Science Hub